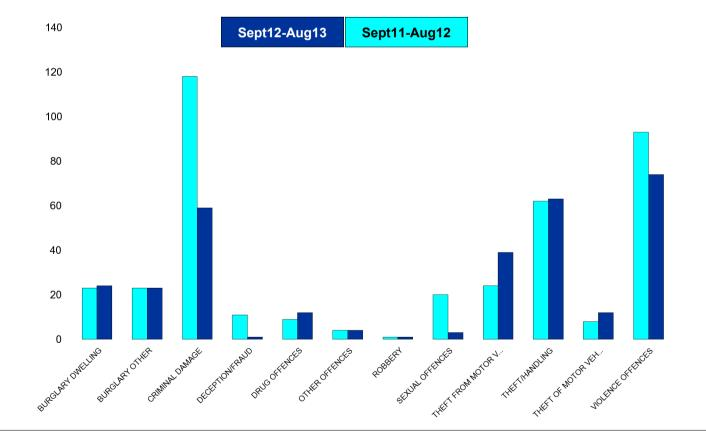
BOXI Report

A6 Towns Forum Report

K006 & K007 Desborough - Crime

HO Group	No of Crimes (Sept12- Aug13)	No of Crimes (Sept11- Aug12)	+/- Crime	% Change
BURGLARY DWELLING	24	23	1	4%
BURGLARY OTHER	23	23	0	0%
CRIMINAL DAMAGE	59	118	-59	-50%
DECEPTION/FRAUD	1	11	-10	-91%
DRUG OFFENCES	12	9	3	33%
OTHER OFFENCES	4	4	0	0%
ROBBERY	1	1	0	0%
SEXUAL OFFENCES	3	20	-17	-85%
THEFT FROM MOTOR VEHICLES	39	24	15	63%
THEFT/HANDLING	63	62	1	2%
THEFT OF MOTOR VEHICLES	12	8	4	50%
VIOLENCE OFFENCES	74	93	-19	-20%
Sum:	315	396	-81	-20%

No of Cleared Up Crimes	Detection Rate (Past 12 Months)
1	4%
0	0%
5	8%
2	200%
11	92%
3	75%
2	200%
1	33%
0	0%
10	16%
0	0%
28	38%
63	20%



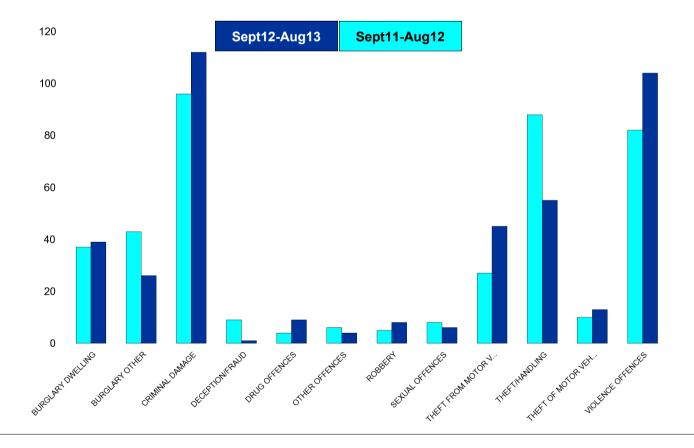
BOXI Report

A6 Towns Forum Report

K012 Rothwell - Crime

HO Group	No of Crimes (Sept12- Aug13)	No of Crimes (Sept11- Aug12)	+/- Crime	% Change
BURGLARY DWELLING	39	37	2	5%
BURGLARY OTHER	26	43	-17	-40%
CRIMINAL DAMAGE	112	96	16	17%
DECEPTION/FRAUD	1	9	-8	-89%
DRUG OFFENCES	9	4	5	125%
OTHER OFFENCES	4	6	-2	-33%
ROBBERY	8	5	3	60%
SEXUAL OFFENCES	6	8	-2	-25%
THEFT FROM MOTOR VEHICLES	45	27	18	67%
THEFT/HANDLING	55	88	-33	-38%
THEFT OF MOTOR VEHICLES	13	10	3	30%
VIOLENCE OFFENCES	104	82	22	27%
Sum:	422	415	7	2%

No of Cleared Up Crimes	Detection Rate (Past 12 Months)
6	15%
0	0%
19	17%
0	0%
9	100%
4	100%
4	50%
1	17%
0	0%
14	25%
0	0%
55	53%
112	27%



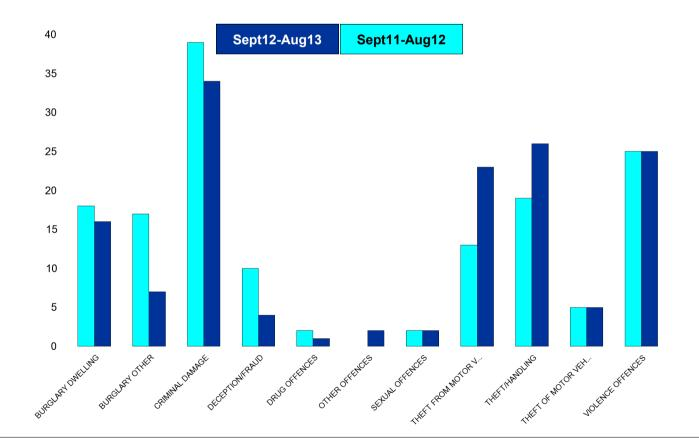
BOXI Report

A6 Towns Forum Report

K003 Barton - Crime

HO Group	No of Crimes (Sept12- Aug13)	No of Crimes (Sept11- Aug12)	+/- Crime	% Change
BURGLARY DWELLING	16	18	-2	-11%
BURGLARY OTHER	7	17	-10	-59%
CRIMINAL DAMAGE	34	39	-5	-13%
DECEPTION/FRAUD	4	10	-6	-60%
DRUG OFFENCES	1	2	-1	-50%
OTHER OFFENCES	2	0	2	#DIV/0
SEXUAL OFFENCES	2	2	0	0%
THEFT FROM MOTOR VEHICLES	23	13	10	77%
THEFT/HANDLING	26	19	7	37%
THEFT OF MOTOR VEHICLES	5	5	0	0%
VIOLENCE OFFENCES	25	25	0	0%
Sum:	145	150	-5	-3%

No of Cleared Up Crimes	Detection Rate (Past 12 Months)
5	31%
0	0%
3	9%
2	50%
1	100%
1	50%
2	100%
0	0%
3	12%
2	40%
13	52%
32	22%

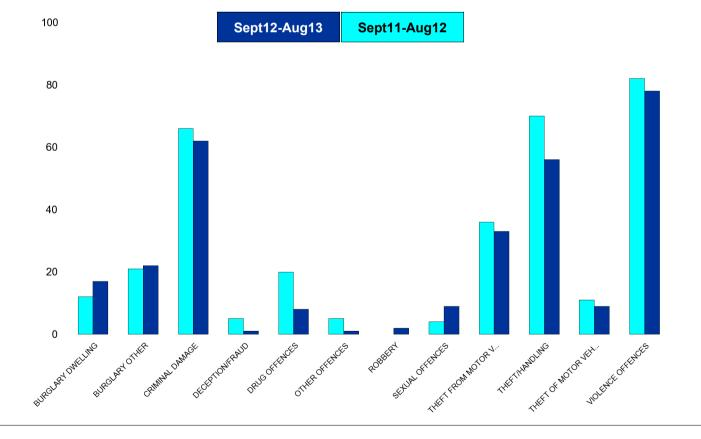


A6 Towns Forum Report

K005 Burton Latimer - Crime

HO Group	No of Crimes (Sept12- Aug13)	No of Crimes (Sept11- Aug12)	+/- Crime	% Change
BURGLARY DWELLING	17	12	5	42%
BURGLARY OTHER	22	21	1	5%
CRIMINAL DAMAGE	62	66	-4	-6%
DECEPTION/FRAUD	1	5	-4	-80%
DRUG OFFENCES	8	20	-12	-60%
OTHER OFFENCES	1	5	-4	-80%
ROBBERY	2	0	2	0%
SEXUAL OFFENCES	9	4	5	125%
THEFT FROM MOTOR VEHICLES	33	36	-3	-8%
THEFT/HANDLING	56	70	-14	-20%
THEFT OF MOTOR VEHICLES	9	11	-2	-18%
VIOLENCE OFFENCES	78	82	-4	-5%
Sum:	298	332	-34	-10%

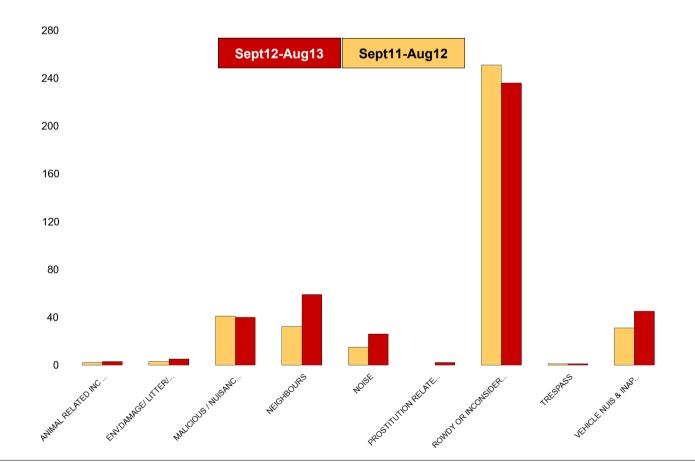
No of Cleared Up Crimes	Detection Rate (Past 12 Months)
2	12%
0	0%
12	19%
0	0%
8	100%
1	100%
0	0%
3	33%
0	0%
11	20%
0	0%
29	37%
66	22%



A6 Towns Forum Report

K006 & K007 Desborough ASB

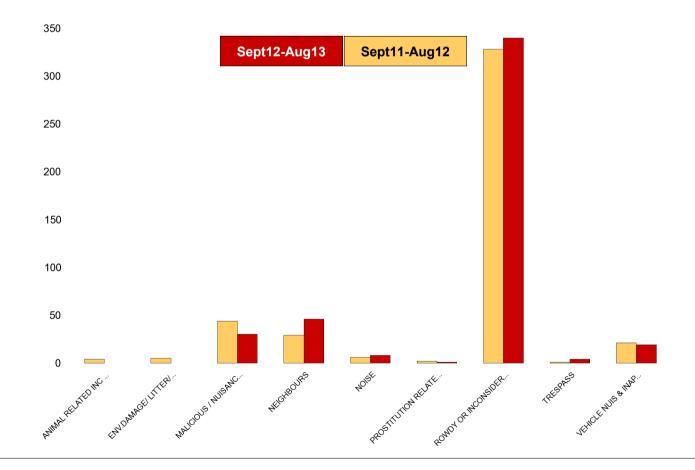
NSIR Closing Cat. 1 Desc	No of Incidents (Sept12-Aug13)	No of Incidents (Sept11-Aug12)	+/- Incidents	% Change Incidents
ANIMAL RELATED INC ANTI-SOCIAL	3	2	1	50%
ENV.DAMAGE/ LITTER/ NEEDLES	5	3	2	67%
MALICIOUS / NUISANCE COMMS	40	41	-1	-2%
NEIGHBOURS	59	32	27	84%
NOISE	26	15	11	73%
PROSTITUTION RELATED ACTIVITY	2	0	2	0%
ROWDY OR INCONSIDERATE BEHAV	236	251	-15	-6%
TRESPASS	1	1	0	0%
VEHICLE NUIS & INAPPROP VEH US	45	31	14	45%
Sum:	417	376	41	11%



A6 Towns Forum Report

K012 Rothwell ASB

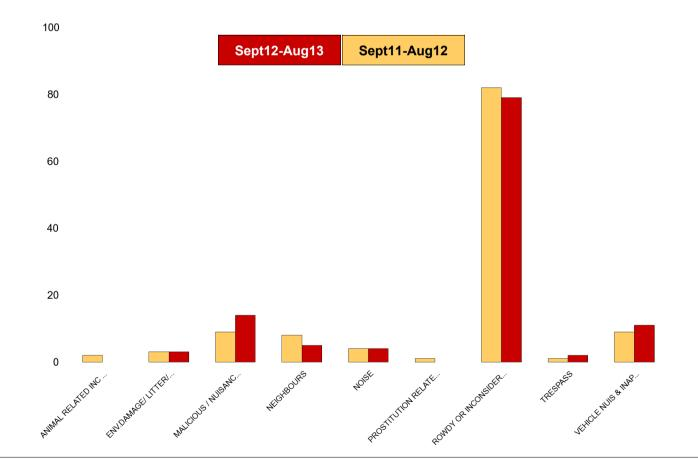
NSIR Closing Cat. 1 Desc	No of Incidents (Sept12-Aug13)	No of Incidents (Sept11-Aug12)	+/- Incidents	% Change Incidents
ANIMAL RELATED INC ANTI-SOCIAL	0	4	-4	-100%
ENV.DAMAGE/ LITTER/ NEEDLES	0	5	-5	-100%
MALICIOUS / NUISANCE COMMS	30	44	-14	-32%
NEIGHBOURS	46	29	17	59%
NOISE	8	6	2	33%
PROSTITUTION RELATED ACTIVITY	1	2	-1	-50%
ROWDY OR INCONSIDERATE BEHAV	340	328	12	4%
TRESPASS	4	1	3	300%
VEHICLE NUIS & INAPPROP VEH US	19	21	-2	-10%
Sum:	448	440	8	2%



A6 Towns Forum Report

K003 Barton ASB

NSIR Closing Cat. 1 Desc	No of Incidents (Sept12-Aug13)	No of Incidents (Sept11-Aug12)	+/- Incidents	% Change Incidents
ANIMAL RELATED INC ANTI-SOCIAL	0	2	-2	-100%
ENV.DAMAGE/ LITTER/ NEEDLES	3	3	0	0%
MALICIOUS / NUISANCE COMMS	14	9	5	56%
NEIGHBOURS	5	8	-3	-38%
NOISE	4	4	0	0%
PROSTITUTION RELATED ACTIVITY	0	1	-1	-100%
ROWDY OR INCONSIDERATE BEHAV	79	82	-3	-4%
TRESPASS	2	1	1	100%
VEHICLE NUIS & INAPPROP VEH US	11	9	2	22%
Sum:	118	119	-1	-1%



A6 Towns Forum Report

K005 Latimer ASB

NSIR Closing Cat. 1 Desc	No of Incidents (Sept12-Aug13)	No of Incidents (Sept11-Aug12)	+/- Incidents	% Change Incidents
ANIMAL RELATED INC ANTI-SOCIAL	7	2	5	250%
ENV.DAMAGE/ LITTER/ NEEDLES	7	2	5	250%
MALICIOUS / NUISANCE COMMS	30	41	-11	-27%
NEIGHBOURS	24	25	-1	-4%
NOISE	21	12	9	75%
ROWDY OR INCONSIDERATE BEHAV	153	150	3	2%
TRESPASS	1	1	0	0%
VEHICLE NUIS & INAPPROP VEH US	18	31	-13	-42%
Sum:	261	264	-3	-1%

