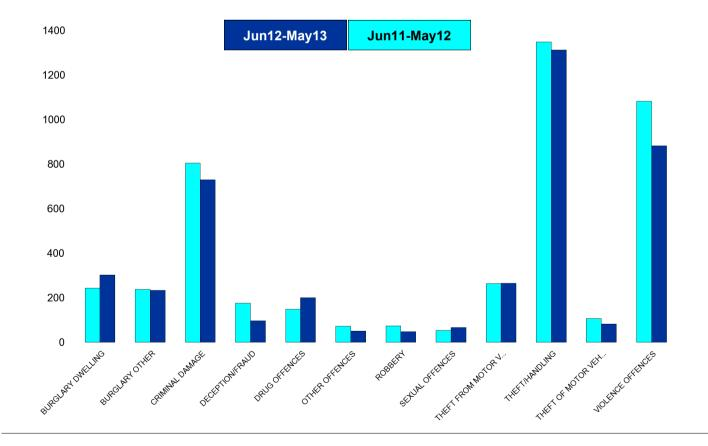
# **Kettering Town Forum Report**

### **Kettering Town SCT - Crime**

HO Group	No of Crimes (Jun12-May13)	No of Crimes (Jun11-May12)	+/- Crime	% Change
BURGLARY DWELLING	303	244	59	24%
BURGLARY OTHER	233	237	-4	-2%
CRIMINAL DAMAGE	730	805	-75	-9%
DECEPTION/FRAUD	96	176	-80	-45%
DRUG OFFENCES	200	149	51	34%
OTHER OFFENCES	50	72	-22	-31%
ROBBERY	47	73	-26	-36%
SEXUAL OFFENCES	67	53	14	26%
THEFT FROM MOTOR VEHICLES	265	263	2	1%
THEFT/HANDLING	1313	1349	-36	-3%
THEFT OF MOTOR VEHICLES	82	106	-24	-23%
VIOLENCE OFFENCES	883	1083	-200	-18%
Sum:	4269	4610	-341	-7%

No of Cleared Up Crimes	Detection Rate (Past 12 Months)
24	8%
51	22%
128	18%
39	41%
190	95%
28	56%
12	26%
20	30%
13	5%
566	43%
15	18%
410	46%
1496	35%

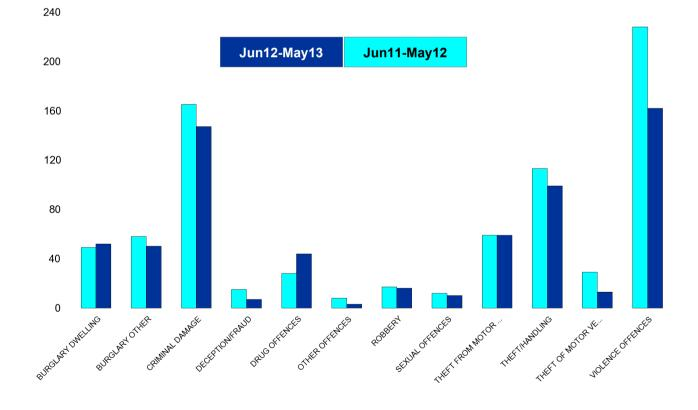


## **Kettering Town Forum Report**

#### **All Saints**

HO Group	No of Crimes (Jun12-May13)	No of Crimes (Jun11-May12)	+/- Crime	% Change
BURGLARY DWELLING	52	49	3	6%
BURGLARY OTHER	50	58	-8	-14%
CRIMINAL DAMAGE	147	165	-18	-11%
DECEPTION/FRAUD	7	15	-8	-53%
DRUG OFFENCES	44	28	16	57%
OTHER OFFENCES	3	8	-5	-63%
ROBBERY	16	17	-1	-6%
SEXUAL OFFENCES	10	12	-2	-17%
THEFT FROM MOTOR VEHICLES	59	59	0	0%
THEFT/HANDLING	99	113	-14	-12%
THEFT OF MOTOR VEHICLES	13	29	-16	-55%
VIOLENCE OFFENCES	162	228	-66	-29%
Sum:	662	781	-119	-15%

No of Cleared Up Crimes	Detection Rate (Past 12 Months)
4	8%
12	24%
28	19%
5	71%
42	95%
2	67%
2	13%
5	50%
5	8%
25	25%
0	0%
83	51%
213	32%

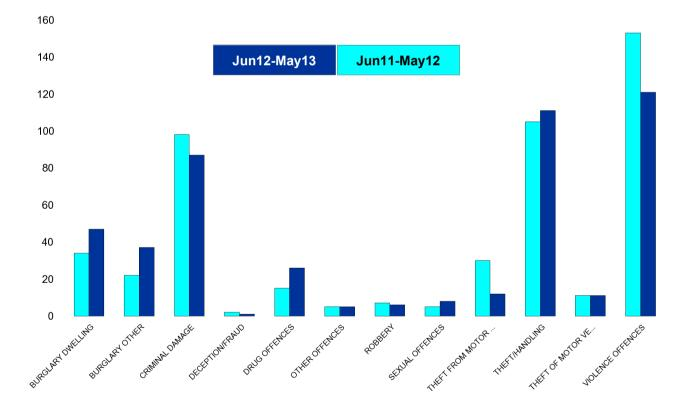


## **Kettering Town Forum Report**

#### **Avondale Grange**

HO Group	No of Crimes (Jun12-May13)	No of Crimes (Jun11-May12)	+/- Crime	% Change
BURGLARY DWELLING	47	34	13	38%
BURGLARY OTHER	37	22	15	68%
CRIMINAL DAMAGE	87	98	-11	-11%
DECEPTION/FRAUD	1	2	-1	-50%
DRUG OFFENCES	26	15	11	73%
OTHER OFFENCES	5	5	0	0%
ROBBERY	6	7	-1	-14%
SEXUAL OFFENCES	8	5	3	60%
THEFT FROM MOTOR VEHICLES	12	30	-18	-60%
THEFT/HANDLING	111	105	6	6%
THEFT OF MOTOR VEHICLES	11	11	0	0%
VIOLENCE OFFENCES	121	153	-32	-21%
Sum:	472	487	-15	-3%

No of Cleared Up Crimes	Detection Rate (Past 12 Months)
2	4%
6	16%
9	10%
0	0%
23	88%
2	40%
1	17%
1	13%
1	8%
34	31%
1	9%
50	41%
130	28%

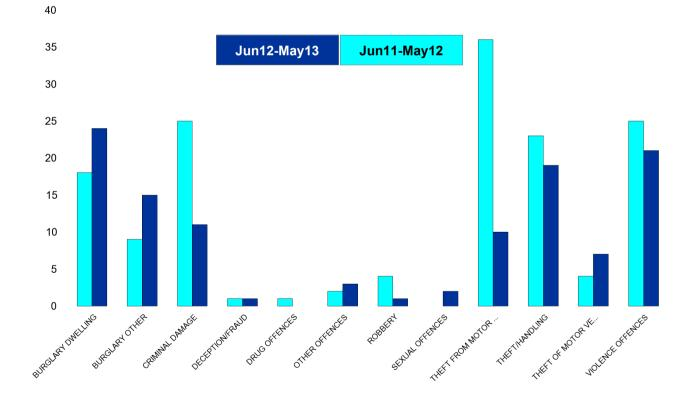


### **Kettering Town Forum Report**

#### **Brambleside**

HO Group	No of Crimes (Jun12-May13)	No of Crimes (Jun11-May12)	+/- Crime	% Change
BURGLARY DWELLING	24	18	6	33%
BURGLARY OTHER	15	9	6	67%
CRIMINAL DAMAGE	11	25	-14	-56%
DECEPTION/FRAUD	1	1	0	0%
DRUG OFFENCES	0	1	-1	-100%
OTHER OFFENCES	3	2	1	50%
ROBBERY	1	4	-3	-75%
SEXUAL OFFENCES	2	0	2	0%
THEFT FROM MOTOR VEHICLES	10	36	-26	-72%
THEFT/HANDLING	19	23	-4	-17%
THEFT OF MOTOR VEHICLES	7	4	3	75%
VIOLENCE OFFENCES	21	25	-4	-16%
Sum:	114	148	-34	-23%

No of Cleared Up Crimes	Detection Rate (Past 12 Months)
3	13%
1	7%
0	0%
1	100%
0	0%
0	0%
0	0%
1	50%
0	0%
6	32%
0	0%
10	48%
22	19%



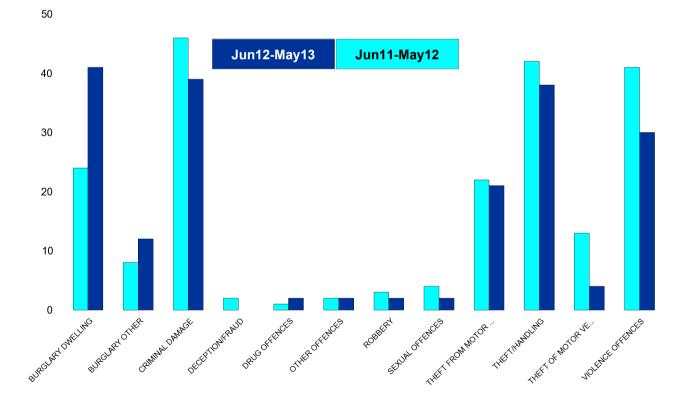
## **Kettering Town Forum Report**

#### **Ise Lodge**

<u> </u>				+
HO Group	No of Crimes (Jun12-May13)	No of Crimes (Jun11-May12)	+/- Crime	% Change
BURGLARY DWELLING	41	24	17	71%
BURGLARY OTHER	12	8	4	50%
CRIMINAL DAMAGE	39	46	-7	-15%
DECEPTION/FRAUD	0	2	-2	-100%
DRUG OFFENCES	2	1	1	100%
OTHER OFFENCES	2	2	0	0%
ROBBERY	2	3	-1	-33%
SEXUAL OFFENCES	2	4	-2	-50%
THEFT FROM MOTOR VEHICLES	21	22	-1	-5%
THEFT/HANDLING	38	42	-4	-10%
THEFT OF MOTOR VEHICLES	4	13	-9	-69%
VIOLENCE OFFENCES	30	41	-11	-27%
Sum:	193	208	-15	-7%

No of Cleared Up Crimes	Detection Rate (Past 12 Months)
1	2%
1	8%
1	3%
0	0%
2	100%
0	0%
0	0%
0	0%
1	5%
12	32%
2	50%
14	47%
34	18%

Dated: 03 JUN 2013 11:30

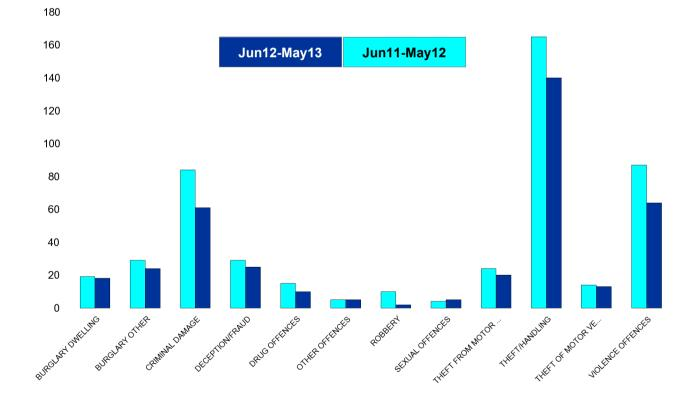


## **Kettering Town Forum Report**

#### **Northfield**

HO Group	No of Crimes (Jun12-May13)	No of Crimes (Jun11-May12)	+/- Crime	% Change
BURGLARY DWELLING	18	19	-1	-5%
BURGLARY OTHER	24	29	-5	-17%
CRIMINAL DAMAGE	61	84	-23	-27%
DECEPTION/FRAUD	25	29	-4	-14%
DRUG OFFENCES	10	15	-5	-33%
OTHER OFFENCES	5	5	0	0%
ROBBERY	2	10	-8	-80%
SEXUAL OFFENCES	5	4	1	25%
THEFT FROM MOTOR VEHICLES	20	24	-4	-17%
THEFT/HANDLING	140	165	-25	-15%
THEFT OF MOTOR VEHICLES	13	14	-1	-7%
VIOLENCE OFFENCES	64	87	-23	-26%
Sum:	387	485	-98	-20%

No of Cleared Up Crimes	Detection Rate (Past 12 Months)
3	17%
8	33%
13	21%
8	32%
9	90%
2	40%
1	50%
0	0%
0	0%
83	59%
5	38%
32	50%
164	42%

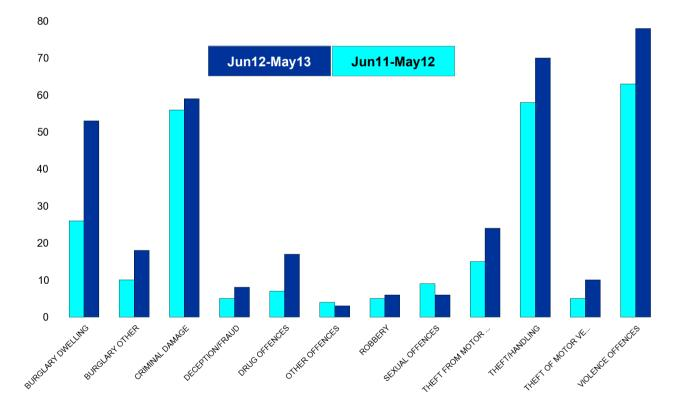


## **Kettering Town Forum Report**

### **Pipers Hill**

HO Group	No of Crimes (Jun12-May13)	No of Crimes (Jun11-May12)	+/- Crime	% Change
BURGLARY DWELLING	53	26	27	104%
BURGLARY OTHER	18	10	8	80%
CRIMINAL DAMAGE	59	56	3	5%
DECEPTION/FRAUD	8	5	3	60%
DRUG OFFENCES	17	7	10	143%
OTHER OFFENCES	3	4	-1	-25%
ROBBERY	6	5	1	20%
SEXUAL OFFENCES	6	9	-3	-33%
THEFT FROM MOTOR VEHICLES	24	15	9	60%
THEFT/HANDLING	70	58	12	21%
THEFT OF MOTOR VEHICLES	10	5	5	100%
VIOLENCE OFFENCES	78	63	15	24%
Sum:	352	263	89	34%

No of Cleared Up Crimes	Detection Rate (Past 12 Months)
4	8%
2	11%
12	20%
2	25%
15	88%
3	100%
1	17%
2	33%
2	8%
20	29%
0	0%
27	35%
90	26%

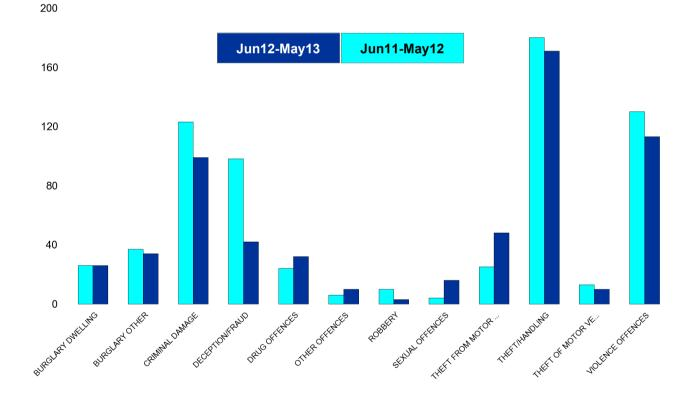


### **Kettering Town Forum Report**

#### St Michaels and Wicksteed

HO Group	No of Crimes (Jun12-May13)	No of Crimes (Jun11-May12)	+/- Crime	% Change
BURGLARY DWELLING	26	26	0	0%
BURGLARY OTHER	34	37	-3	-8%
CRIMINAL DAMAGE	99	123	-24	-20%
DECEPTION/FRAUD	42	98	-56	-57%
DRUG OFFENCES	32	24	8	33%
OTHER OFFENCES	10	6	4	67%
ROBBERY	3	10	-7	-70%
SEXUAL OFFENCES	16	4	12	300%
THEFT FROM MOTOR VEHICLES	48	25	23	92%
THEFT/HANDLING	171	180	-9	-5%
THEFT OF MOTOR VEHICLES	10	13	-3	-23%
VIOLENCE OFFENCES	113	130	-17	-13%
Sum:	604	676	-72	-11%

No of Cleared Up Crimes	Detection Rate (Past 12 Months)
2	8%
4	12%
18	18%
18	43%
36	113%
6	60%
1	33%
9	56%
0	0%
56	33%
2	20%
51	45%
203	34%



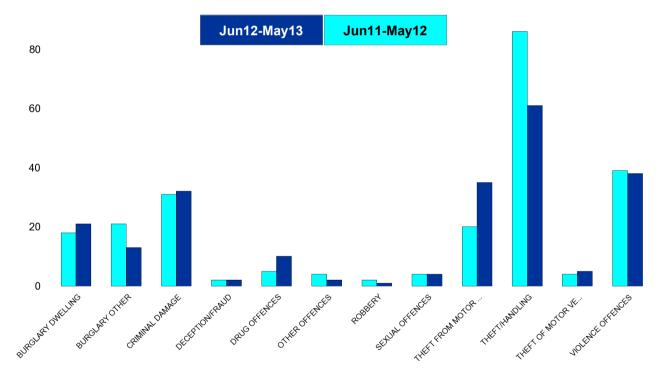
## **Kettering Town Forum Report**

#### **St Peters**

HO Group	No of Crimes (Jun12-May13)	No of Crimes (Jun11-May12)	+/- Crime	% Change
BURGLARY DWELLING	21	18	3	17%
BURGLARY OTHER	13	21	-8	-38%
CRIMINAL DAMAGE	32	31	1	3%
DECEPTION/FRAUD	2	2	0	0%
DRUG OFFENCES	10	5	5	100%
OTHER OFFENCES	2	4	-2	-50%
ROBBERY	1	2	-1	-50%
SEXUAL OFFENCES	4	4	0	0%
THEFT FROM MOTOR VEHICLES	35	20	15	75%
THEFT/HANDLING	61	86	-25	-29%
THEFT OF MOTOR VEHICLES	5	4	1	25%
VIOLENCE OFFENCES	38	39	-1	-3%
Sum:	224	236	-12	-5%

No of Cleared Up Crimes	Detection Rate (Past 12 Months)
0	0%
0	0%
5	16%
0	0%
9	90%
1	50%
1	100%
0	0%
2	6%
13	21%
3	60%
18	47%
52	23%



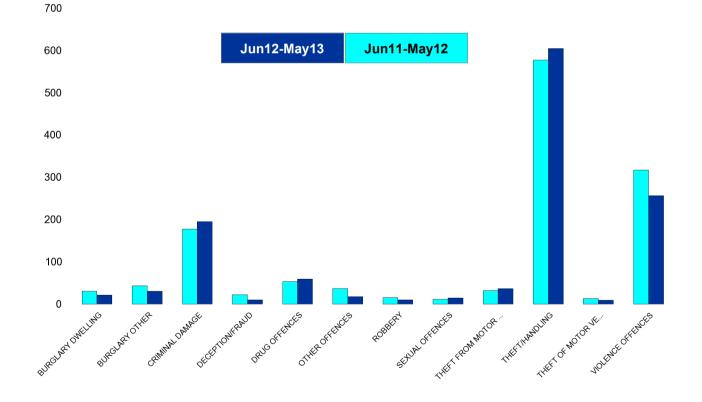


## **Kettering Town Forum Report**

#### **William Knibb**

HO Group	No of Crimes (Jun12-May13)	No of Crimes (Jun11-May12)	+/- Crime	% Change
BURGLARY DWELLING	21	30	-9	-30%
BURGLARY OTHER	30	43	-13	-30%
CRIMINAL DAMAGE	195	177	18	10%
DECEPTION/FRAUD	10	22	-12	-55%
DRUG OFFENCES	59	53	6	11%
OTHER OFFENCES	17	36	-19	-53%
ROBBERY	10	15	-5	-33%
SEXUAL OFFENCES	14	11	3	27%
THEFT FROM MOTOR VEHICLES	36	32	4	13%
THEFT/HANDLING	604	577	27	5%
THEFT OF MOTOR VEHICLES	9	13	-4	-31%
VIOLENCE OFFENCES	256	317	-61	-19%
Sum:	1261	1326	-65	-5%

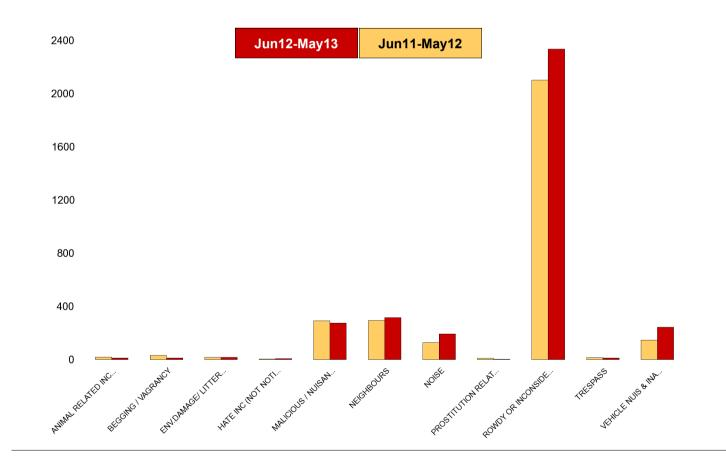
No of Cleared Up Crimes	Detection Rate (Past 12 Months)
5	24%
17	57%
42	22%
5	50%
54	92%
12	71%
5	50%
2	14%
2	6%
317	52%
2	22%
125	49%
588	47%



# **Kettering Town Forum Report**

### Kettering Town SCT - ASB

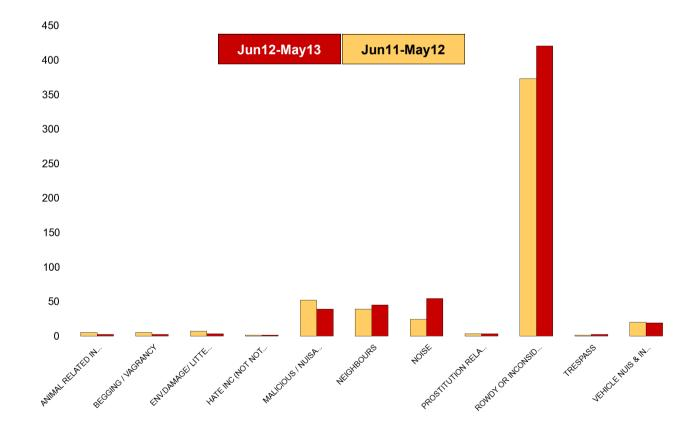
NSIR Closing Cat. 1 Desc	No of Incidents (Jun12-May13)	No of Incidents (Jun11-May12)	+/- Incidents	% Change Incidents
ANIMAL RELATED INC ANTI-SOCIAL	14	20	-6	-30%
BEGGING / VAGRANCY	14	33	-19	-58%
ENV.DAMAGE/ LITTER/ NEEDLES	19	18	1	6%
HATE INC (NOT NOTIFIABLE CRIME	9	7	2	29%
MALICIOUS / NUISANCE COMMS	277	292	-15	-5%
NEIGHBOURS	317	296	21	7%
NOISE	194	130	64	49%
PROSTITUTION RELATED ACTIVITY	4	10	-6	-60%
ROWDY OR INCONSIDERATE BEHAV	2338	2103	235	11%
TRESPASS	13	16	-3	-19%
VEHICLE NUIS & INAPPROP VEH US	244	149	95	64%
Sum:	3443	3074	369	12%



# **Kettering Town Forum Report**

#### **All Saints**

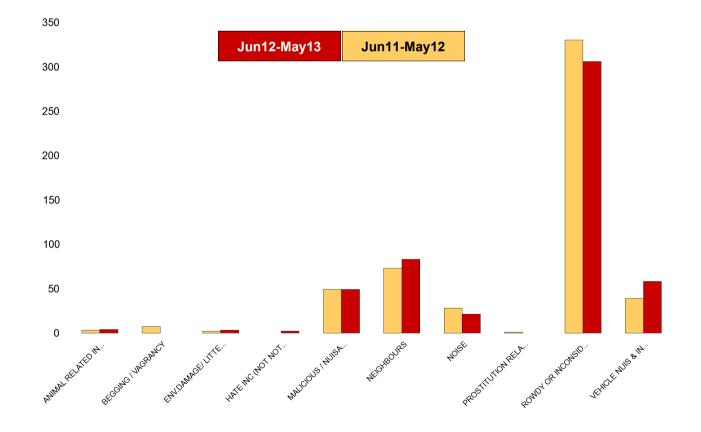
NSIR Closing Cat. 1 Desc	No of Incidents (Jun12-May13)	No of Incidents (Jun11-May12)	+/- Incidents	% Change Incidents
ANIMAL RELATED INC ANTI-SOCIAL	2	5	-3	-60%
BEGGING / VAGRANCY	2	5	-3	-60%
ENV.DAMAGE/ LITTER/ NEEDLES	3	7	-4	-57%
HATE INC (NOT NOTIFIABLE CRIME	1	1	0	0%
MALICIOUS / NUISANCE COMMS	39	52	-13	-25%
NEIGHBOURS	45	39	6	15%
NOISE	54	24	30	125%
PROSTITUTION RELATED ACTIVITY	3	3	0	0%
ROWDY OR INCONSIDERATE BEHAV	420	373	47	13%
TRESPASS	2	1	1	100%
VEHICLE NUIS & INAPPROP VEH US	19	20	-1	-5%
Sum:	590	530	60	11%



# **Kettering Town Forum Report**

**Avondale Grange** 

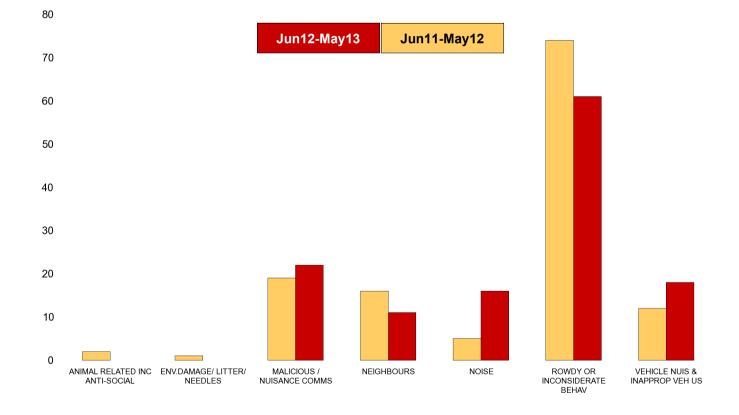
NSIR Closing Cat. 1 Desc	No of Incidents (Jun12-May13)	No of Incidents (Jun11-May12)	+/- Incidents	% Change Incidents
ANIMAL RELATED INC ANTI-SOCIAL	4	3	1	33%
BEGGING / VAGRANCY	0	7	-7	-100%
ENV.DAMAGE/ LITTER/ NEEDLES	3	2	1	50%
HATE INC (NOT NOTIFIABLE CRIME	2	0	2	0%
MALICIOUS / NUISANCE COMMS	49	49	0	0%
NEIGHBOURS	83	73	10	14%
NOISE	21	28	-7	-25%
PROSTITUTION RELATED ACTIVITY	0	1	-1	-100%
ROWDY OR INCONSIDERATE BEHAV	306	330	-24	-7%
VEHICLE NUIS & INAPPROP VEH US	58	39	19	49%
Sum:	526	532	-6	-1%



# **Kettering Town Forum Report**

### **Brambleside**

NSIR Closing Cat. 1 Desc	No of Incidents (Jun12-May13)	No of Incidents (Jun11-May12)	+/- Incidents	% Change Incidents
ANIMAL RELATED INC ANTI-SOCIAL	0	2	-2	-100%
ENV.DAMAGE/ LITTER/ NEEDLES	0	1	-1	-100%
MALICIOUS / NUISANCE COMMS	22	19	3	16%
NEIGHBOURS	11	16	-5	-31%
NOISE	16	5	11	220%
ROWDY OR INCONSIDERATE BEHAV	61	74	-13	-18%
VEHICLE NUIS & INAPPROP VEH US	18	12	6	50%
Sum:	128	129	-1	-1%



# **Kettering Town Forum Report**

### **Ise Lodge**

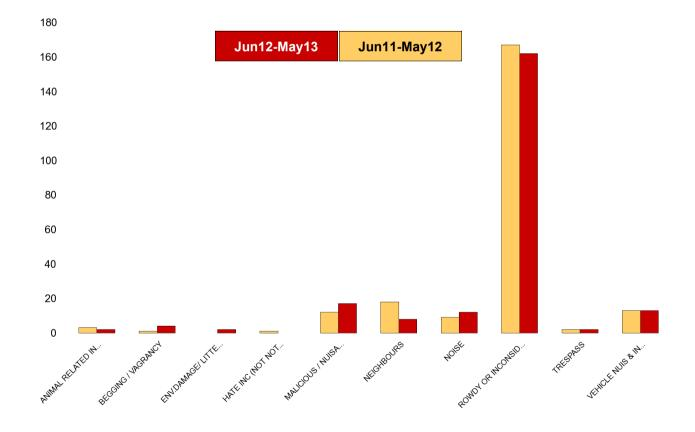
NSIR Closing Cat. 1 Desc	No of Incidents (Jun12-May13)	No of Incidents (Jun11-May12)	+/- Incidents	% Change Incidents
ANIMAL RELATED INC ANTI-SOCIAL	4	1	3	300%
MALICIOUS / NUISANCE COMMS	21	26	-5	-19%
NEIGHBOURS	17	14	3	21%
NOISE	11	8	3	38%
PROSTITUTION RELATED ACTIVITY	1	0	1	0%
ROWDY OR INCONSIDERATE BEHAV	95	109	-14	-13%
TRESPASS	0	2	-2	-100%
VEHICLE NUIS & INAPPROP VEH US	23	10	13	130%
Sum:	172	170	2	1%



# **Kettering Town Forum Report**

#### **Northfield**

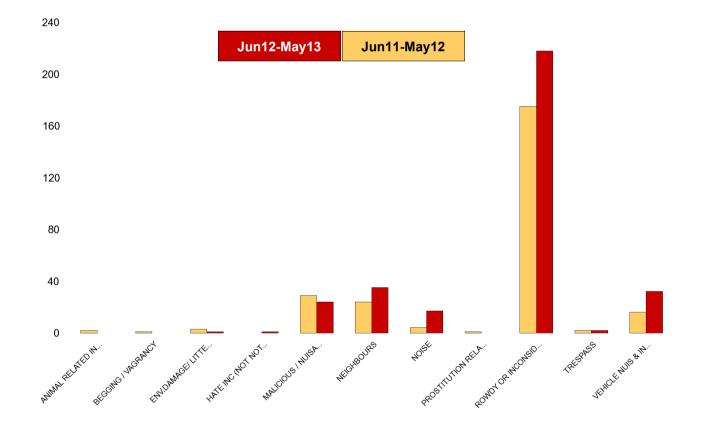
NSIR Closing Cat. 1 Desc	No of Incidents (Jun12-May13)	No of Incidents (Jun11-May12)	+/- Incidents	% Change Incidents
ANIMAL RELATED INC ANTI-SOCIAL	2	3	-1	-33%
BEGGING / VAGRANCY	4	1	3	300%
ENV.DAMAGE/ LITTER/ NEEDLES	2	0	2	0%
HATE INC (NOT NOTIFIABLE CRIME	0	1	-1	-100%
MALICIOUS / NUISANCE COMMS	17	12	5	42%
NEIGHBOURS	8	18	-10	-56%
NOISE	12	9	3	33%
ROWDY OR INCONSIDERATE BEHAV	162	167	-5	-3%
TRESPASS	2	2	0	0%
VEHICLE NUIS & INAPPROP VEH US	13	13	0	0%
Sum:	222	226	-4	-2%



# **Kettering Town Forum Report**

### **Pipers Hill**

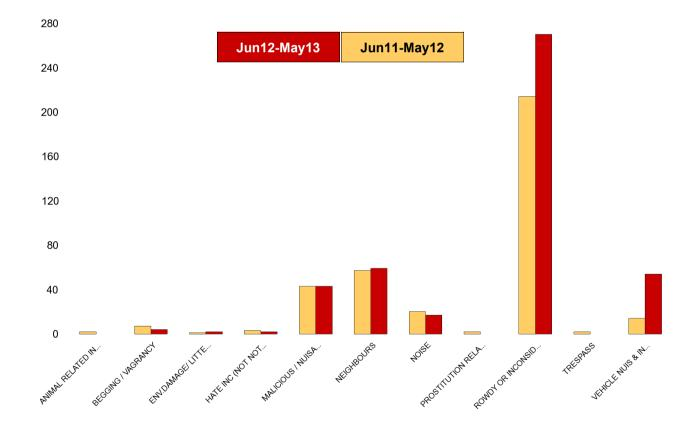
NSIR Closing Cat. 1 Desc	No of Incidents (Jun12-May13)	No of Incidents (Jun11-May12)	+/- Incidents	% Change Incidents
ANIMAL RELATED INC ANTI-SOCIAL	0	2	-2	-100%
BEGGING / VAGRANCY	0	1	-1	-100%
ENV.DAMAGE/ LITTER/ NEEDLES	1	3	-2	-67%
HATE INC (NOT NOTIFIABLE CRIME	1	0	1	0%
MALICIOUS / NUISANCE COMMS	24	29	-5	-17%
NEIGHBOURS	35	24	11	46%
NOISE	17	4	13	325%
PROSTITUTION RELATED ACTIVITY	0	1	-1	-100%
ROWDY OR INCONSIDERATE BEHAV	218	175	43	25%
TRESPASS	2	2	0	0%
VEHICLE NUIS & INAPPROP VEH US	32	16	16	100%
Sum:	330	257	73	28%



# **Kettering Town Forum Report**

#### St Michaels and Wicksteed

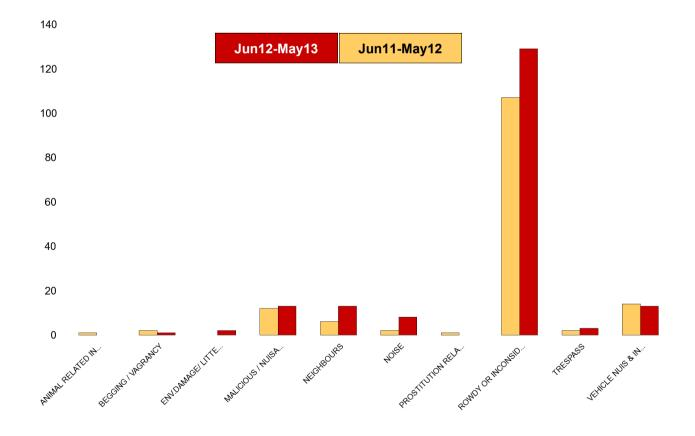
NSIR Closing Cat. 1 Desc	No of Incidents (Jun12-May13)	No of Incidents (Jun11-May12)	+/- Incidents	% Change Incidents
ANIMAL RELATED INC ANTI-SOCIAL	0	2	-2	-100%
BEGGING / VAGRANCY	4	7	-3	-43%
ENV.DAMAGE/ LITTER/ NEEDLES	2	1	1	100%
HATE INC (NOT NOTIFIABLE CRIME	2	3	-1	-33%
MALICIOUS / NUISANCE COMMS	43	43	0	0%
NEIGHBOURS	59	57	2	4%
NOISE	17	20	-3	-15%
PROSTITUTION RELATED ACTIVITY	0	2	-2	-100%
ROWDY OR INCONSIDERATE BEHAV	270	214	56	26%
TRESPASS	0	2	-2	-100%
VEHICLE NUIS & INAPPROP VEH US	54	14	40	286%
Sum:	451	365	86	24%



# **Kettering Town Forum Report**

#### **St Peters**

NSIR Closing Cat. 1 Desc	No of Incidents (Jun12-May13)	No of Incidents (Jun11-May12)	+/- Incidents	% Change Incidents
ANIMAL RELATED INC ANTI-SOCIAL	0	1	-1	-100%
BEGGING / VAGRANCY	1	2	-1	-50%
ENV.DAMAGE/ LITTER/ NEEDLES	2	0	2	0%
MALICIOUS / NUISANCE COMMS	13	12	1	8%
NEIGHBOURS	13	6	7	117%
NOISE	8	2	6	300%
PROSTITUTION RELATED ACTIVITY	0	1	-1	-100%
ROWDY OR INCONSIDERATE BEHAV	129	107	22	21%
TRESPASS	3	2	1	50%
VEHICLE NUIS & INAPPROP VEH US	13	14	-1	-7%
Sum:	182	147	35	24%



# **Kettering Town Forum Report**

#### **William Knibb**

NSIR Closing Cat. 1 Desc	No of Incidents (Jun12-May13)	No of Incidents (Jun11-May12)	+/- Incidents	% Change Incidents
ANIMAL RELATED INC ANTI-SOCIAL	2	1	1	100%
BEGGING / VAGRANCY	3	10	-7	-70%
ENV.DAMAGE/ LITTER/ NEEDLES	6	4	2	50%
HATE INC (NOT NOTIFIABLE CRIME	3	2	1	50%
MALICIOUS / NUISANCE COMMS	49	50	-1	-2%
NEIGHBOURS	46	49	-3	-6%
NOISE	38	30	8	27%
PROSTITUTION RELATED ACTIVITY	0	2	-2	-100%
ROWDY OR INCONSIDERATE BEHAV	677	554	123	22%
TRESPASS	4	5	-1	-20%
VEHICLE NUIS & INAPPROP VEH US	14	11	3	27%
Sum:	842	718	124	17%

