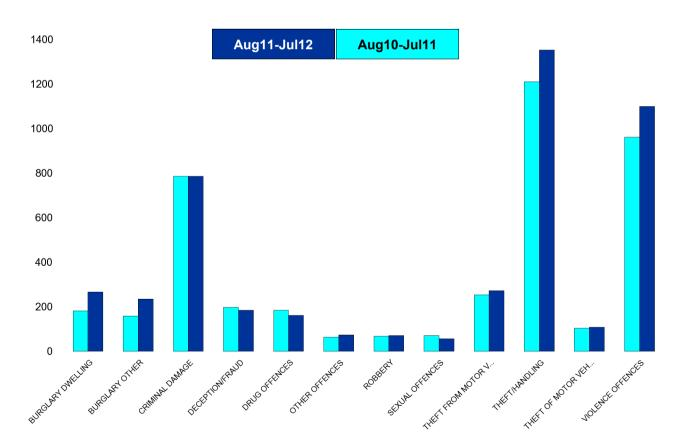
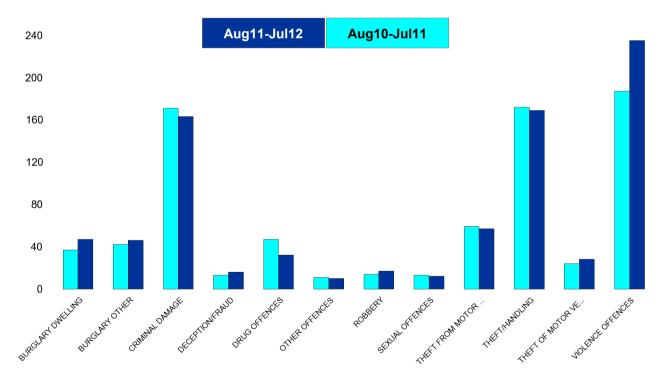
	<u>Kett</u>	tering Town S	<u>CT - Crime</u>			
HO Group	No of Crimes (Aug11-Jul12)	No of Crimes (Aug10-Jul11)	+/- Crime	% Change	No of Cleared Up Crimes	Detection Rate (Past 12 Months)
BURGLARY DWELLING	267	181	86	48%	28	10%
BURGLARY OTHER	235	158	77	49%	12	5%
CRIMINAL DAMAGE	786	786	0	0%	167	21%
DECEPTION/FRAUD	185	197	-12	-6%	41	22%
DRUG OFFENCES	162	185	-23	-12%	139	86%
OTHER OFFENCES	74	64	10	16%	45	61%
ROBBERY	71	68	3	4%	16	23%
SEXUAL OFFENCES	57	70	-13	-19%	18	32%
THEFT FROM MOTOR VEHICLES	272	253	19	8%	8	3%
THEFT/HANDLING	1353	1211	142	12%	493	36%
THEFT OF MOTOR VEHICLES	108	104	4	4%	26	24%
VIOLENCE OFFENCES	1099	962	137	14%	465	42%
Sum:	4669	4239	430	10%	1458	31%



All Saints

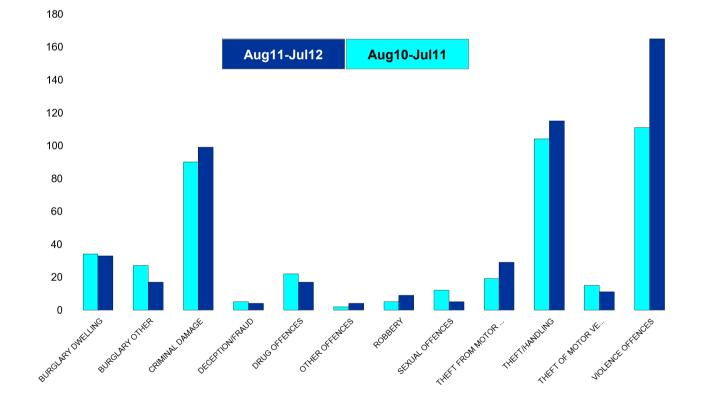
HO Group	No of Crimes (Aug11-Jul12)	No of Crimes (Aug10-Jul11)	+/- Crime	% Change	No of Cleared Up Crimes	Detection Rate (Past 12 Months)
BURGLARY DWELLING	47	37	10	27%	10	21%
BURGLARY OTHER	46	42	4	10%	4	9%
CRIMINAL DAMAGE	163	171	-8	-5%	37	23%
DECEPTION/FRAUD	16	13	3	23%	3	19%
DRUG OFFENCES	32	47	-15	-32%	27	84%
OTHER OFFENCES	10	11	-1	-9%	6	60%
ROBBERY	17	14	3	21%	4	24%
SEXUAL OFFENCES	12	13	-1	-8%	7	58%
THEFT FROM MOTOR VEHICLES	57	59	-2	-3%	1	2%
THEFT/HANDLING	169	172	-3	-2%	61	36%
THEFT OF MOTOR VEHICLES	28	24	4	17%	3	11%
VIOLENCE OFFENCES	235	187	48	26%	86	37%
Sum:	832	790	42	5%	249	30%

280



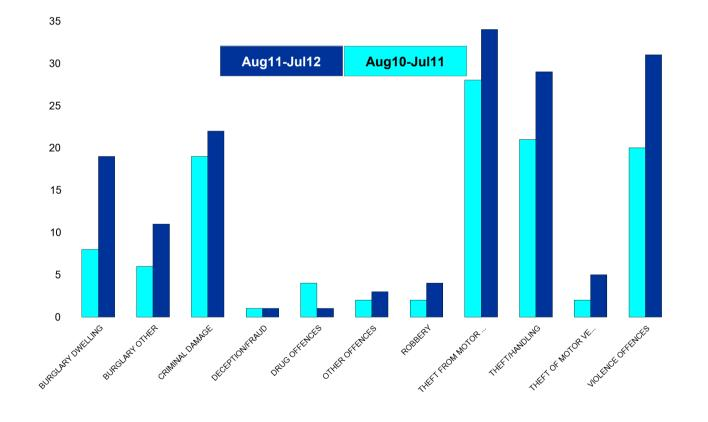
Avondale Grange

HO Group	No of Crimes (Aug11-Jul12)	No of Crimes (Aug10-Jul11)	+/- Crime	% Change	No of Cleared Up Crimes	Detection Rate (Past 12 Months)
BURGLARY DWELLING	33	34	-1	-3%	5	15%
BURGLARY OTHER	17	27	-10	-37%	1	6%
CRIMINAL DAMAGE	99	90	9	10%	15	15%
DECEPTION/FRAUD	4	5	-1	-20%	0	0%
DRUG OFFENCES	17	22	-5	-23%	14	82%
OTHER OFFENCES	4	2	2	100%	2	50%
ROBBERY	9	5	4	80%	2	22%
SEXUAL OFFENCES	5	12	-7	-58%	0	0%
THEFT FROM MOTOR VEHICLES	29	19	10	53%	1	3%
THEFT/HANDLING	115	104	11	11%	29	25%
THEFT OF MOTOR VEHICLES	11	15	-4	-27%	3	27%
VIOLENCE OFFENCES	165	111	54	49%	75	45%
Sum:	508	446	62	14%	147	29%



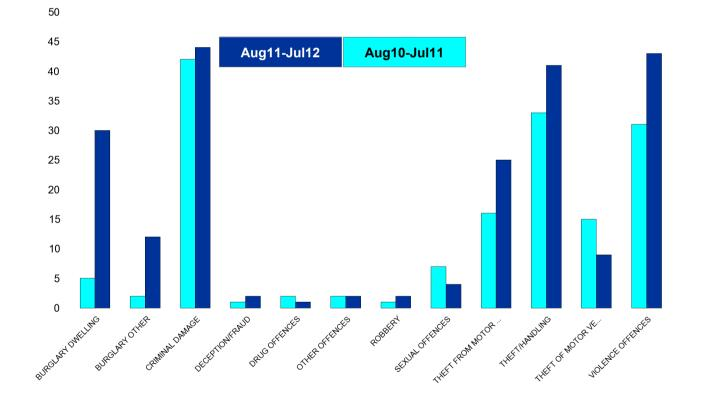
Brambleside

HO Group	No of Crimes (Aug11-Jul12)	No of Crimes (Aug10-Jul11)	+/- Crime	% Change	No of Cleared Up Crimes	Detection Rate (Past 12 Months)
BURGLARY DWELLING	19	8	11	138%	0	0%
BURGLARY OTHER	11	6	5	83%	0	0%
CRIMINAL DAMAGE	22	19	3	16%	2	9%
DECEPTION/FRAUD	1	1	0	0%	0	0%
DRUG OFFENCES	1	4	-3	-75%	1	100%
OTHER OFFENCES	3	2	1	50%	1	33%
ROBBERY	4	2	2	100%	1	25%
THEFT FROM MOTOR VEHICLES	34	28	6	21%	0	0%
THEFT/HANDLING	29	21	8	38%	7	24%
THEFT OF MOTOR VEHICLES	5	2	3	150%	0	0%
VIOLENCE OFFENCES	31	20	11	55%	14	45%
Sum:	160	113	47	42%	26	16%



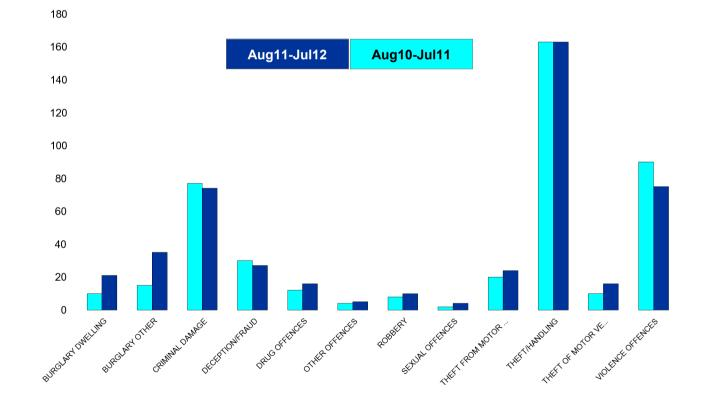
Ise Lodge

HO Group	No of Crimes (Aug11-Jul12)	No of Crimes (Aug10-Jul11)	+/- Crime	% Change	No of Cleared Up Crimes	Detection Rate (Past 12 Months)
BURGLARY DWELLING	30	5	25	500%	0	0%
BURGLARY OTHER	12	2	10	500%	0	0%
CRIMINAL DAMAGE	44	42	2	5%	3	7%
DECEPTION/FRAUD	2	1	1	100%	0	0%
DRUG OFFENCES	1	2	-1	-50%	1	100%
OTHER OFFENCES	2	2	0	0%	2	100%
ROBBERY	2	1	1	100%	0	0%
SEXUAL OFFENCES	4	7	-3	-43%	1	25%
THEFT FROM MOTOR VEHICLES	25	16	9	56%	2	8%
THEFT/HANDLING	41	33	8	24%	8	20%
THEFT OF MOTOR VEHICLES	9	15	-6	-40%	5	56%
VIOLENCE OFFENCES	43	31	12	39%	10	23%
Sum:	215	157	58	37%	32	15%



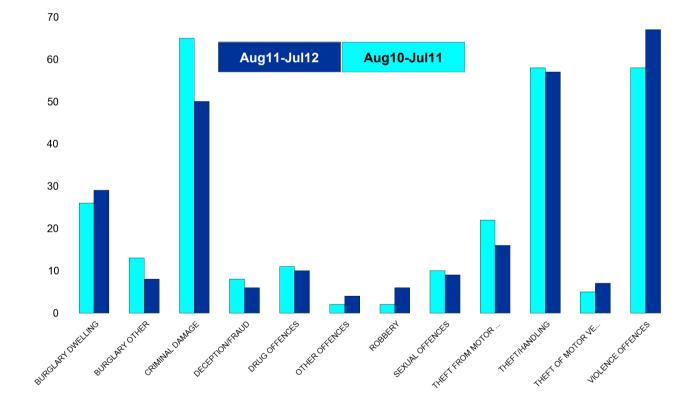
Northfield

HO Group	No of Crimes (Aug11-Jul12)	No of Crimes (Aug10-Jul11)	+/- Crime	% Change	No of Cleared Up Crimes	Detection Rate (Past 12 Months)
BURGLARY DWELLING	21	10	11	110%	1	5%
BURGLARY OTHER	35	15	20	133%	0	0%
CRIMINAL DAMAGE	74	77	-3	-4%	15	20%
DECEPTION/FRAUD	27	30	-3	-10%	3	11%
DRUG OFFENCES	16	12	4	33%	12	75%
OTHER OFFENCES	5	4	1	25%	4	80%
ROBBERY	10	8	2	25%	4	40%
SEXUAL OFFENCES	4	2	2	100%	0	0%
THEFT FROM MOTOR VEHICLES	24	20	4	20%	0	0%
THEFT/HANDLING	163	163	0	0%	87	53%
THEFT OF MOTOR VEHICLES	16	10	6	60%	2	13%
VIOLENCE OFFENCES	75	90	-15	-17%	29	39%
Sum:	470	441	29	7%	157	33%



Pipers Hill

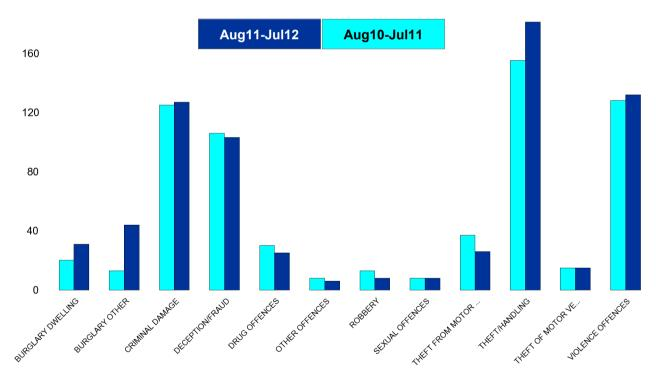
HO Group	No of Crimes (Aug11-Jul12)	No of Crimes (Aug10-Jul11)	+/- Crime	% Change	No of Cleared Up Crimes	Detection Rate (Past 12 Months)
BURGLARY DWELLING	29	26	3	12%	3	10%
BURGLARY OTHER	8	13	-5	-38%	0	0%
CRIMINAL DAMAGE	50	65	-15	-23%	9	18%
DECEPTION/FRAUD	6	8	-2	-25%	0	0%
DRUG OFFENCES	10	11	-1	-9%	8	80%
OTHER OFFENCES	4	2	2	100%	1	25%
ROBBERY	6	2	4	200%	0	0%
SEXUAL OFFENCES	9	10	-1	-10%	4	44%
THEFT FROM MOTOR VEHICLES	16	22	-6	-27%	1	6%
THEFT/HANDLING	57	58	-1	-2%	12	21%
THEFT OF MOTOR VEHICLES	7	5	2	40%	2	29%
VIOLENCE OFFENCES	67	58	9	16%	30	45%
Sum:	269	280	-11	-4%	70	26%



St Michaels and Wicksteed

HO Group	No of Crimes (Aug11-Jul12)	No of Crimes (Aug10-Jul11)	+/- Crime	% Change	No of Cleared Up Crimes	Detection Rate (Past 12 Months)
BURGLARY DWELLING	31	20	11	55%	4	13%
BURGLARY OTHER	44	13	31	238%	1	2%
CRIMINAL DAMAGE	127	125	2	2%	42	33%
DECEPTION/FRAUD	103	106	-3	-3%	27	26%
DRUG OFFENCES	25	30	-5	-17%	20	80%
OTHER OFFENCES	6	8	-2	-25%	5	83%
ROBBERY	8	13	-5	-38%	4	50%
SEXUAL OFFENCES	8	8	0	0%	1	13%
THEFT FROM MOTOR VEHICLES	26	37	-11	-30%	1	4%
THEFT/HANDLING	181	155	26	17%	56	31%
THEFT OF MOTOR VEHICLES	15	15	0	0%	4	27%
VIOLENCE OFFENCES	132	128	4	3%	44	33%
Sum:	706	658	48	7%	209	30%

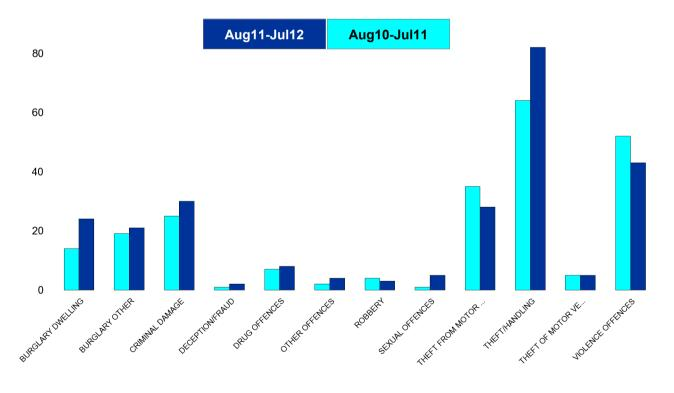
200



St Peters

HO Group	No of Crimes (Aug11-Jul12)	No of Crimes (Aug10-Jul11)	+/- Crime	% Change	No of Cleared Up Crimes	Detection Rate (Past 12 Months)
BURGLARY DWELLING	24	14	10	71%	0	0%
BURGLARY OTHER	21	19	2	11%	1	5%
CRIMINAL DAMAGE	30	25	5	20%	7	23%
DECEPTION/FRAUD	2	1	1	100%	0	0%
DRUG OFFENCES	8	7	1	14%	5	63%
OTHER OFFENCES	4	2	2	100%	1	25%
ROBBERY	3	4	-1	-25%	0	0%
SEXUAL OFFENCES	5	1	4	400%	2	40%
THEFT FROM MOTOR VEHICLES	28	35	-7	-20%	2	7%
THEFT/HANDLING	82	64	18	28%	17	21%
THEFT OF MOTOR VEHICLES	5	5	0	0%	1	20%
VIOLENCE OFFENCES	43	52	-9	-17%	13	30%
Sum:	255	229	26	11%	49	19%

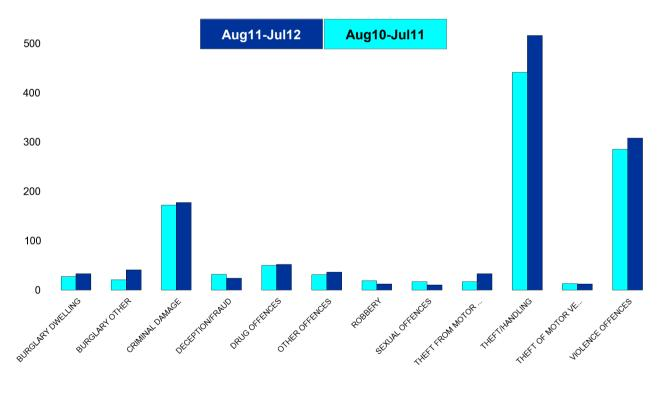
100



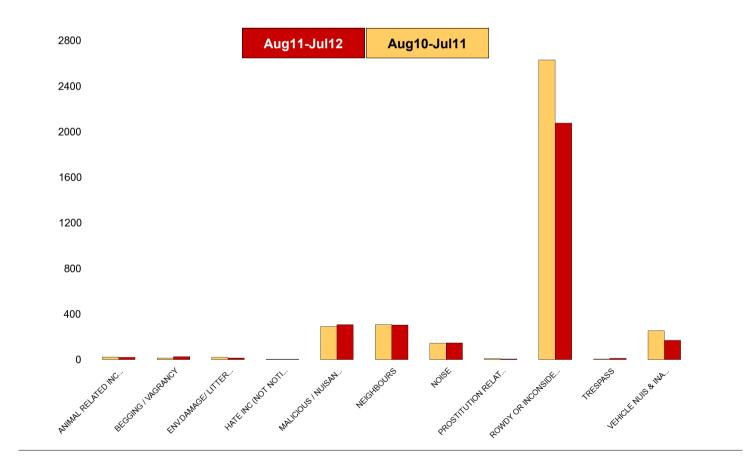
William Knibb

HO Group	No of Crimes (Aug11-Jul12)	No of Crimes (Aug10-Jul11)	+/- Crime	% Change	No of Cleared Up Crimes	Detection Rate (Past 12 Months)
BURGLARY DWELLING	33	27	6	22%	5	15%
BURGLARY OTHER	41	21	20	95%	5	12%
CRIMINAL DAMAGE	177	172	5	3%	37	21%
DECEPTION/FRAUD	24	32	-8	-25%	8	33%
DRUG OFFENCES	52	50	2	4%	51	98%
OTHER OFFENCES	36	31	5	16%	23	64%
ROBBERY	12	19	-7	-37%	1	8%
SEXUAL OFFENCES	10	17	-7	-41%	3	30%
THEFT FROM MOTOR VEHICLES	33	17	16	94%	0	0%
THEFT/HANDLING	516	441	75	17%	216	42%
THEFT OF MOTOR VEHICLES	12	13	-1	-8%	6	50%
VIOLENCE OFFENCES	308	285	23	8%	164	53%
Sum:	1254	1125	129	11%	519	41%

600

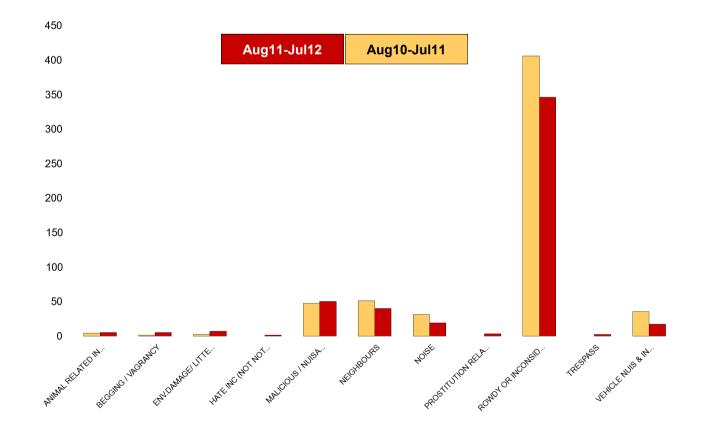


<u>Kettering Town SCT - ASB</u>							
NSIR Closing Cat. 1 Desc	No of Incidents (Aug11-Jul12)	No of Incidents (Aug10-Jul11)	+/- Incidents	% Change Incidents			
AB VEH NOT STOLEN/OBSTRUCT	0	41	-41	-100%			
ANIMAL RELATED INC ANTI-SOCIAL	20	23	-3	-13%			
BEGGING / VAGRANCY	28	16	12	75%			
ENV.DAMAGE/ LITTER/ NEEDLES	15	22	-7	-32%			
FIREWORK RELATED INCIDENTS	0	10	-10	-100%			
HATE INC (NOT NOTIFIABLE CRIME	5	4	1	25%			
HOAX CALLS	0	49	-49	-100%			
MALICIOUS / NUISANCE COMMS	307	291	16	5%			
NEIGHBOURS	305	309	-4	-1%			
NOISE	147	145	2	1%			
PROSTITUTION RELATED ACTIVITY	6	9	-3	-33%			
ROWDY OR INCONSIDERATE BEHAV	2078	2630	-552	-21%			
STREET DRINKING	0	16	-16	-100%			
TRESPASS	12	7	5	71%			
VEHICLE NUIS & INAPPROP VEH US	171	255	-84	-33%			
Sum:	3094	3827	-733	-19%			



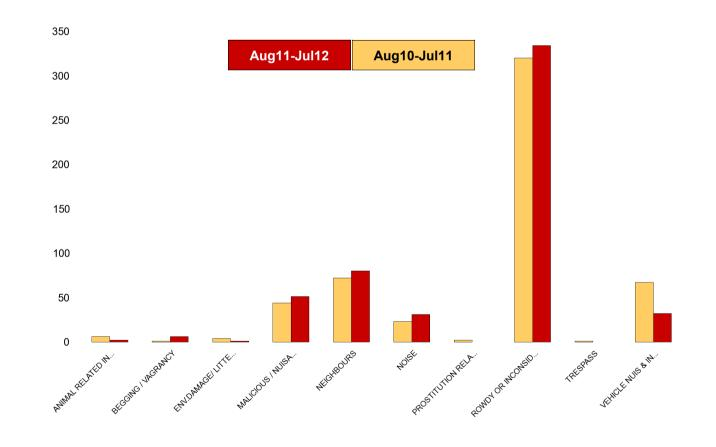
All Saints

NSIR Closing Cat. 1 Desc	No of Incidents (Aug11-Jul12)	No of Incidents (Aug10-Jul11)	+/- Incidents	% Change Incidents
AB VEH NOT STOLEN/OBSTRUCT	0	7	-7	-100%
ANIMAL RELATED INC ANTI-SOCIAL	5	4	1	25%
BEGGING / VAGRANCY	5	1	4	400%
ENV.DAMAGE/ LITTER/ NEEDLES	7	2	5	250%
FIREWORK RELATED INCIDENTS	0	1	-1	-100%
HATE INC (NOT NOTIFIABLE CRIME	1	0	1	0%
HOAX CALLS	0	6	-6	-100%
MALICIOUS / NUISANCE COMMS	50	47	3	6%
NEIGHBOURS	40	51	-11	-22%
NOISE	19	31	-12	-39%
PROSTITUTION RELATED ACTIVITY	3	0	3	0%
ROWDY OR INCONSIDERATE BEHAV	346	406	-60	-15%
STREET DRINKING	0	4	-4	-100%
TRESPASS	2	0	2	0%
VEHICLE NUIS & INAPPROP VEH US	17	35	-18	-51%
Sum:	495	595	-100	-17%



Avondale Grange

NSIR Closing Cat. 1 Desc	No of Incidents (Aug11-Jul12)	No of Incidents (Aug10-Jul11)	+/- Incidents	% Change Incidents
AB VEH NOT STOLEN/OBSTRUCT	0	2	-2	-100%
ANIMAL RELATED INC ANTI-SOCIAL	2	6	-4	-67%
BEGGING / VAGRANCY	6	1	5	500%
ENV.DAMAGE/ LITTER/ NEEDLES	1	4	-3	-75%
HOAX CALLS	0	9	-9	-100%
MALICIOUS / NUISANCE COMMS	51	44	7	16%
NEIGHBOURS	80	72	8	11%
NOISE	31	23	8	35%
PROSTITUTION RELATED ACTIVITY	0	2	-2	-100%
ROWDY OR INCONSIDERATE BEHAV	334	320	14	4%
TRESPASS	0	1	-1	-100%
VEHICLE NUIS & INAPPROP VEH US	32	67	-35	-52%
Sum:	537	551	-14	-3%



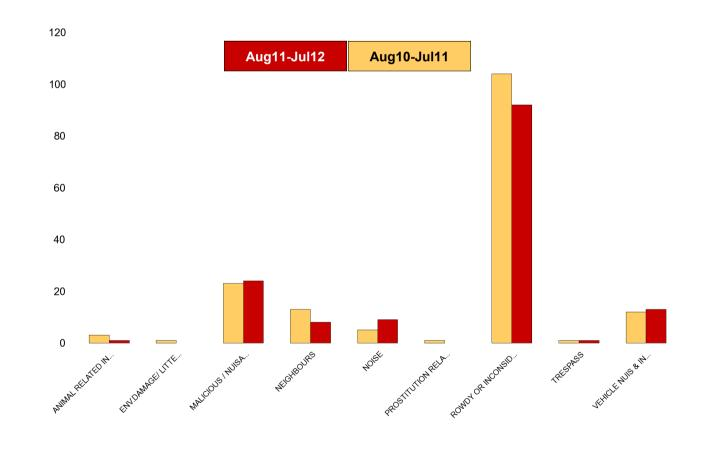
Brambleside

NSIR Closing Cat. 1 Desc	No of Incidents (Aug11-Jul12)	No of Incidents (Aug10-Jul11)	+/- Incidents	% Change Incidents
AB VEH NOT STOLEN/OBSTRUCT	0	5	-5	-100%
ANIMAL RELATED INC ANTI-SOCIAL	2	1	1	100%
ENV.DAMAGE/ LITTER/ NEEDLES	0	2	-2	-100%
FIREWORK RELATED INCIDENTS	0	2	-2	-100%
HOAX CALLS	0	2	-2	-100%
MALICIOUS / NUISANCE COMMS	22	18	4	22%
NEIGHBOURS	17	10	7	70%
NOISE	12	2	10	500%
ROWDY OR INCONSIDERATE BEHAV	75	61	14	23%
STREET DRINKING	0	1	-1	-100%
VEHICLE NUIS & INAPPROP VEH US	15	23	-8	-35%
Sum:	143	127	16	13%

80 Aug11-Jul12 Aug10-Jul11 70 60 50 40 30 20 10 0 ANIMAL RELATED INC ENV.DAMAGE/ LITTER/ ANTI-SOCIAL NEEDLES MALICIOUS / NUISANCE COMMS ROWDY OR INCONSIDERATE BEHAV VEHICLE NUIS & INAPPROP VEH US NEIGHBOURS NOISE

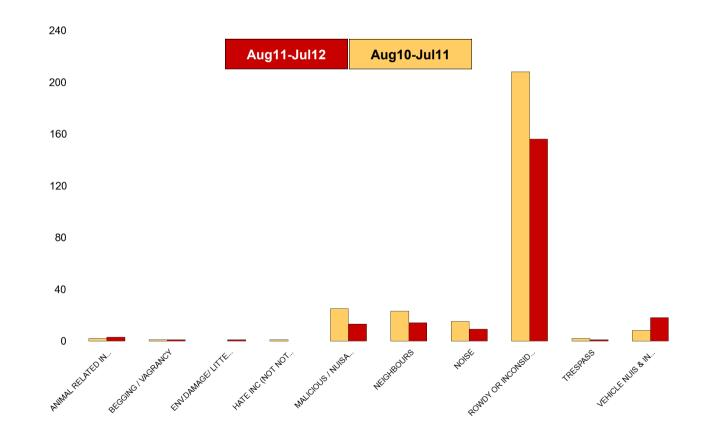
Ise Lodge

NSIR Closing Cat. 1 Desc	No of Incidents (Aug11-Jul12)	No of Incidents (Aug10-Jul11)	+/- Incidents	% Change Incidents
AB VEH NOT STOLEN/OBSTRUCT	0	5	-5	-100%
ANIMAL RELATED INC ANTI-SOCIAL	1	3	-2	-67%
ENV.DAMAGE/ LITTER/ NEEDLES	0	1	-1	-100%
MALICIOUS / NUISANCE COMMS	24	23	1	4%
NEIGHBOURS	8	13	-5	-38%
NOISE	9	5	4	80%
PROSTITUTION RELATED ACTIVITY	0	1	-1	-100%
ROWDY OR INCONSIDERATE BEHAV	92	104	-12	-12%
TRESPASS	1	1	0	0%
VEHICLE NUIS & INAPPROP VEH US	13	12	1	8%
Sum:	148	168	-20	-12%



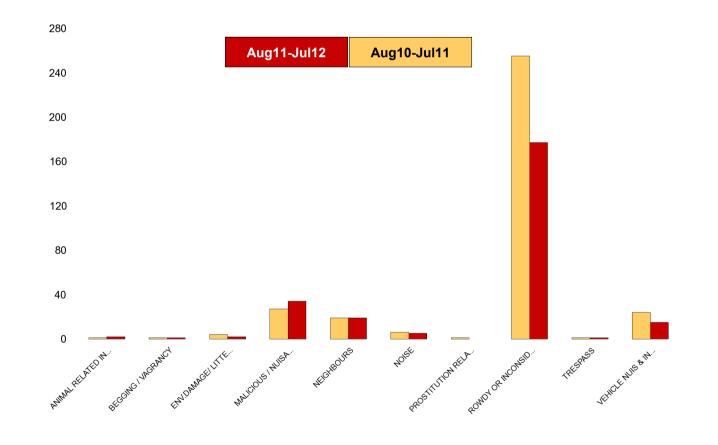
Northfield

NSIR Closing Cat. 1 Desc	No of Incidents (Aug11-Jul12)	No of Incidents (Aug10-Jul11)	+/- Incidents	% Change Incidents
AB VEH NOT STOLEN/OBSTRUCT	0	5	-5	-100%
ANIMAL RELATED INC ANTI-SOCIAL	3	2	1	50%
BEGGING / VAGRANCY	1	1	0	0%
ENV.DAMAGE/ LITTER/ NEEDLES	1	0	1	0%
FIREWORK RELATED INCIDENTS	0	2	-2	-100%
HATE INC (NOT NOTIFIABLE CRIME	0	1	-1	-100%
HOAX CALLS	0	3	-3	-100%
MALICIOUS / NUISANCE COMMS	13	25	-12	-48%
NEIGHBOURS	14	23	-9	-39%
NOISE	9	15	-6	-40%
ROWDY OR INCONSIDERATE BEHAV	156	208	-52	-25%
STREET DRINKING	0	2	-2	-100%
TRESPASS	1	2	-1	-50%
VEHICLE NUIS & INAPPROP VEH US	18	8	10	125%
Sum:	216	297	-81	-27%



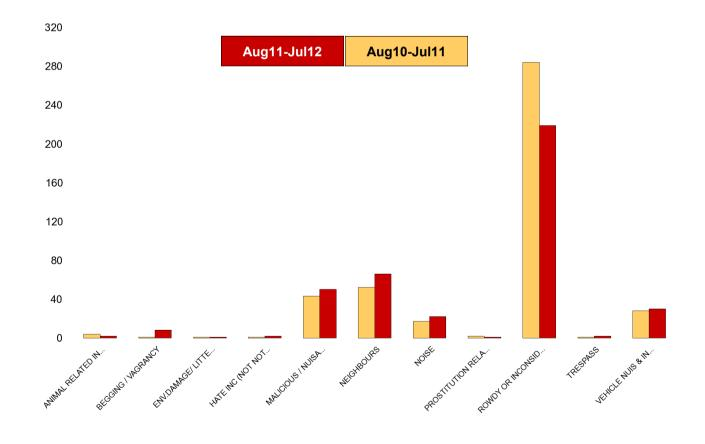
Pipers Hill

NSIR Closing Cat. 1 Desc	No of Incidents (Aug11-Jul12)	No of Incidents (Aug10-Jul11)	+/- Incidents	% Change Incidents
AB VEH NOT STOLEN/OBSTRUCT	0	4	-4	-100%
ANIMAL RELATED INC ANTI-SOCIAL	2	1	1	100%
BEGGING / VAGRANCY	1	1	0	0%
ENV.DAMAGE/ LITTER/ NEEDLES	2	4	-2	-50%
HOAX CALLS	0	4	-4	-100%
MALICIOUS / NUISANCE COMMS	34	27	7	26%
NEIGHBOURS	19	19	0	0%
NOISE	5	6	-1	-17%
PROSTITUTION RELATED ACTIVITY	0	1	-1	-100%
ROWDY OR INCONSIDERATE BEHAV	177	255	-78	-31%
TRESPASS	1	1	0	0%
VEHICLE NUIS & INAPPROP VEH US	15	24	-9	-38%
Sum:	256	347	-91	-26%



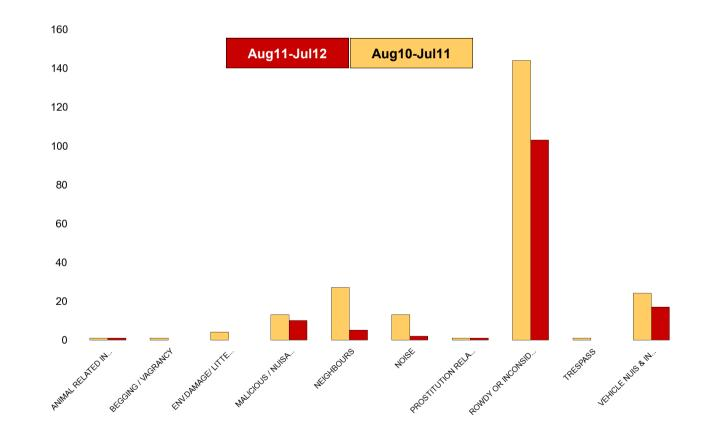
St Michaels and Wicksteed

NSIR Closing Cat. 1 Desc	No of Incidents (Aug11-Jul12)	No of Incidents (Aug10-Jul11)	+/- Incidents	% Change Incidents
AB VEH NOT STOLEN/OBSTRUCT	0	5	-5	-100%
ANIMAL RELATED INC ANTI-SOCIAL	2	4	-2	-50%
BEGGING / VAGRANCY	8	1	7	700%
ENV.DAMAGE/ LITTER/ NEEDLES	1	1	0	0%
FIREWORK RELATED INCIDENTS	0	3	-3	-100%
HATE INC (NOT NOTIFIABLE CRIME	2	1	1	100%
HOAX CALLS	0	4	-4	-100%
MALICIOUS / NUISANCE COMMS	50	43	7	16%
NEIGHBOURS	66	52	14	27%
NOISE	22	17	5	29%
PROSTITUTION RELATED ACTIVITY	1	2	-1	-50%
ROWDY OR INCONSIDERATE BEHAV	219	284	-65	-23%
STREET DRINKING	0	2	-2	-100%
TRESPASS	2	1	1	100%
VEHICLE NUIS & INAPPROP VEH US	30	28	2	7%
Sum:	403	448	-45	-10%



St Peters

NSIR Closing Cat. 1 Desc	No of Incidents (Aug11-Jul12)	No of Incidents (Aug10-Jul11)	+/- Incidents	% Change Incidents
AB VEH NOT STOLEN/OBSTRUCT	0	3	-3	-100%
ANIMAL RELATED INC ANTI-SOCIAL	1	1	0	0%
BEGGING / VAGRANCY	0	1	-1	-100%
ENV.DAMAGE/ LITTER/ NEEDLES	0	4	-4	-100%
HOAX CALLS	0	4	-4	-100%
MALICIOUS / NUISANCE COMMS	10	13	-3	-23%
NEIGHBOURS	5	27	-22	-81%
NOISE	2	13	-11	-85%
PROSTITUTION RELATED ACTIVITY	1	1	0	0%
ROWDY OR INCONSIDERATE BEHAV	103	144	-41	-28%
TRESPASS	0	1	-1	-100%
VEHICLE NUIS & INAPPROP VEH US	17	24	-7	-29%
Sum:	139	236	-97	-41%



William Knibb

NSIR Closing Cat. 1 Desc	No of Incidents (Aug11-Jul12)	No of Incidents (Aug10-Jul11)	+/- Incidents	% Change Incidents
AB VEH NOT STOLEN/OBSTRUCT	0	5	-5	-100%
ANIMAL RELATED INC ANTI-SOCIAL	2	1	1	100%
BEGGING / VAGRANCY	7	10	-3	-30%
ENV.DAMAGE/ LITTER/ NEEDLES	3	4	-1	-25%
FIREWORK RELATED INCIDENTS	0	2	-2	-100%
HATE INC (NOT NOTIFIABLE CRIME	2	2	0	0%
HOAX CALLS	0	17	-17	-100%
MALICIOUS / NUISANCE COMMS	53	51	2	4%
NEIGHBOURS	56	42	14	33%
NOISE	38	33	5	15%
PROSTITUTION RELATED ACTIVITY	1	2	-1	-50%
ROWDY OR INCONSIDERATE BEHAV	576	848	-272	-32%
STREET DRINKING	0	7	-7	-100%
TRESPASS	5	0	5	0%
VEHICLE NUIS & INAPPROP VEH US	14	34	-20	-59%
Sum:	757	1058	-301	-28%

