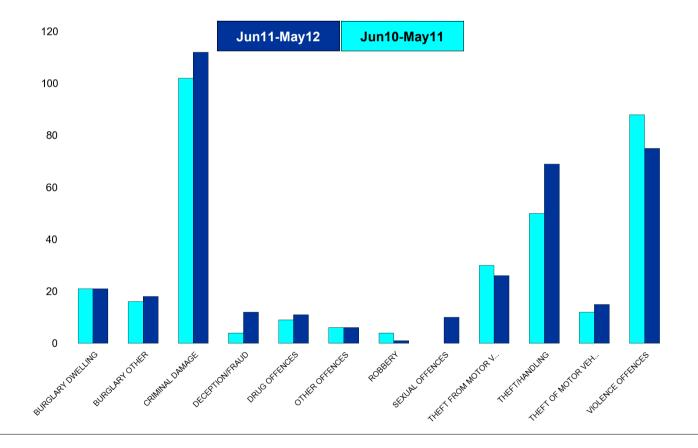
BOXI Report

A6 Towns Forum Report

K006 & K007 Desborough - Crime

HO Group	No of Crimes (Jun11-May12)	No of Crimes (Jun10-May11)	+/- Crime	% Change
BURGLARY DWELLING	21	21	0	0%
BURGLARY OTHER	18	16	2	13%
CRIMINAL DAMAGE	112	102	10	10%
DECEPTION/FRAUD	12	4	8	200%
DRUG OFFENCES	11	9	2	22%
OTHER OFFENCES	6	6	0	0%
ROBBERY	1	4	-3	-75%
SEXUAL OFFENCES	10	0	10	0%
THEFT FROM MOTOR VEHICLES	26	30	-4	-13%
THEFT/HANDLING	69	50	19	38%
THEFT OF MOTOR VEHICLES	15	12	3	25%
VIOLENCE OFFENCES	75	88	-13	-15%
Sum:	376	342	34	10%

No of Cleared Up Crimes	Detection Rate (Past 12 Months)
0	0%
1	6%
23	21%
5	42%
6	55%
5	83%
1	100%
4	40%
1	4%
13	19%
2	13%
33	44%
94	25%



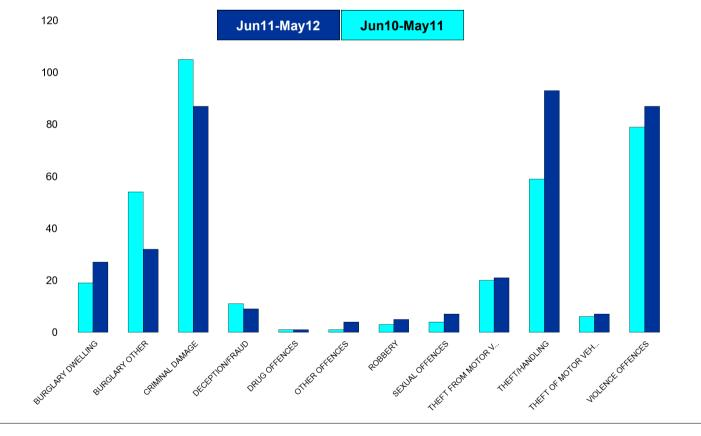
A6 Towns Forum Report

K012 Rothwell - Crime

HO Group	No of Crimes (Jun11-May12)	No of Crimes (Jun10-May11)	+/- Crime	% Change
BURGLARY DWELLING	27	19	8	42%
BURGLARY OTHER	32	54	-22	-41%
CRIMINAL DAMAGE	87	105	-18	-17%
DECEPTION/FRAUD	9	11	-2	-18%
DRUG OFFENCES	1	1	0	0%
OTHER OFFENCES	4	1	3	300%
ROBBERY	5	3	2	67%
SEXUAL OFFENCES	7	4	3	75%
THEFT FROM MOTOR VEHICLES	21	20	1	5%
THEFT/HANDLING	93	59	34	58%
THEFT OF MOTOR VEHICLES	7	6	1	17%
VIOLENCE OFFENCES	87	79	8	10%
Sum:	380	362	18	5%

No of Cleared Up Crimes	Detection Rate (Past 12 Months)
5	19%
2	6%
10	11%
5	56%
0	0%
2	50%
1	20%
1	14%
2	10%
19	20%
1	14%
30	34%
78	21%

Dated: 14 JUN 2012 13:18



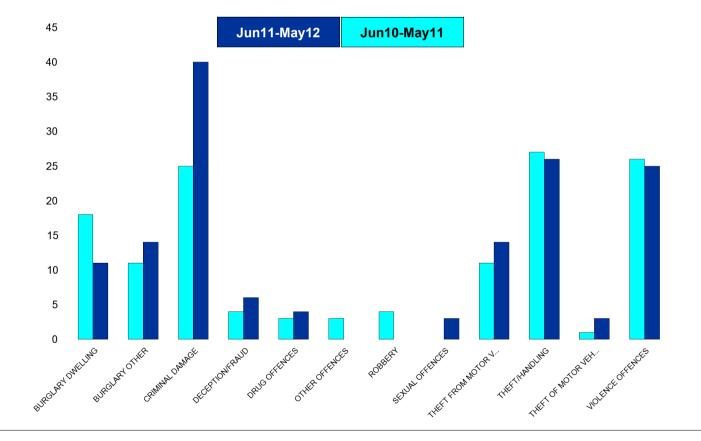
BOXI Report

A6 Towns Forum Report

K003 Barton - Crime

HO Group	No of Crimes (Jun11-May12)	No of Crimes (Jun10-May11)	+/- Crime	% Change
BURGLARY DWELLING	11	18	-7	-39%
BURGLARY OTHER	14	11	3	27%
CRIMINAL DAMAGE	40	25	15	60%
DECEPTION/FRAUD	6	4	2	50%
DRUG OFFENCES	4	3	1	33%
OTHER OFFENCES	0	3	-3	-100%
ROBBERY	0	4	-4	-100%
SEXUAL OFFENCES	3	0	3	0%
THEFT FROM MOTOR VEHICLES	14	11	3	27%
THEFT/HANDLING	26	27	-1	-4%
THEFT OF MOTOR VEHICLES	3	1	2	200%
VIOLENCE OFFENCES	25	26	-1	-4%
Sum:	146	133	13	10%

No of Cleared Up Crimes	Detection Rate (Past 12 Months)
1	9%
1	7%
3	8%
2	33%
4	100%
0	0%
1	0%
0	0%
9	64%
6	23%
0	0%
15	60%
42	29%



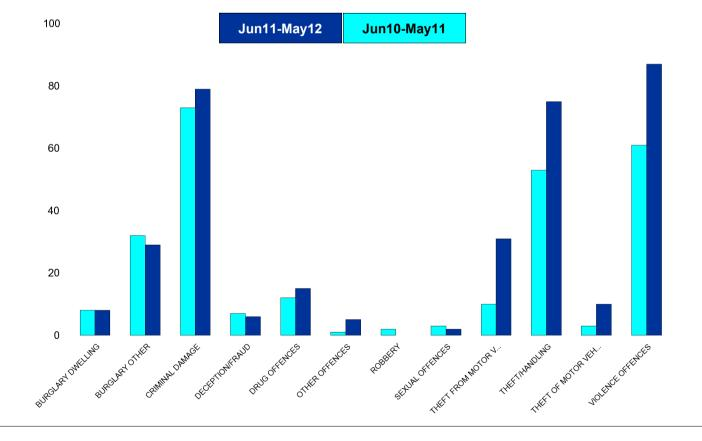
A6 Towns Forum Report

K005 Burton Latimer - Crime

HO Group	No of Crimes (Jun11-May12)	No of Crimes (Jun10-May11)	+/- Crime	% Change
BURGLARY DWELLING	8	8	0	0%
BURGLARY OTHER	29	32	-3	-9%
CRIMINAL DAMAGE	79	73	6	8%
DECEPTION/FRAUD	6	7	-1	-14%
DRUG OFFENCES	15	12	3	25%
OTHER OFFENCES	5	1	4	400%
ROBBERY	0	2	-2	-100%
SEXUAL OFFENCES	2	3	-1	-33%
THEFT FROM MOTOR VEHICLES	31	10	21	210%
THEFT/HANDLING	75	53	22	42%
THEFT OF MOTOR VEHICLES	10	3	7	233%
VIOLENCE OFFENCES	87	61	26	43%
Sum:	347	265	82	31%

No of Cleared Up Crimes	Detection Rate (Past 12 Months)
0	0%
5	17%
15	19%
2	33%
12	80%
4	80%
0	0%
1	50%
1	3%
12	16%
2	20%
38	44%
92	27%

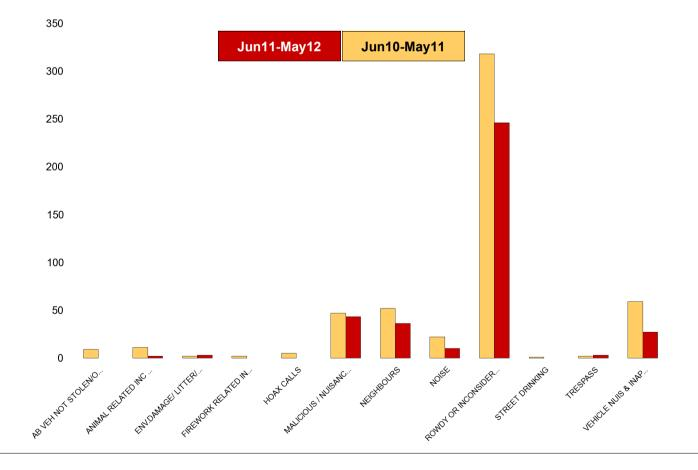
Dated: 14 JUN 2012 13:18



A6 Towns Forum Report

K006 & K007 Desborough ASB

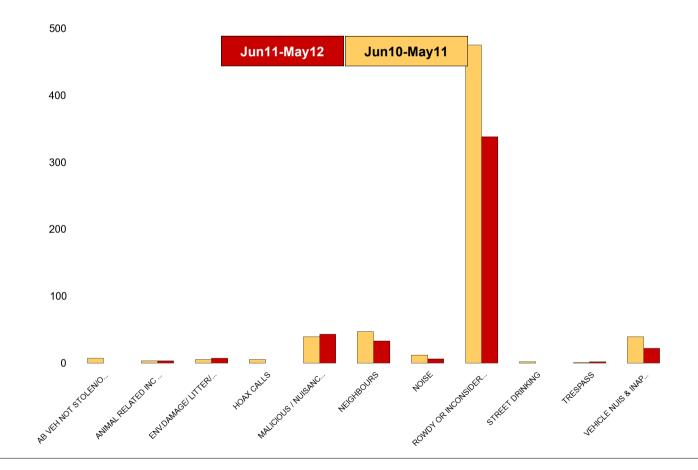
			<u> </u>	
NSIR Closing Cat. 1 Desc	No of Incidents (Jun11-May12)	No of Incidents (Jun10-May11)	+/- Incidents	% Change Incidents
AB VEH NOT STOLEN/OBSTRUCT	0	9	-9	-100%
ANIMAL RELATED INC ANTI-SOCIAL	2	11	-9	-82%
ENV.DAMAGE/ LITTER/ NEEDLES	3	2	1	50%
FIREWORK RELATED INCIDENTS	0	2	-2	-100%
HOAX CALLS	0	5	-5	-100%
MALICIOUS / NUISANCE COMMS	43	47	-4	-9%
NEIGHBOURS	36	52	-16	-31%
NOISE	10	22	-12	-55%
ROWDY OR INCONSIDERATE BEHAV	246	318	-72	-23%
STREET DRINKING	0	1	-1	-100%
TRESPASS	3	2	1	50%
VEHICLE NUIS & INAPPROP VEH US	27	59	-32	-54%
Sum:	370	530	-160	-30%



A6 Towns Forum Report

K012 Rothwell ASB

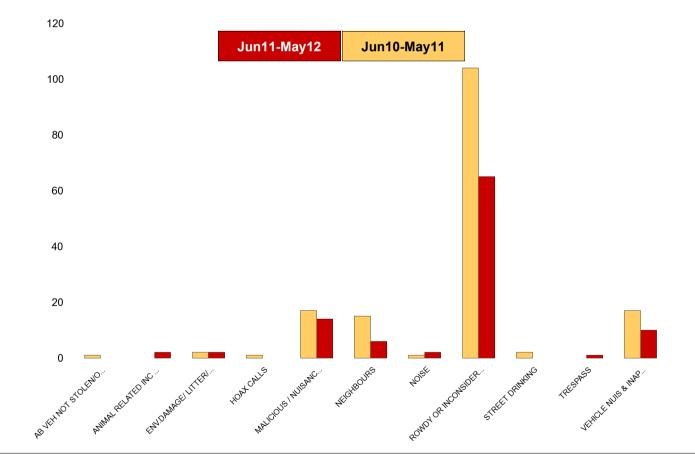
NSIR Closing Cat. 1 Desc	No of Incidents (Jun11-May12)	No of Incidents (Jun10-May11)	+/- Incidents	% Change Incidents
AB VEH NOT STOLEN/OBSTRUCT	0	7	-7	-100%
ANIMAL RELATED INC ANTI-SOCIAL	3	3	0	0%
ENV.DAMAGE/ LITTER/ NEEDLES	7	5	2	40%
HOAX CALLS	0	5	-5	-100%
MALICIOUS / NUISANCE COMMS	43	39	4	10%
NEIGHBOURS	33	47	-14	-30%
NOISE	6	12	-6	-50%
ROWDY OR INCONSIDERATE BEHAV	338	475	-137	-29%
STREET DRINKING	0	2	-2	-100%
TRESPASS	2	1	1	100%
VEHICLE NUIS & INAPPROP VEH US	22	39	-17	-44%
Sum:	454	635	-181	-29%



A6 Towns Forum Report

K003 Barton ASB

NSIR Closing Cat. 1 Desc	No of Incidents (Jun11-May12)	No of Incidents (Jun10-May11)	+/- Incidents	% Change Incidents
AB VEH NOT STOLEN/OBSTRUCT	0	1	-1	-100%
ANIMAL RELATED INC ANTI-SOCIAL	2	0	2	0%
ENV.DAMAGE/ LITTER/ NEEDLES	2	2	0	0%
HOAX CALLS	0	1	-1	-100%
MALICIOUS / NUISANCE COMMS	14	17	-3	-18%
NEIGHBOURS	6	15	-9	-60%
NOISE	2	1	1	100%
ROWDY OR INCONSIDERATE BEHAV	65	104	-39	-38%
STREET DRINKING	0	2	-2	-100%
TRESPASS	1	0	1	0%
VEHICLE NUIS & INAPPROP VEH US	10	17	-7	-41%
Sum:	102	160	-58	-36%



A6 Towns Forum Report

K005 Latimer ASB

NSIR Closing Cat. 1 Desc	No of Incidents (Jun11-May12)	No of Incidents (Jun10-May11)	+/- Incidents	% Change Incidents
AB VEH NOT STOLEN/OBSTRUCT	0	12	-12	-100%
ANIMAL RELATED INC ANTI-SOCIAL	2	3	-1	-33%
BEGGING / VAGRANCY	0	1	-1	-100%
ENV.DAMAGE/ LITTER/ NEEDLES	3	1	2	200%
FIREWORK RELATED INCIDENTS	0	1	-1	-100%
HATE INC (NOT NOTIFIABLE CRIME	0	1	-1	-100%
HOAX CALLS	0	7	-7	-100%
MALICIOUS / NUISANCE COMMS	44	43	1	2%
NEIGHBOURS	41	38	3	8%
NOISE	17	13	4	31%
ROWDY OR INCONSIDERATE BEHAV	147	209	-62	-30%
STREET DRINKING	0	2	-2	-100%
VEHICLE NUIS & INAPPROP VEH US	14	30	-16	-53%
Sum:	268	361	-93	-26%

