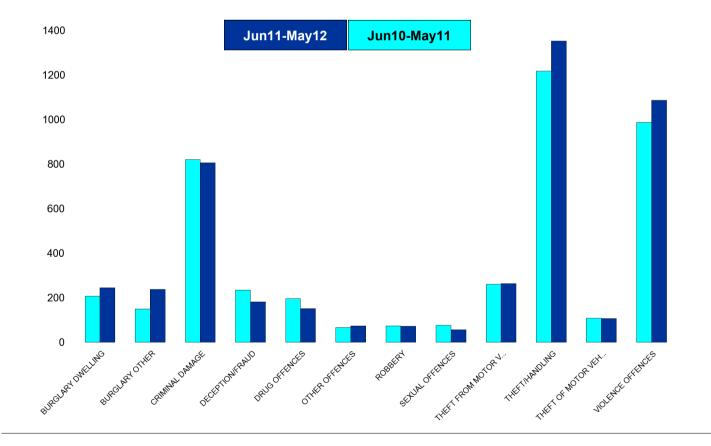
Kettering Town Forum Report

Kettering Town SCT - Crime

| HO Group | No of Crimes (Jun11-May12) | No of Crimes (Jun10-May11) | +/- Crime | % Change |
|---------------------------|-------------------------------|-------------------------------|-----------|----------|
| BURGLARY DWELLING | 245 | 208 | 37 | 18% |
| BURGLARY OTHER | 237 | 150 | 87 | 58% |
| CRIMINAL DAMAGE | 806 | 821 | -15 | -2% |
| DECEPTION/FRAUD | 182 | 235 | -53 | -23% |
| DRUG OFFENCES | 151 | 196 | -45 | -23% |
| OTHER OFFENCES | 73 | 67 | 6 | 9% |
| ROBBERY | 72 | 73 | -1 | -1% |
| SEXUAL OFFENCES | 56 | 76 | -20 | -26% |
| THEFT FROM MOTOR VEHICLES | 263 | 260 | 3 | 1% |
| THEFT/HANDLING | 1353 | 1218 | 135 | 11% |
| THEFT OF MOTOR VEHICLES | 106 | 108 | -2 | -2% |
| VIOLENCE OFFENCES | 1087 | 987 | 100 | 10% |
| Sum: | 4631 | 4399 | 232 | 5% |

| No of Cleared Up Crimes | Detection Rate (Past 12 Months) |
|-------------------------------|--|
| 40 | 16% |
| 15 | 6% |
| 194 | 24% |
| 50 | 27% |
| 140 | 93% |
| 47 | 64% |
| 17 | 24% |
| 22 | 39% |
| 12 | 5% |
| 474 | 35% |
| 26 | 25% |
| 499 | 46% |
| 1536 | 33% |

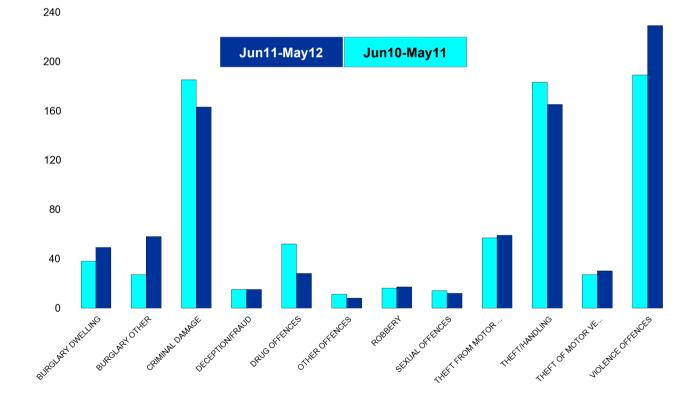


Kettering Town Forum Report

All Saints

| HO Group | No of Crimes (Jun11-May12) | No of Crimes (Jun10-May11) | +/- Crime | % Change |
|---------------------------|-------------------------------|-------------------------------|-----------|----------|
| BURGLARY DWELLING | 49 | 38 | 11 | 29% |
| BURGLARY OTHER | 58 | 27 | 31 | 115% |
| CRIMINAL DAMAGE | 163 | 185 | -22 | -12% |
| DECEPTION/FRAUD | 15 | 15 | 0 | 0% |
| DRUG OFFENCES | 28 | 52 | -24 | -46% |
| OTHER OFFENCES | 8 | 11 | -3 | -27% |
| ROBBERY | 17 | 16 | 1 | 6% |
| SEXUAL OFFENCES | 12 | 14 | -2 | -14% |
| THEFT FROM MOTOR VEHICLES | 59 | 57 | 2 | 4% |
| THEFT/HANDLING | 165 | 183 | -18 | -10% |
| THEFT OF MOTOR VEHICLES | 30 | 27 | 3 | 11% |
| VIOLENCE OFFENCES | 229 | 189 | 40 | 21% |
| Sum: | 833 | 814 | 19 | 2% |

| No of Cleared Up Crimes | Detection Rate (Past 12 Months) |
|-------------------------------|--|
| 15 | 31% |
| 6 | 10% |
| 40 | 25% |
| 4 | 27% |
| 25 | 89% |
| 4 | 50% |
| 4 | 24% |
| 7 | 58% |
| 3 | 5% |
| 49 | 30% |
| 3 | 10% |
| 81 | 35% |
| 241 | 29% |

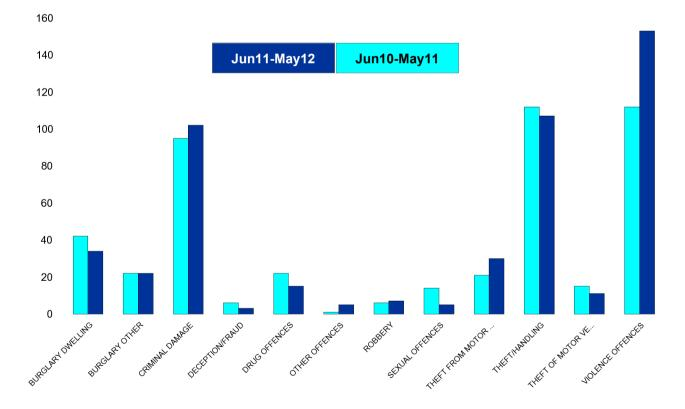


Kettering Town Forum Report

Avondale Grange

| HO Group | No of Crimes (Jun11-May12) | No of Crimes (Jun10-May11) | +/- Crime | % Change |
|---------------------------|-------------------------------|-------------------------------|-----------|----------|
| BURGLARY DWELLING | 34 | 42 | -8 | -19% |
| BURGLARY OTHER | 22 | 22 | 0 | 0% |
| CRIMINAL DAMAGE | 102 | 95 | 7 | 7% |
| DECEPTION/FRAUD | 3 | 6 | -3 | -50% |
| DRUG OFFENCES | 15 | 22 | -7 | -32% |
| OTHER OFFENCES | 5 | 1 | 4 | 400% |
| ROBBERY | 7 | 6 | 1 | 17% |
| SEXUAL OFFENCES | 5 | 14 | -9 | -64% |
| THEFT FROM MOTOR VEHICLES | 30 | 21 | 9 | 43% |
| THEFT/HANDLING | 107 | 112 | -5 | -4% |
| THEFT OF MOTOR VEHICLES | 11 | 15 | -4 | -27% |
| VIOLENCE OFFENCES | 153 | 112 | 41 | 37% |
| Sum: | 494 | 468 | 26 | 6% |

| No of Cleared Up Crimes | Detection Rate (Past 12 Months) |
|-------------------------------|--|
| 5 | 15% |
| 2 | 9% |
| 17 | 17% |
| 0 | 0% |
| 15 | 100% |
| 2 | 40% |
| 2 | 29% |
| 1 | 20% |
| 1 | 3% |
| 31 | 29% |
| 3 | 27% |
| 77 | 50% |
| 156 | 32% |

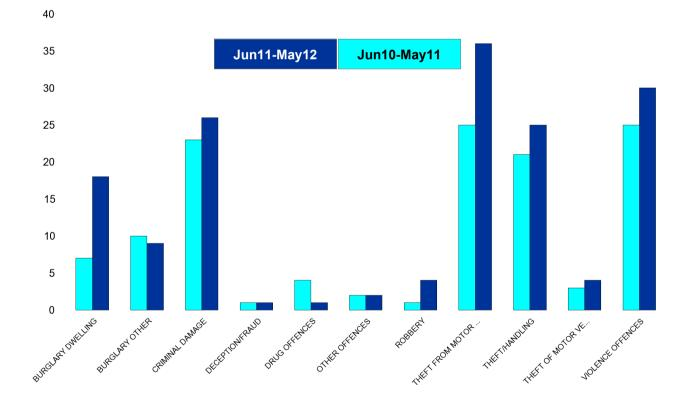


Kettering Town Forum Report

Brambleside

| HO Group | No of Crimes (Jun11-May12) | No of Crimes (Jun10-May11) | +/- Crime | % Change |
|---------------------------|-------------------------------|-------------------------------|-----------|----------|
| BURGLARY DWELLING | 18 | 7 | 11 | 157% |
| BURGLARY OTHER | 9 | 10 | -1 | -10% |
| CRIMINAL DAMAGE | 26 | 23 | 3 | 13% |
| DECEPTION/FRAUD | 1 | 1 | 0 | 0% |
| DRUG OFFENCES | 1 | 4 | -3 | -75% |
| OTHER OFFENCES | 2 | 2 | 0 | 0% |
| ROBBERY | 4 | 1 | 3 | 300% |
| THEFT FROM MOTOR VEHICLES | 36 | 25 | 11 | 44% |
| THEFT/HANDLING | 25 | 21 | 4 | 19% |
| THEFT OF MOTOR VEHICLES | 4 | 3 | 1 | 33% |
| VIOLENCE OFFENCES | 30 | 25 | 5 | 20% |
| Sum: | 156 | 122 | 34 | 28% |

| No of Cleared Up Crimes | Detection Rate (Past 12 Months) |
|-------------------------------|--|
| 0 | 0% |
| 0 | 0% |
| 5 | 19% |
| 0 | 0% |
| 1 | 100% |
| 1 | 50% |
| 1 | 25% |
| 0 | 0% |
| 5 | 20% |
| 0 | 0% |
| 12 | 40% |
| 25 | 16% |

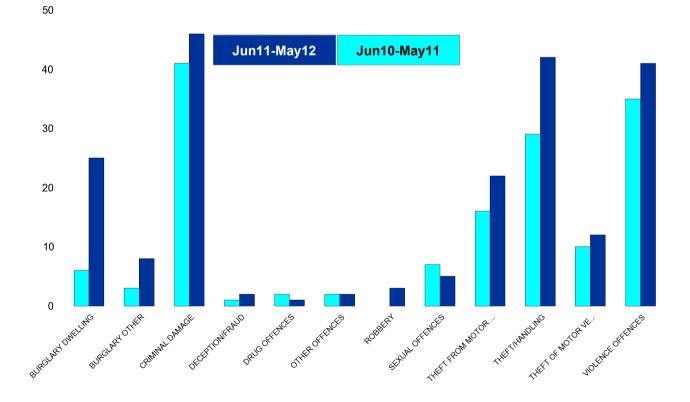


Kettering Town Forum Report

Ise Lodge

| HO Group | No of Crimes (Jun11-May12) | No of Crimes (Jun10-May11) | +/- Crime | % Change |
|---------------------------|-------------------------------|-------------------------------|-----------|----------|
| BURGLARY DWELLING | 25 | 6 | 19 | 317% |
| BURGLARY OTHER | 8 | 3 | 5 | 167% |
| CRIMINAL DAMAGE | 46 | 41 | 5 | 12% |
| DECEPTION/FRAUD | 2 | 1 | 1 | 100% |
| DRUG OFFENCES | 1 | 2 | -1 | -50% |
| OTHER OFFENCES | 2 | 2 | 0 | 0% |
| ROBBERY | 3 | 0 | 3 | 0% |
| SEXUAL OFFENCES | 5 | 7 | -2 | -29% |
| THEFT FROM MOTOR VEHICLES | 22 | 16 | 6 | 38% |
| THEFT/HANDLING | 42 | 29 | 13 | 45% |
| THEFT OF MOTOR VEHICLES | 12 | 10 | 2 | 20% |
| VIOLENCE OFFENCES | 41 | 35 | 6 | 17% |
| Sum: | 209 | 152 | 57 | 38% |

| No of Cleared Up Crimes | Detection Rate (Past 12 Months) |
|-------------------------------|--|
| 0 | 0% |
| 0 | 0% |
| 4 | 9% |
| 0 | 0% |
| 1 | 100% |
| 2 | 100% |
| 0 | 0% |
| 1 | 20% |
| 3 | 14% |
| 9 | 21% |
| 4 | 33% |
| 13 | 32% |
| 37 | 18% |

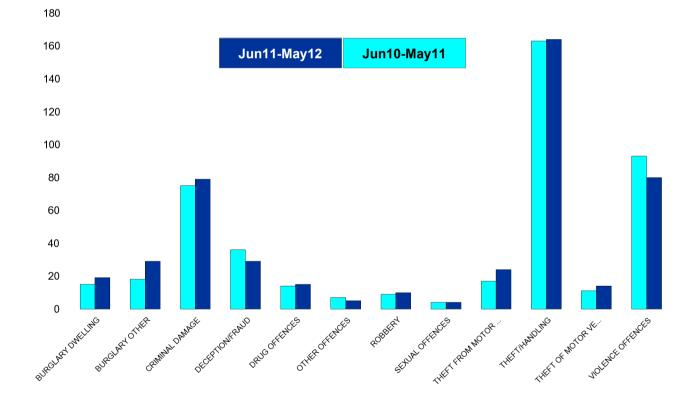


Kettering Town Forum Report

Northfield

| HO Group | No of Crimes (Jun11-May12) | No of Crimes (Jun10-May11) | +/- Crime | % Change |
|---------------------------|-------------------------------|-------------------------------|-----------|----------|
| BURGLARY DWELLING | 19 | 15 | 4 | 27% |
| BURGLARY OTHER | 29 | 18 | 11 | 61% |
| CRIMINAL DAMAGE | 79 | 75 | 4 | 5% |
| DECEPTION/FRAUD | 29 | 36 | -7 | -19% |
| DRUG OFFENCES | 15 | 14 | 1 | 7% |
| OTHER OFFENCES | 5 | 7 | -2 | -29% |
| ROBBERY | 10 | 9 | 1 | 11% |
| SEXUAL OFFENCES | 4 | 4 | 0 | 0% |
| THEFT FROM MOTOR VEHICLES | 24 | 17 | 7 | 41% |
| THEFT/HANDLING | 164 | 163 | 1 | 1% |
| THEFT OF MOTOR VEHICLES | 14 | 11 | 3 | 27% |
| VIOLENCE OFFENCES | 80 | 93 | -13 | -14% |
| Sum: | 472 | 462 | 10 | 2% |

| No of Cleared Up Crimes | Detection Rate (Past 12 Months) |
|-------------------------------|--|
| 1 | 5% |
| 0 | 0% |
| 22 | 28% |
| 4 | 14% |
| 13 | 87% |
| 5 | 100% |
| 5 | 50% |
| 0 | 0% |
| 1 | 4% |
| 84 | 51% |
| 2 | 14% |
| 38 | 48% |
| 175 | 37% |

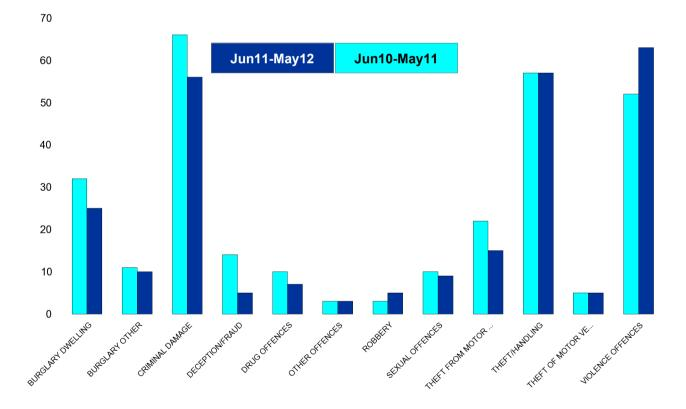


Kettering Town Forum Report

Pipers Hill

| HO Group | No of Crimes (Jun11-May12) | No of Crimes (Jun10-May11) | +/- Crime | % Change |
|---------------------------|-------------------------------|-------------------------------|-----------|----------|
| BURGLARY DWELLING | 25 | 32 | -7 | -22% |
| BURGLARY OTHER | 10 | 11 | -1 | -9% |
| CRIMINAL DAMAGE | 56 | 66 | -10 | -15% |
| DECEPTION/FRAUD | 5 | 14 | -9 | -64% |
| DRUG OFFENCES | 7 | 10 | -3 | -30% |
| OTHER OFFENCES | 3 | 3 | 0 | 0% |
| ROBBERY | 5 | 3 | 2 | 67% |
| SEXUAL OFFENCES | 9 | 10 | -1 | -10% |
| THEFT FROM MOTOR VEHICLES | 15 | 22 | -7 | -32% |
| THEFT/HANDLING | 57 | 57 | 0 | 0% |
| THEFT OF MOTOR VEHICLES | 5 | 5 | 0 | 0% |
| VIOLENCE OFFENCES | 63 | 52 | 11 | 21% |
| Sum: | 260 | 285 | -25 | -9% |

| No of Cleared Up Crimes | Detection Rate (Past 12 Months) |
|-------------------------------|--|
| 7 | 28% |
| 0 | 0% |
| 11 | 20% |
| 0 | 0% |
| 6 | 86% |
| 1 | 33% |
| 0 | 0% |
| 3 | 33% |
| 2 | 13% |
| 14 | 25% |
| 2 | 40% |
| 31 | 49% |
| 77 | 30% |

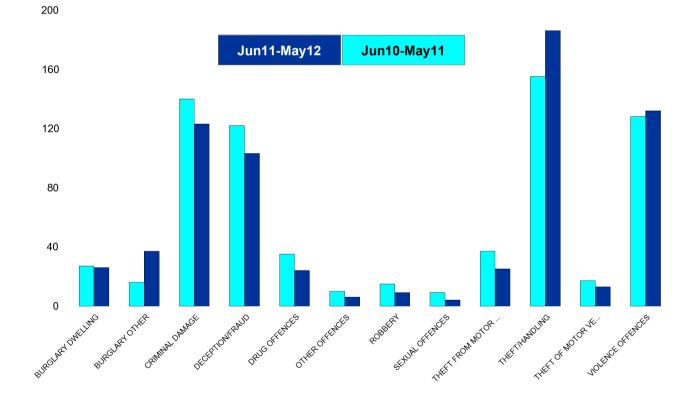


Kettering Town Forum Report

St Michaels and Wicksteed

| HO Group | No of Crimes (Jun11-May12) | No of Crimes (Jun10-May11) | +/- Crime | % Change |
|---------------------------|-------------------------------|-------------------------------|-----------|----------|
| BURGLARY DWELLING | 26 | 27 | -1 | -4% |
| BURGLARY OTHER | 37 | 16 | 21 | 131% |
| CRIMINAL DAMAGE | 123 | 140 | -17 | -12% |
| DECEPTION/FRAUD | 103 | 122 | -19 | -16% |
| DRUG OFFENCES | 24 | 35 | -11 | -31% |
| OTHER OFFENCES | 6 | 10 | -4 | -40% |
| ROBBERY | 9 | 15 | -6 | -40% |
| SEXUAL OFFENCES | 4 | 9 | -5 | -56% |
| THEFT FROM MOTOR VEHICLES | 25 | 37 | -12 | -32% |
| THEFT/HANDLING | 186 | 155 | 31 | 20% |
| THEFT OF MOTOR VEHICLES | 13 | 17 | -4 | -24% |
| VIOLENCE OFFENCES | 132 | 128 | 4 | 3% |
| Sum: | 688 | 711 | -23 | -3% |

| No of Cleared Up Crimes | Detection Rate (Past 12 Months) |
|-------------------------------|--|
| 4 | 15% |
| 1 | 3% |
| 44 | 36% |
| 33 | 32% |
| 20 | 83% |
| 8 | 133% |
| 4 | 44% |
| 1 | 25% |
| 1 | 4% |
| 56 | 30% |
| 4 | 31% |
| 50 | 38% |
| 226 | 33% |



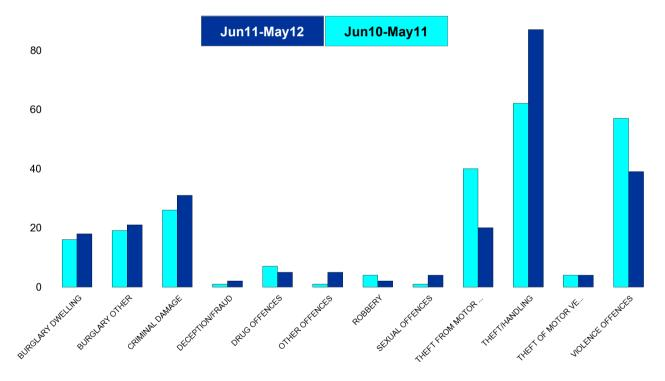
Kettering Town Forum Report

St Peters

| HO Group | No of Crimes (Jun11-May12) | No of Crimes (Jun10-May11) | +/- Crime | % Change |
|---------------------------|-------------------------------|-------------------------------|-----------|----------|
| BURGLARY DWELLING | 18 | 16 | 2 | 13% |
| BURGLARY OTHER | 21 | 19 | 2 | 11% |
| CRIMINAL DAMAGE | 31 | 26 | 5 | 19% |
| DECEPTION/FRAUD | 2 | 1 | 1 | 100% |
| DRUG OFFENCES | 5 | 7 | -2 | -29% |
| OTHER OFFENCES | 5 | 1 | 4 | 400% |
| ROBBERY | 2 | 4 | -2 | -50% |
| SEXUAL OFFENCES | 4 | 1 | 3 | 300% |
| THEFT FROM MOTOR VEHICLES | 20 | 40 | -20 | -50% |
| THEFT/HANDLING | 87 | 62 | 25 | 40% |
| THEFT OF MOTOR VEHICLES | 4 | 4 | 0 | 0% |
| VIOLENCE OFFENCES | 39 | 57 | -18 | -32% |
| Sum: | 238 | 238 | 0 | 0% |

| No of Cleared Up Crimes | Detection Rate (Past 12 Months) |
|-------------------------------|--|
| 0 | 0% |
| 1 | 5% |
| 7 | 23% |
| 0 | 0% |
| 5 | 100% |
| 1 | 20% |
| 0 | 0% |
| 2 | 50% |
| 0 | 0% |
| 16 | 18% |
| 0 | 0% |
| 17 | 44% |
| 49 | 21% |



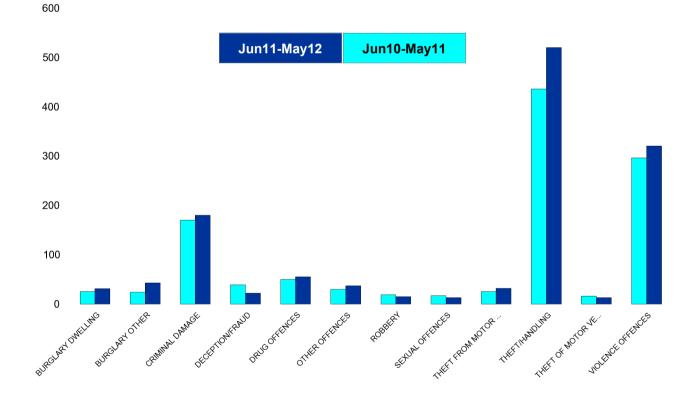


Kettering Town Forum Report

William Knibb

| HO Group | No of Crimes (Jun11-May12) | No of Crimes (Jun10-May11) | +/- Crime | % Change |
|---------------------------|-------------------------------|-------------------------------|-----------|----------|
| BURGLARY DWELLING | 31 | 25 | 6 | 24% |
| BURGLARY OTHER | 43 | 24 | 19 | 79% |
| CRIMINAL DAMAGE | 180 | 170 | 10 | 6% |
| DECEPTION/FRAUD | 22 | 39 | -17 | -44% |
| DRUG OFFENCES | 55 | 50 | 5 | 10% |
| OTHER OFFENCES | 37 | 30 | 7 | 23% |
| ROBBERY | 15 | 19 | -4 | -21% |
| SEXUAL OFFENCES | 13 | 17 | -4 | -24% |
| THEFT FROM MOTOR VEHICLES | 32 | 25 | 7 | 28% |
| THEFT/HANDLING | 520 | 436 | 84 | 19% |
| THEFT OF MOTOR VEHICLES | 13 | 16 | -3 | -19% |
| VIOLENCE OFFENCES | 320 | 296 | 24 | 8% |
| Sum: | 1281 | 1147 | 134 | 12% |

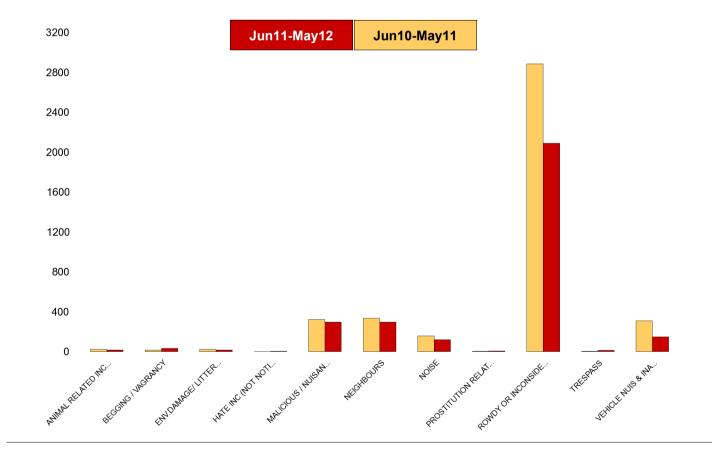
| No of Cleared Up Crimes | Detection Rate (Past 12 Months) |
|-------------------------------|--|
| 8 | 26% |
| 5 | 12% |
| 44 | 24% |
| 9 | 41% |
| 54 | 98% |
| 23 | 62% |
| 1 | 7% |
| 7 | 54% |
| 1 | 3% |
| 210 | 40% |
| 8 | 62% |
| 180 | 56% |
| 550 | 43% |



Kettering Town Forum Report

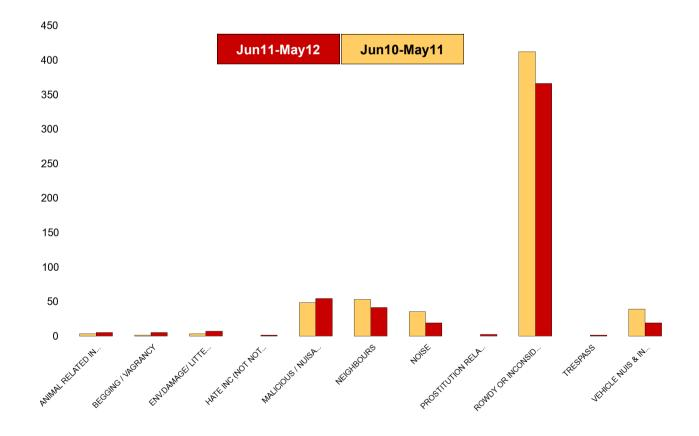
Kettering Town SCT - ASB

| NSIR Closing Cat. 1 Desc | No of Incidents (Jun11-May12) | No of Incidents (Jun10-May11) | +/- Incidents | % Change Incidents |
|--------------------------------|----------------------------------|----------------------------------|---------------|-----------------------|
| AB VEH NOT STOLEN/OBSTRUCT | 0 | 66 | -66 | -100% |
| ANIMAL RELATED INC ANTI-SOCIAL | 19 | 23 | -4 | -17% |
| BEGGING / VAGRANCY | 33 | 17 | 16 | 94% |
| ENV.DAMAGE/ LITTER/ NEEDLES | 17 | 25 | -8 | -32% |
| FIREWORK RELATED INCIDENTS | 0 | 11 | -11 | -100% |
| HATE INC (NOT NOTIFIABLE CRIME | 6 | 2 | 4 | 200% |
| HOAX CALLS | 0 | 77 | -77 | -100% |
| MALICIOUS / NUISANCE COMMS | 296 | 323 | -27 | -8% |
| NEIGHBOURS | 296 | 335 | -39 | -12% |
| NOISE | 119 | 159 | -40 | -25% |
| PROSTITUTION RELATED ACTIVITY | 9 | 5 | 4 | 80% |
| ROWDY OR INCONSIDERATE BEHAV | 2090 | 2889 | -799 | -28% |
| STREET DRINKING | 0 | 19 | -19 | -100% |
| TRESPASS | 13 | 4 | 9 | 225% |
| VEHICLE NUIS & INAPPROP VEH US | 150 | 309 | -159 | -51% |
| Sum: | 3048 | 4264 | -1,216 | -29% |



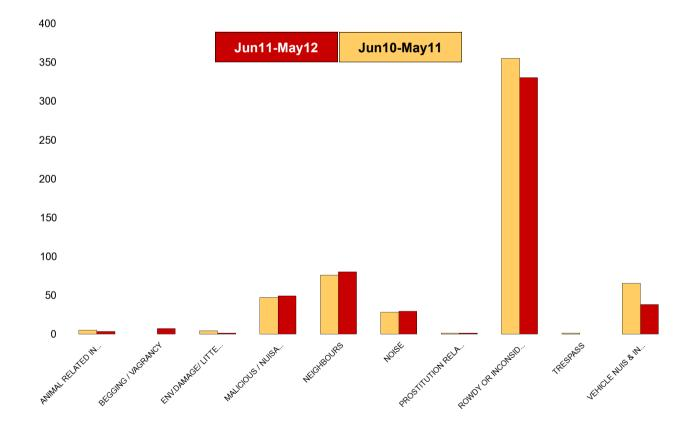
All Saints

| NSIR Closing Cat. 1 Desc | No of Incidents (Jun11-May12) | No of Incidents (Jun10-May11) | +/- Incidents | % Change Incidents |
|--------------------------------|----------------------------------|----------------------------------|---------------|-----------------------|
| AB VEH NOT STOLEN/OBSTRUCT | 0 | 14 | -14 | -100% |
| ANIMAL RELATED INC ANTI-SOCIAL | 5 | 3 | 2 | 67% |
| BEGGING / VAGRANCY | 5 | 1 | 4 | 400% |
| ENV.DAMAGE/ LITTER/ NEEDLES | 7 | 3 | 4 | 133% |
| FIREWORK RELATED INCIDENTS | 0 | 1 | -1 | -100% |
| HATE INC (NOT NOTIFIABLE CRIME | 1 | 0 | 1 | 0% |
| HOAX CALLS | 0 | 8 | -8 | -100% |
| MALICIOUS / NUISANCE COMMS | 54 | 48 | 6 | 13% |
| NEIGHBOURS | 41 | 53 | -12 | -23% |
| NOISE | 19 | 35 | -16 | -46% |
| PROSTITUTION RELATED ACTIVITY | 2 | 0 | 2 | 0% |
| ROWDY OR INCONSIDERATE BEHAV | 366 | 412 | -46 | -11% |
| STREET DRINKING | 0 | 5 | -5 | -100% |
| TRESPASS | 1 | 0 | 1 | 0% |
| VEHICLE NUIS & INAPPROP VEH US | 19 | 39 | -20 | -51% |
| Sum: | 520 | 622 | -102 | -16% |



Avondale Grange

| NSIR Closing Cat. 1 Desc | No of Incidents (Jun11-May12) | No of Incidents (Jun10-May11) | +/- Incidents | % Change Incidents |
|--------------------------------|----------------------------------|----------------------------------|---------------|-----------------------|
| AB VEH NOT STOLEN/OBSTRUCT | 0 | 5 | -5 | -100% |
| ANIMAL RELATED INC ANTI-SOCIAL | 3 | 5 | -2 | -40% |
| BEGGING / VAGRANCY | 7 | 0 | 7 | 0% |
| ENV.DAMAGE/ LITTER/ NEEDLES | 1 | 4 | -3 | -75% |
| HOAX CALLS | 0 | 10 | -10 | -100% |
| MALICIOUS / NUISANCE COMMS | 49 | 47 | 2 | 4% |
| NEIGHBOURS | 80 | 76 | 4 | 5% |
| NOISE | 29 | 28 | 1 | 4% |
| PROSTITUTION RELATED ACTIVITY | 1 | 1 | 0 | 0% |
| ROWDY OR INCONSIDERATE BEHAV | 330 | 355 | -25 | -7% |
| TRESPASS | 0 | 1 | -1 | -100% |
| VEHICLE NUIS & INAPPROP VEH US | 38 | 65 | -27 | -42% |
| Sum: | 538 | 597 | -59 | -10% |



Dated: 14 JUN 2012 13:56

Kettering Town Forum Report

Brambleside

| NSIR Closing Cat. 1 Desc | No of Incidents (Jun11-May12) | No of Incidents (Jun10-May11) | +/- Incidents | % Change Incidents |
|--------------------------------|----------------------------------|----------------------------------|---------------|-----------------------|
| AB VEH NOT STOLEN/OBSTRUCT | 0 | 6 | -6 | -100% |
| ANIMAL RELATED INC ANTI-SOCIAL | 2 | 1 | 1 | 100% |
| ENV.DAMAGE/ LITTER/ NEEDLES | 1 | 2 | -1 | -50% |
| FIREWORK RELATED INCIDENTS | 0 | 2 | -2 | -100% |
| HOAX CALLS | 0 | 2 | -2 | -100% |
| MALICIOUS / NUISANCE COMMS | 21 | 19 | 2 | 11% |
| NEIGHBOURS | 17 | 10 | 7 | 70% |
| NOISE | 4 | 3 | 1 | 33% |
| ROWDY OR INCONSIDERATE BEHAV | 72 | 86 | -14 | -16% |
| STREET DRINKING | 0 | 1 | -1 | -100% |
| VEHICLE NUIS & INAPPROP VEH US | 11 | 25 | -14 | -56% |
| Sum: | 128 | 157 | -29 | -18% |

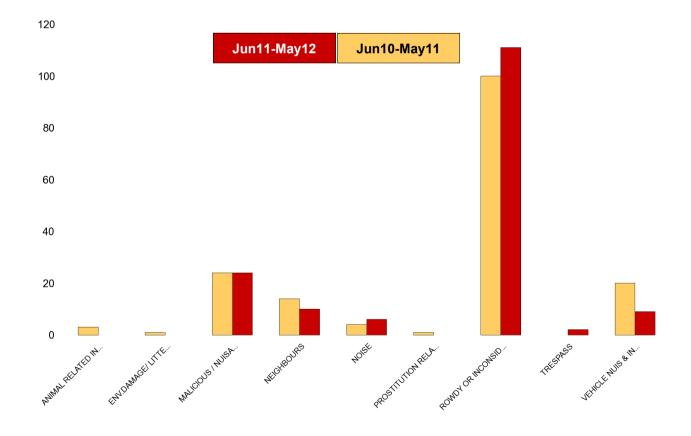


Dated: 14 JUN 2012 13:56

Kettering Town Forum Report

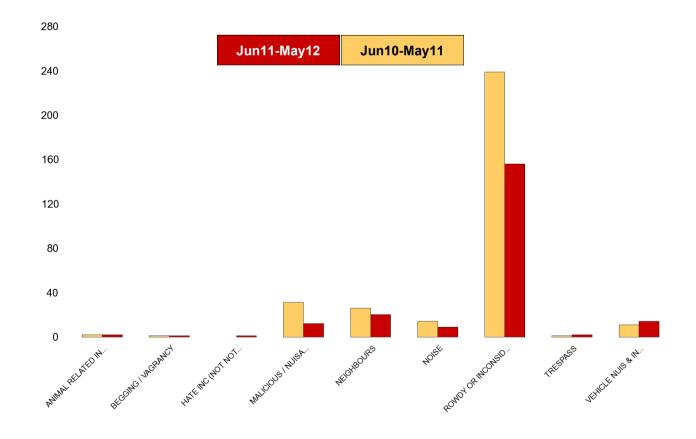
Ise Lodge

| NSIR Closing Cat. 1 Desc | No of Incidents (Jun11-May12) | No of Incidents (Jun10-May11) | +/- Incidents | % Change Incidents |
|--------------------------------|----------------------------------|----------------------------------|---------------|-----------------------|
| AB VEH NOT STOLEN/OBSTRUCT | 0 | 6 | -6 | -100% |
| ANIMAL RELATED INC ANTI-SOCIAL | 0 | 3 | -3 | -100% |
| ENV.DAMAGE/ LITTER/ NEEDLES | 0 | 1 | -1 | -100% |
| FIREWORK RELATED INCIDENTS | 0 | 1 | -1 | -100% |
| HOAX CALLS | 0 | 1 | -1 | -100% |
| MALICIOUS / NUISANCE COMMS | 24 | 24 | 0 | 0% |
| NEIGHBOURS | 10 | 14 | -4 | -29% |
| NOISE | 6 | 4 | 2 | 50% |
| PROSTITUTION RELATED ACTIVITY | 0 | 1 | -1 | -100% |
| ROWDY OR INCONSIDERATE BEHAV | 111 | 100 | 11 | 11% |
| TRESPASS | 2 | 0 | 2 | 0% |
| VEHICLE NUIS & INAPPROP VEH US | 9 | 20 | -11 | -55% |
| Sum: | 162 | 175 | -13 | -7% |



Northfield

| NSIR Closing Cat. 1 Desc | No of Incidents (Jun11-May12) | No of Incidents (Jun10-May11) | +/- Incidents | % Change Incidents |
|--------------------------------|----------------------------------|----------------------------------|---------------|-----------------------|
| AB VEH NOT STOLEN/OBSTRUCT | 0 | 9 | -9 | -100% |
| ANIMAL RELATED INC ANTI-SOCIAL | 2 | 2 | 0 | 0% |
| BEGGING / VAGRANCY | 1 | 1 | 0 | 0% |
| FIREWORK RELATED INCIDENTS | 0 | 2 | -2 | -100% |
| HATE INC (NOT NOTIFIABLE CRIME | 1 | 0 | 1 | 0% |
| HOAX CALLS | 0 | 5 | -5 | -100% |
| MALICIOUS / NUISANCE COMMS | 12 | 31 | -19 | -61% |
| NEIGHBOURS | 20 | 26 | -6 | -23% |
| NOISE | 9 | 14 | -5 | -36% |
| ROWDY OR INCONSIDERATE BEHAV | 156 | 239 | -83 | -35% |
| STREET DRINKING | 0 | 2 | -2 | -100% |
| TRESPASS | 2 | 1 | 1 | 100% |
| VEHICLE NUIS & INAPPROP VEH US | 14 | 11 | 3 | 27% |
| Sum: | 217 | 343 | -126 | -37% |

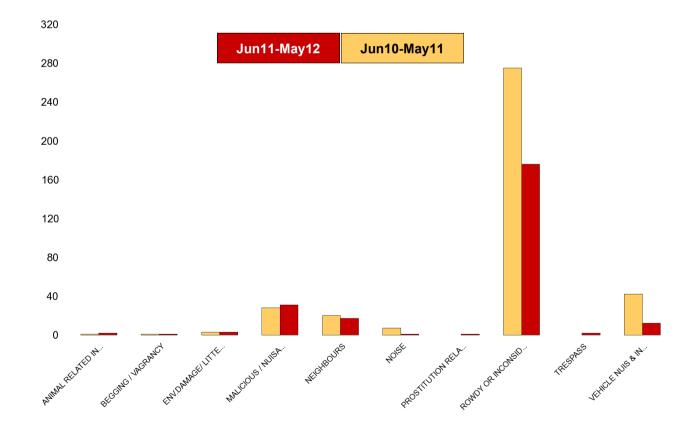


Dated: 14 JUN 2012 13:56

Kettering Town Forum Report

Pipers Hill

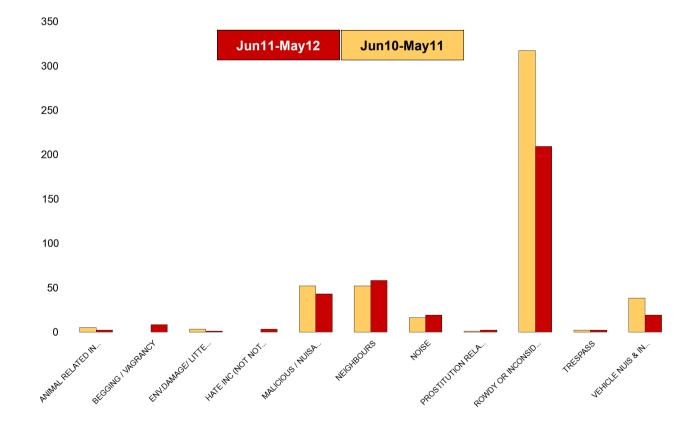
| NSIR Closing Cat. 1 Desc | No of Incidents (Jun11-May12) | No of Incidents (Jun10-May11) | +/- Incidents | % Change Incidents |
|--------------------------------|----------------------------------|----------------------------------|---------------|-----------------------|
| AB VEH NOT STOLEN/OBSTRUCT | 0 | 5 | -5 | -100% |
| ANIMAL RELATED INC ANTI-SOCIAL | 2 | 1 | 1 | 100% |
| BEGGING / VAGRANCY | 1 | 1 | 0 | 0% |
| ENV.DAMAGE/ LITTER/ NEEDLES | 3 | 3 | 0 | 0% |
| HOAX CALLS | 0 | 6 | -6 | -100% |
| MALICIOUS / NUISANCE COMMS | 31 | 28 | 3 | 11% |
| NEIGHBOURS | 17 | 20 | -3 | -15% |
| NOISE | 1 | 7 | -6 | -86% |
| PROSTITUTION RELATED ACTIVITY | 1 | 0 | 1 | 0% |
| ROWDY OR INCONSIDERATE BEHAV | 176 | 275 | -99 | -36% |
| STREET DRINKING | 0 | 1 | -1 | -100% |
| TRESPASS | 2 | 0 | 2 | 0% |
| VEHICLE NUIS & INAPPROP VEH US | 12 | 42 | -30 | -71% |
| Sum: | 246 | 389 | -143 | -37% |



Kettering Town Forum Report

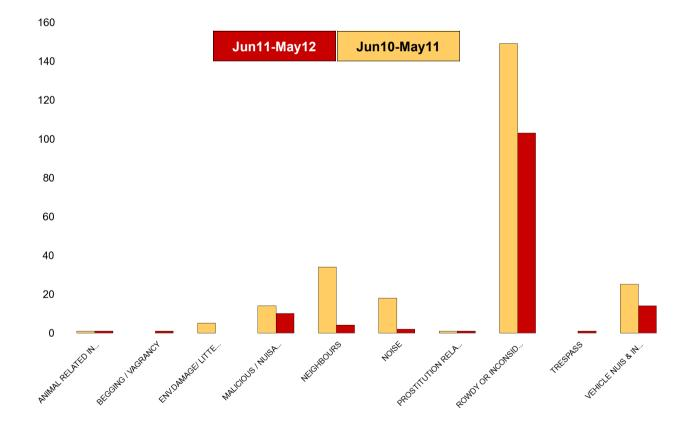
St Michaels and Wicksteed

| NSIR Closing Cat. 1 Desc | No of Incidents (Jun11-May12) | No of Incidents (Jun10-May11) | +/- Incidents | % Change Incidents |
|--------------------------------|----------------------------------|----------------------------------|---------------|-----------------------|
| AB VEH NOT STOLEN/OBSTRUCT | 0 | 8 | -8 | -100% |
| ANIMAL RELATED INC ANTI-SOCIAL | 2 | 5 | -3 | -60% |
| BEGGING / VAGRANCY | 8 | 0 | 8 | 0% |
| ENV.DAMAGE/ LITTER/ NEEDLES | 1 | 3 | -2 | -67% |
| FIREWORK RELATED INCIDENTS | 0 | 3 | -3 | -100% |
| HATE INC (NOT NOTIFIABLE CRIME | 3 | 0 | 3 | 0% |
| HOAX CALLS | 0 | 7 | -7 | -100% |
| MALICIOUS / NUISANCE COMMS | 43 | 52 | -9 | -17% |
| NEIGHBOURS | 58 | 52 | 6 | 12% |
| NOISE | 19 | 16 | 3 | 19% |
| PROSTITUTION RELATED ACTIVITY | 2 | 1 | 1 | 100% |
| ROWDY OR INCONSIDERATE BEHAV | 209 | 317 | -108 | -34% |
| STREET DRINKING | 0 | 2 | -2 | -100% |
| TRESPASS | 2 | 2 | 0 | 0% |
| VEHICLE NUIS & INAPPROP VEH US | 19 | 38 | -19 | -50% |
| Sum: | 366 | 506 | -140 | -28% |



St Peters

| NSIR Closing Cat. 1 Desc | No of Incidents (Jun11-May12) | No of Incidents (Jun10-May11) | +/- Incidents | % Change Incidents |
|--------------------------------|----------------------------------|----------------------------------|---------------|-----------------------|
| AB VEH NOT STOLEN/OBSTRUCT | 0 | 6 | -6 | -100% |
| ANIMAL RELATED INC ANTI-SOCIAL | 1 | 1 | 0 | 0% |
| BEGGING / VAGRANCY | 1 | 0 | 1 | 0% |
| ENV.DAMAGE/ LITTER/ NEEDLES | 0 | 5 | -5 | -100% |
| HOAX CALLS | 0 | 4 | -4 | -100% |
| MALICIOUS / NUISANCE COMMS | 10 | 14 | -4 | -29% |
| NEIGHBOURS | 4 | 34 | -30 | -88% |
| NOISE | 2 | 18 | -16 | -89% |
| PROSTITUTION RELATED ACTIVITY | 1 | 1 | 0 | 0% |
| ROWDY OR INCONSIDERATE BEHAV | 103 | 149 | -46 | -31% |
| TRESPASS | 1 | 0 | 1 | 0% |
| VEHICLE NUIS & INAPPROP VEH US | 14 | 25 | -11 | -44% |
| Sum: | 137 | 257 | -120 | -47% |



Kettering Town Forum Report

William Knibb

| NSIR Closing Cat. 1 Desc | No of Incidents (Jun11-May12) | No of Incidents (Jun10-May11) | +/- Incidents | % Change Incidents |
|--------------------------------|----------------------------------|----------------------------------|---------------|-----------------------|
| AB VEH NOT STOLEN/OBSTRUCT | 0 | 7 | -7 | -100% |
| ANIMAL RELATED INC ANTI-SOCIAL | 2 | 2 | 0 | 0% |
| BEGGING / VAGRANCY | 10 | 14 | -4 | -29% |
| ENV.DAMAGE/ LITTER/ NEEDLES | 4 | 4 | 0 | 0% |
| FIREWORK RELATED INCIDENTS | 0 | 2 | -2 | -100% |
| HATE INC (NOT NOTIFIABLE CRIME | 1 | 2 | -1 | -50% |
| HOAX CALLS | 0 | 34 | -34 | -100% |
| MALICIOUS / NUISANCE COMMS | 52 | 60 | -8 | -13% |
| NEIGHBOURS | 49 | 50 | -1 | -2% |
| NOISE | 30 | 34 | -4 | -12% |
| PROSTITUTION RELATED ACTIVITY | 2 | 1 | 1 | 100% |
| ROWDY OR INCONSIDERATE BEHAV | 567 | 956 | -389 | -41% |
| STREET DRINKING | 0 | 8 | -8 | -100% |
| TRESPASS | 3 | 0 | 3 | 0% |
| VEHICLE NUIS & INAPPROP VEH US | 14 | 44 | -30 | -68% |
| Sum: | 734 | 1218 | -484 | -40% |

