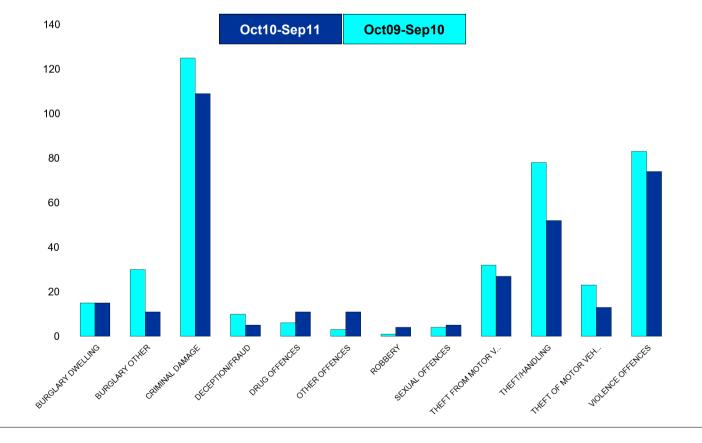
A6 Towns Forum Report

K006 & K007 Desborough - Crime

HO Group	No of Crimes (Oct10-Sep11)	No of Crimes (Oct09-Sep10)	+/- Crime	% Change
BURGLARY DWELLING	15	15	0	0%
BURGLARY OTHER	11	30	-19	-63%
CRIMINAL DAMAGE	109	125	-16	-13%
DECEPTION/FRAUD	5	10	-5	-50%
DRUG OFFENCES	11	6	5	83%
OTHER OFFENCES	11	3	8	267%
ROBBERY	4	1	3	300%
SEXUAL OFFENCES	5	4	1	25%
THEFT FROM MOTOR VEHICLES	27	32	-5	-16%
THEFT/HANDLING	52	78	-26	-33%
THEFT OF MOTOR VEHICLES	13	23	-10	-43%
VIOLENCE OFFENCES	74	83	-9	-11%
Sum:	337	410	-73	-18%

No of Cleared Up Crimes	Detection Rate (Past 12 Months)
0	0%
1	9%
7	6%
0	0%
8	73%
8	73%
0	0%
1	20%
0	0%
6	12%
5	38%
37	50%
73	22%

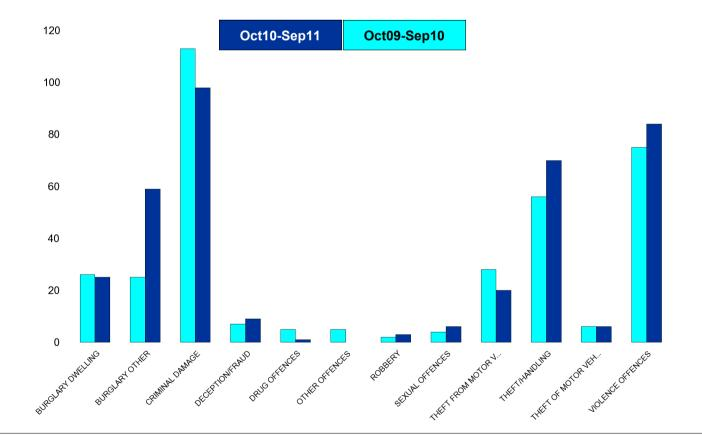


A6 Towns Forum Report

K012 Rothwell - Crime

HO Group	No of Crimes (Oct10-Sep11)	No of Crimes (Oct09-Sep10)	+/- Crime	% Change
BURGLARY DWELLING	25	26	-1	-4%
BURGLARY OTHER	59	25	34	136%
CRIMINAL DAMAGE	98	113	-15	-13%
DECEPTION/FRAUD	9	7	2	29%
DRUG OFFENCES	1	5	-4	-80%
OTHER OFFENCES	0	5	-5	-100%
ROBBERY	3	2	1	50%
SEXUAL OFFENCES	6	4	2	50%
THEFT FROM MOTOR VEHICLES	20	28	-8	-29%
THEFT/HANDLING	70	56	14	25%
THEFT OF MOTOR VEHICLES	6	6	0	0%
VIOLENCE OFFENCES	84	75	9	12%
Sum:	381	352	29	8%

No of Cleared Up Crimes	Detection Rate (Past 12 Months)
6	24%
6	10%
19	19%
2	22%
1	100%
0	0%
0	0%
1	17%
1	5%
13	19%
1	17%
34	40%
84	22%

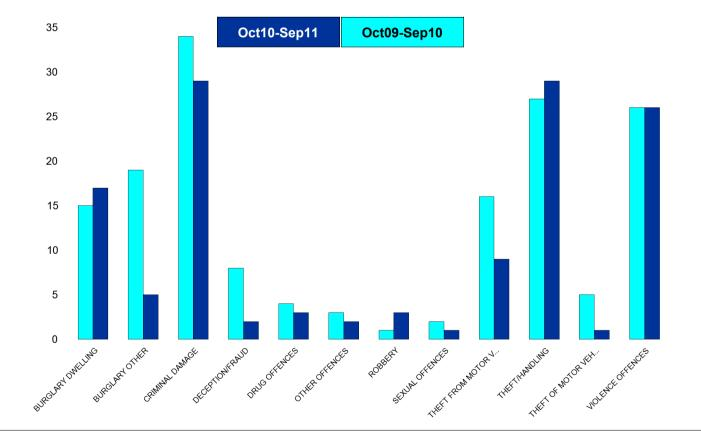


A6 Towns Forum Report

K003 Barton - Crime

HO Group	No of Crimes (Oct10-Sep11)	No of Crimes (Oct09-Sep10)	+/- Crime	% Change
BURGLARY DWELLING	17	15	2	13%
BURGLARY OTHER	5	19	-14	-74%
CRIMINAL DAMAGE	29	34	-5	-15%
DECEPTION/FRAUD	2	8	-6	-75%
DRUG OFFENCES	3	4	-1	-25%
OTHER OFFENCES	2	3	-1	-33%
ROBBERY	3	1	2	200%
SEXUAL OFFENCES	1	2	-1	-50%
THEFT FROM MOTOR VEHICLES	9	16	-7	-44%
THEFT/HANDLING	29	27	2	7%
THEFT OF MOTOR VEHICLES	1	5	-4	-80%
VIOLENCE OFFENCES	26	26	0	0%
Sum:	127	160	-33	-21%

No of Cleared Up Crimes	Detection Rate (Past 12 Months)
3	18%
2	40%
2	7%
2	100%
3	100%
2	100%
1	33%
0	0%
0	0%
5	17%
1	100%
16	62%
37	29%

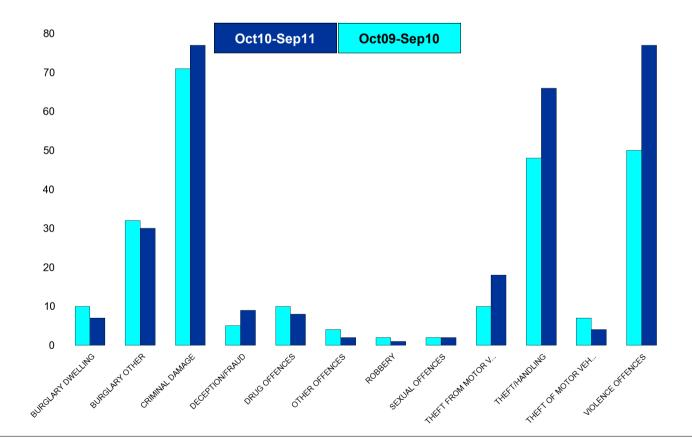


A6 Towns Forum Report

K005 Burton Latimer - Crime

HO Group	No of Crimes (Oct10-Sep11)	No of Crimes (Oct09-Sep10)	+/- Crime	% Change
BURGLARY DWELLING	7	10	-3	-30%
BURGLARY OTHER	30	32	-2	-6%
CRIMINAL DAMAGE	77	71	6	8%
DECEPTION/FRAUD	9	5	4	80%
DRUG OFFENCES	8	10	-2	-20%
OTHER OFFENCES	2	4	-2	-50%
ROBBERY	1	2	-1	-50%
SEXUAL OFFENCES	2	2	0	0%
THEFT FROM MOTOR VEHICLES	18	10	8	80%
THEFT/HANDLING	66	48	18	38%
THEFT OF MOTOR VEHICLES	4	7	-3	-43%
VIOLENCE OFFENCES	77	50	27	54%
Sum:	301	251	50	20%

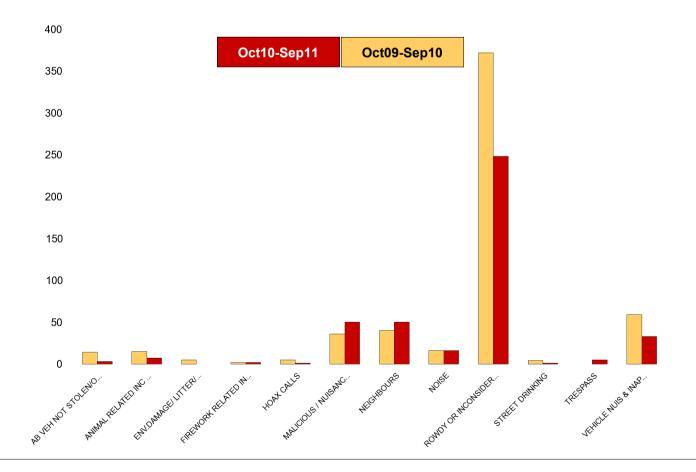
No of Cleared Up Crimes	Detection Rate (Past 12 Months)
0	0%
16	53%
15	19%
3	33%
8	100%
2	100%
1	100%
2	100%
2	11%
6	9%
4	100%
37	48%
96	32%



A6 Towns Forum Report

K006 & K007 Desborough ASB

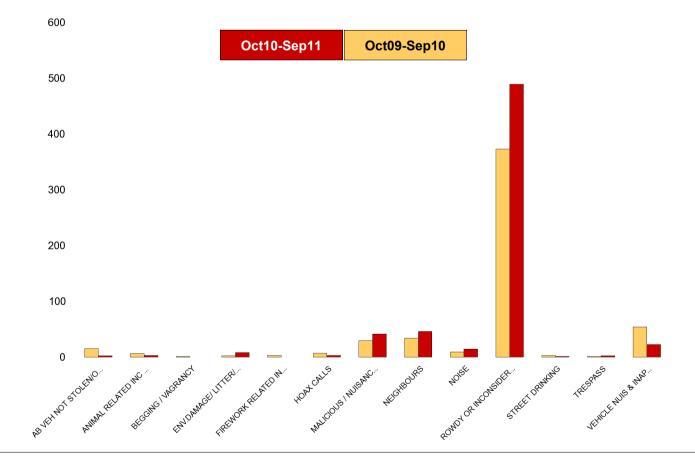
NSIR Closing Cat. 1 Desc	No of Incidents (Oct10-Sep11)	No of Incidents (Oct09-Nov10)	+/- Incidents	% Change Incidents
AB VEH NOT STOLEN/OBSTRUCT	3	14	-11	-79%
ANIMAL RELATED INC ANTI-SOCIAL	7	15	-8	-53%
ENV.DAMAGE/ LITTER/ NEEDLES	0	5	-5	-100%
FIREWORK RELATED INCIDENTS	2	2	0	0%
HOAX CALLS	1	5	-4	-80%
MALICIOUS / NUISANCE COMMS	50	36	14	39%
NEIGHBOURS	50	40	10	25%
NOISE	16	16	0	0%
ROWDY OR INCONSIDERATE BEHAV	248	372	-124	-33%
STREET DRINKING	1	4	-3	-75%
TRESPASS	5	0	5	0%
VEHICLE NUIS & INAPPROP VEH US	33	59	-26	-44%
Sum:	416	568	-152	-27%



A6 Towns Forum Report

K012 Rothwell ASB

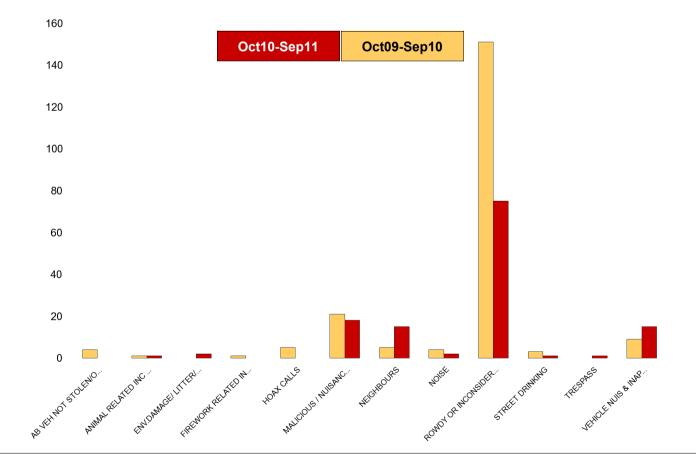
NSIR Closing Cat. 1 Desc	No of Incidents (Oct10-Sep11)	No of Incidents (Oct09-Nov10)	+/- Incidents	% Change Incidents
AB VEH NOT STOLEN/OBSTRUCT	2	15	-13	-87%
ANIMAL RELATED INC ANTI-SOCIAL	3	6	-3	-50%
BEGGING / VAGRANCY	0	1	-1	-100%
ENV.DAMAGE/ LITTER/ NEEDLES	8	2	6	300%
FIREWORK RELATED INCIDENTS	0	3	-3	-100%
HOAX CALLS	3	7	-4	-57%
MALICIOUS / NUISANCE COMMS	41	29	12	41%
NEIGHBOURS	46	34	12	35%
NOISE	14	9	5	56%
ROWDY OR INCONSIDERATE BEHAV	489	373	116	31%
STREET DRINKING	1	3	-2	-67%
TRESPASS	2	1	1	100%
VEHICLE NUIS & INAPPROP VEH US	22	54	-32	-59%
Sum:	631	537	94	18%



A6 Towns Forum Report

K003 Barton ASB

NSIR Closing Cat. 1 Desc	No of Incidents (Oct10-Sep11)	No of Incidents (Oct09-Nov10)	+/- Incidents	% Change Incidents
AB VEH NOT STOLEN/OBSTRUCT	0	4	-4	-100%
ANIMAL RELATED INC ANTI-SOCIAL	1	1	0	0%
ENV.DAMAGE/ LITTER/ NEEDLES	2	0	2	0%
FIREWORK RELATED INCIDENTS	0	1	-1	-100%
HOAX CALLS	0	5	-5	-100%
MALICIOUS / NUISANCE COMMS	18	21	-3	-14%
NEIGHBOURS	15	5	10	200%
NOISE	2	4	-2	-50%
ROWDY OR INCONSIDERATE BEHAV	75	151	-76	-50%
STREET DRINKING	1	3	-2	-67%
TRESPASS	1	0	1	0%
VEHICLE NUIS & INAPPROP VEH US	15	9	6	67%
Sum:	130	204	-74	-36%



A6 Towns Forum Report

K005 Latimer ASB

NSIR Closing Cat. 1 Desc	No of Incidents (Oct10-Sep11)	No of Incidents (Oct09-Nov10)	+/- Incidents	% Change Incidents
AB VEH NOT STOLEN/OBSTRUCT	6	14	-8	-57%
ANIMAL RELATED INC ANTI-SOCIAL	2	4	-2	-50%
BEGGING / VAGRANCY	1	0	1	0%
ENV.DAMAGE/ LITTER/ NEEDLES	4	0	4	0%
FIREWORK RELATED INCIDENTS	1	0	1	0%
HOAX CALLS	6	3	3	100%
MALICIOUS / NUISANCE COMMS	38	43	-5	-12%
NEIGHBOURS	44	29	15	52%
NOISE	16	5	11	220%
ROWDY OR INCONSIDERATE BEHAV	183	225	-42	-19%
STREET DRINKING	2	2	0	0%
VEHICLE NUIS & INAPPROP VEH US	13	43	-30	-70%
Sum:	316	368	-52	-14%

