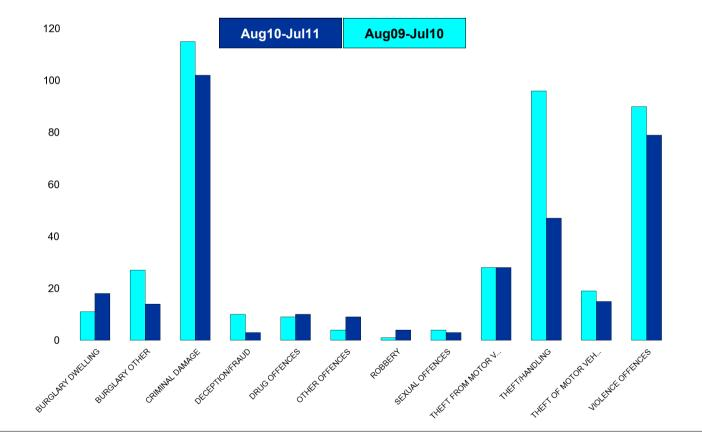
A6 Towns Forum Report

K006 & K007 Desborough - Crime

HO Group	No of Crimes (Aug10-Jul11)	No of Crimes (Aug09-Jul10)	+/- Crime	% Change
BURGLARY DWELLING	18	11	7	64%
BURGLARY OTHER	14	27	-13	-48%
CRIMINAL DAMAGE	102	115	-13	-11%
DECEPTION/FRAUD	3	10	-7	-70%
DRUG OFFENCES	10	9	1	11%
OTHER OFFENCES	9	4	5	125%
ROBBERY	4	1	3	300%
SEXUAL OFFENCES	3	4	-1	-25%
THEFT FROM MOTOR VEHICLES	28	28	0	0%
THEFT/HANDLING	47	96	-49	-51%
THEFT OF MOTOR VEHICLES	15	19	-4	-21%
VIOLENCE OFFENCES	79	90	-11	-12%
Sum:	332	414	-82	-20%

No of Cleared Up Crimes	Detection Rate (Past 12 Months)
0	0%
1	7%
8	8%
1	33%
6	60%
5	56%
0	0%
1	33%
0	0%
7	15%
5	33%
36	46%
70	21%

Dated: 17 AUG 2011 09:30

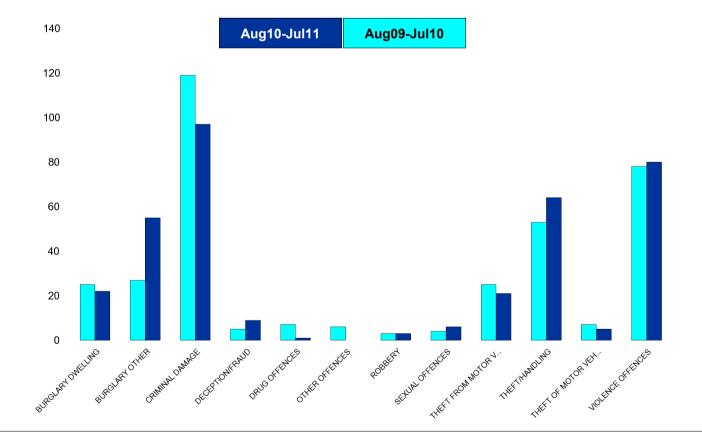


A6 Towns Forum Report

K012 Rothwell - Crime

HO Group	No of Crimes (Aug10-Jul11)	No of Crimes (Aug09-Jul10)	+/- Crime	% Change
BURGLARY DWELLING	22	25	-3	-12%
BURGLARY OTHER	55	27	28	104%
CRIMINAL DAMAGE	97	119	-22	-18%
DECEPTION/FRAUD	9	5	4	80%
DRUG OFFENCES	1	7	-6	-86%
OTHER OFFENCES	0	6	-6	-100%
ROBBERY	3	3	0	0%
SEXUAL OFFENCES	6	4	2	50%
THEFT FROM MOTOR VEHICLES	21	25	-4	-16%
THEFT/HANDLING	64	53	11	21%
THEFT OF MOTOR VEHICLES	5	7	-2	-29%
VIOLENCE OFFENCES	80	78	2	3%
Sum:	363	359	4	1%

No of Cleared Up Crimes	Detection Rate (Past 12 Months)
7	32%
6	11%
23	24%
3	33%
1	100%
0	0%
0	0%
1	17%
0	0%
9	14%
3	60%
35	44%
88	24%



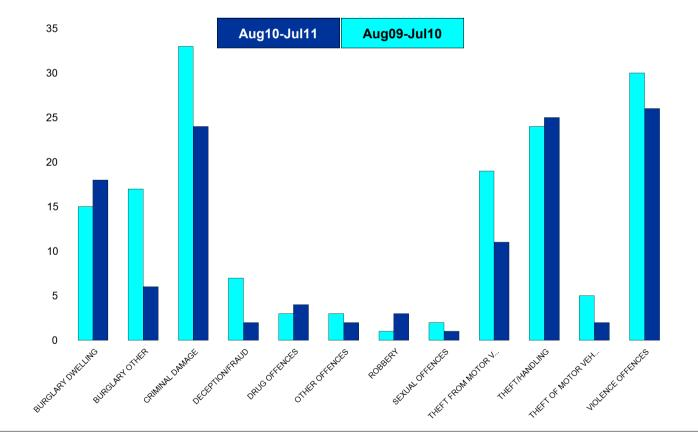
A6 Towns Forum Report

K003 Barton - Crime

HO Group	No of Crimes (Aug10-Jul11)	No of Crimes (Aug09-Jul10)	+/- Crime	% Change
BURGLARY DWELLING	18	15	3	20%
BURGLARY OTHER	6	17	-11	-65%
CRIMINAL DAMAGE	24	33	-9	-27%
DECEPTION/FRAUD	2	7	-5	-71%
DRUG OFFENCES	4	3	1	33%
OTHER OFFENCES	2	3	-1	-33%
ROBBERY	3	1	2	200%
SEXUAL OFFENCES	1	2	-1	-50%
THEFT FROM MOTOR VEHICLES	11	19	-8	-42%
THEFT/HANDLING	25	24	1	4%
THEFT OF MOTOR VEHICLES	2	5	-3	-60%
VIOLENCE OFFENCES	26	30	-4	-13%
Sum:	124	159	-35	-22%

No of Cleared Up Crimes	Detection Rate (Past 12 Months)
3	17%
2	33%
1	4%
2	100%
2	50%
2	100%
1	33%
0	0%
0	0%
4	16%
1	50%
15	58%
33	27%

Dated: 17 AUG 2011 09:30

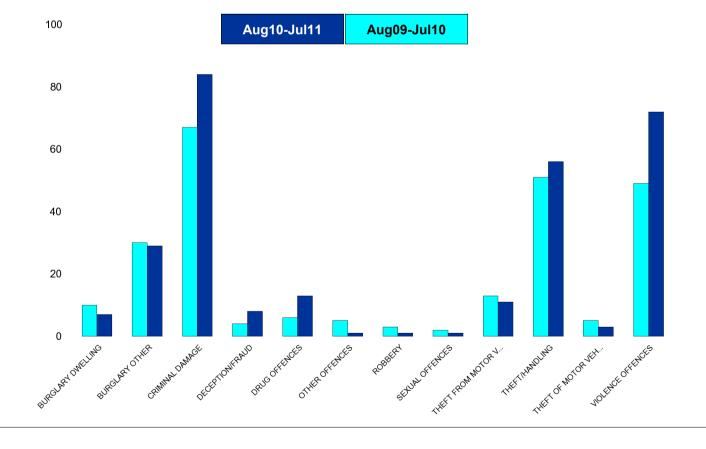


A6 Towns Forum Report

K005 Burton Latimer - Crime

HO Group	No of Crimes (Aug10-Jul11)	No of Crimes (Aug09-Jul10)	+/- Crime	% Change
BURGLARY DWELLING	7	10	-3	-30%
BURGLARY OTHER	29	30	-1	-3%
CRIMINAL DAMAGE	84	67	17	25%
DECEPTION/FRAUD	8	4	4	100%
DRUG OFFENCES	13	6	7	117%
OTHER OFFENCES	1	5	-4	-80%
ROBBERY	1	3	-2	-67%
SEXUAL OFFENCES	1	2	-1	-50%
THEFT FROM MOTOR VEHICLES	11	13	-2	-15%
THEFT/HANDLING	56	51	5	10%
THEFT OF MOTOR VEHICLES	3	5	-2	-40%
VIOLENCE OFFENCES	72	49	23	47%
Sum:	286	245	41	17%

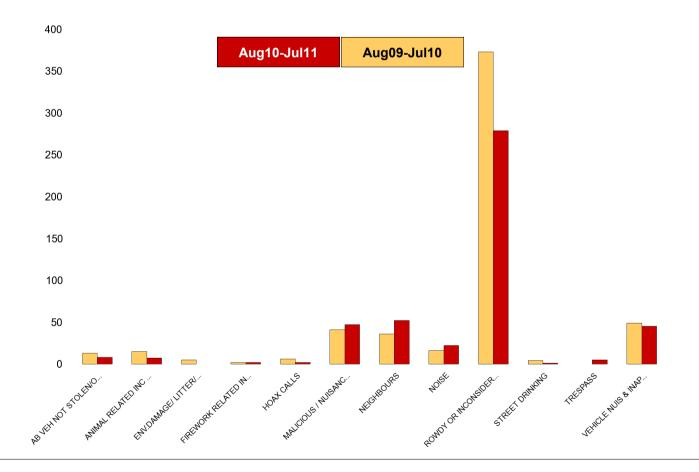
No of Cleared Up Crimes	Detection Rate (Past 12 Months)
0	0%
13	45%
17	20%
3	38%
14	108%
2	200%
1	100%
2	200%
1	9%
7	13%
3	100%
33	46%
96	34%



A6 Towns Forum Report

K006 & K007 Desborough ASB

NSIR Closing Cat. 1 Desc	No of Incidents (Aug10-Jul11)	No of Incidents (Aug09-Jul10)	+/- Incidents	% Change Incidents
AB VEH NOT STOLEN/OBSTRUCT	8	13	-5	-38%
ANIMAL RELATED INC ANTI-SOCIAL	7	15	-8	-53%
ENV.DAMAGE/ LITTER/ NEEDLES	0	5	-5	-100%
FIREWORK RELATED INCIDENTS	2	2	0	0%
HOAX CALLS	2	6	-4	-67%
MALICIOUS / NUISANCE COMMS	47	41	6	15%
NEIGHBOURS	52	36	16	44%
NOISE	22	16	6	38%
ROWDY OR INCONSIDERATE BEHAV	279	373	-94	-25%
STREET DRINKING	1	4	-3	-75%
TRESPASS	5	0	5	0%
VEHICLE NUIS & INAPPROP VEH US	45	49	-4	-8%
Sum:	470	560	-90	-16%

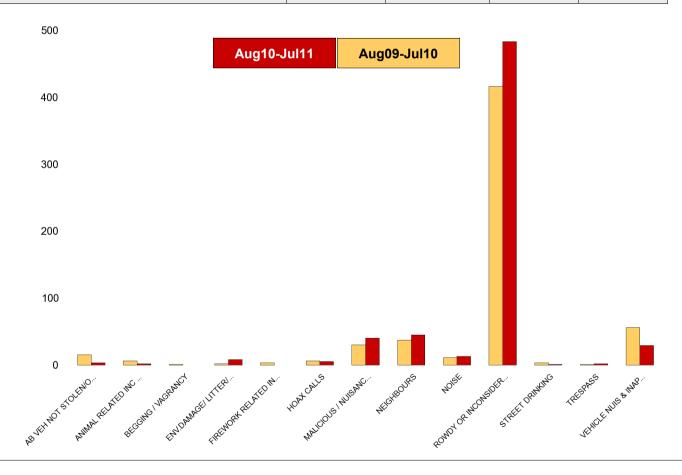


Dated: 17 AUG 2011 09:30

A6 Towns Forum Report

K012 Rothwell ASB

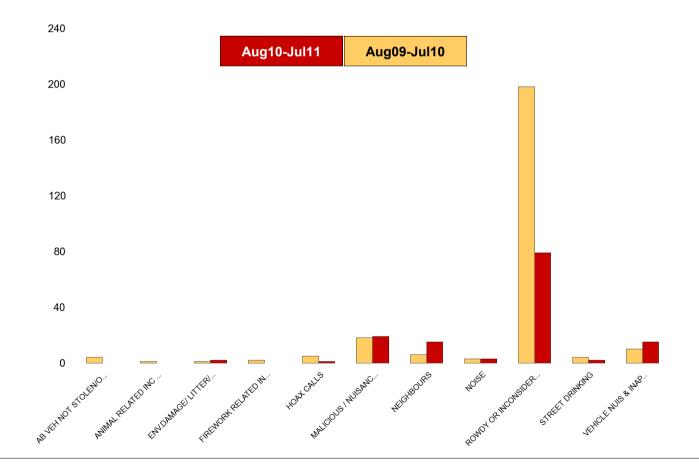
NSIR Closing Cat. 1 Desc	No of Incidents (Aug10-Jul11)	No of Incidents (Aug09-Jul10)	+/- Incidents	% Change Incidents
AB VEH NOT STOLEN/OBSTRUCT	3	15	-12	-80%
ANIMAL RELATED INC ANTI-SOCIAL	2	6	-4	-67%
BEGGING / VAGRANCY	0	1	-1	-100%
ENV.DAMAGE/ LITTER/ NEEDLES	8	2	6	300%
FIREWORK RELATED INCIDENTS	0	3	-3	-100%
HOAX CALLS	5	6	-1	-17%
MALICIOUS / NUISANCE COMMS	40	30	10	33%
NEIGHBOURS	45	37	8	22%
NOISE	13	11	2	18%
ROWDY OR INCONSIDERATE BEHAV	483	416	67	16%
STREET DRINKING	1	3	-2	-67%
TRESPASS	2	1	1	100%
VEHICLE NUIS & INAPPROP VEH US	29	56	-27	-48%
Sum:	631	587	44	7%



A6 Towns Forum Report

K003 Barton ASB

NSIR Closing Cat. 1 Desc	No of Incidents (Aug10-Jul11)	No of Incidents (Aug09-Jul10)	+/- Incidents	% Change Incidents
AB VEH NOT STOLEN/OBSTRUCT	0	4	-4	-100%
ANIMAL RELATED INC ANTI-SOCIAL	0	1	-1	-100%
ENV.DAMAGE/ LITTER/ NEEDLES	2	1	1	100%
FIREWORK RELATED INCIDENTS	0	2	-2	-100%
HOAX CALLS	1	5	-4	-80%
MALICIOUS / NUISANCE COMMS	19	18	1	6%
NEIGHBOURS	15	6	9	150%
NOISE	3	3	0	0%
ROWDY OR INCONSIDERATE BEHAV	79	198	-119	-60%
STREET DRINKING	2	4	-2	-50%
VEHICLE NUIS & INAPPROP VEH US	15	10	5	50%
Sum:	136	252	-116	-46%



A6 Towns Forum Report

K005 Latimer ASB

NSIR Closing Cat. 1 Desc	No of Incidents (Aug10-Jul11)	No of Incidents (Aug09-Jul10)	+/- Incidents	% Change Incidents
AB VEH NOT STOLEN/OBSTRUCT	9	14	-5	-36%
ANIMAL RELATED INC ANTI-SOCIAL	2	4	-2	-50%
BEGGING / VAGRANCY	1	0	1	0%
ENV.DAMAGE/ LITTER/ NEEDLES	1	0	1	0%
FIREWORK RELATED INCIDENTS	1	0	1	0%
HOAX CALLS	7	3	4	133%
MALICIOUS / NUISANCE COMMS	41	37	4	11%
NEIGHBOURS	41	28	13	46%
NOISE	12	7	5	71%
ROWDY OR INCONSIDERATE BEHAV	196	229	-33	-14%
STREET DRINKING	2	2	0	0%
VEHICLE NUIS & INAPPROP VEH US	18	39	-21	-54%
Sum:	331	363	-32	-9%

