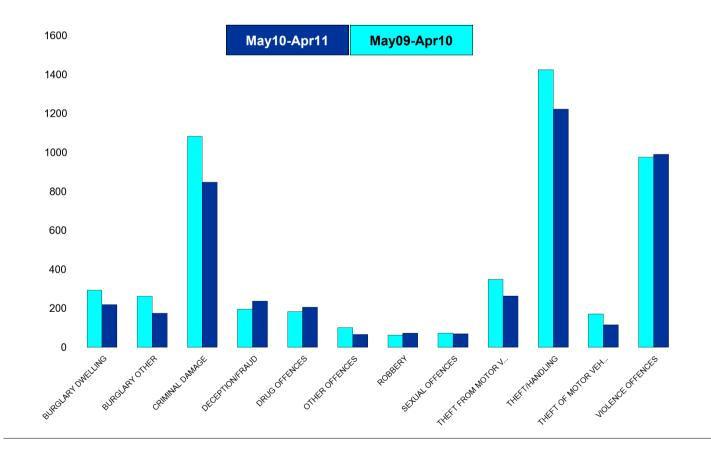
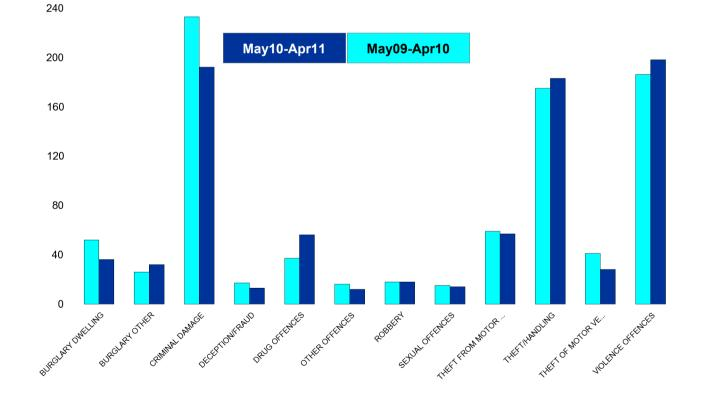
| | <u>Kett</u> | tering Town S | <u>CT - Crime</u> | | | |
|---------------------------|-------------------------------|-------------------------------|-------------------|----------|-------------------------------|--|
| HO Group | No of Crimes (May10-Apr11) | No of Crimes (May09-Apr10) | +/- Crime | % Change | No of Cleared Up Crimes | Detection Rate (Past 12 Months) |
| BURGLARY DWELLING | 219 | 293 | -74 | -25% | 53 | 24% |
| BURGLARY OTHER | 174 | 262 | -88 | -34% | 25 | 14% |
| CRIMINAL DAMAGE | 847 | 1083 | -236 | -22% | 177 | 21% |
| DECEPTION/FRAUD | 237 | 196 | 41 | 21% | 69 | 29% |
| DRUG OFFENCES | 206 | 183 | 23 | 13% | 202 | 98% |
| OTHER OFFENCES | 66 | 100 | -34 | -34% | 55 | 83% |
| ROBBERY | 73 | 63 | 10 | 16% | 19 | 26% |
| SEXUAL OFFENCES | 70 | 72 | -2 | -3% | 38 | 54% |
| THEFT FROM MOTOR VEHICLES | 263 | 349 | -86 | -25% | 46 | 17% |
| THEFT/HANDLING | 1222 | 1425 | -203 | -14% | 433 | 35% |
| THEFT OF MOTOR VEHICLES | 116 | 171 | -55 | -32% | 29 | 25% |
| VIOLENCE OFFENCES | 990 | 975 | 15 | 2% | 407 | 41% |
| Sum: | 4483 | 5172 | -689 | -13% | 1553 | 35% |



Dated: 25 MAY 2011 07:58

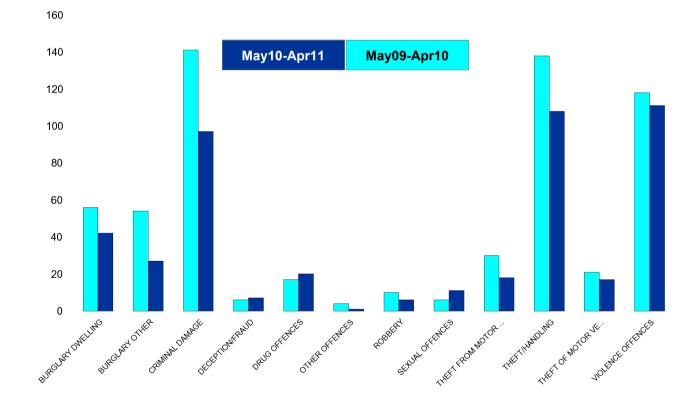
All Saints

| HO Group | No of Crimes (May10-Apr11) | No of Crimes (May09-Apr10) | +/- Crime | % Change | No of Cleared Up Crimes | Detection Rate (Past 12 Months) |
|---------------------------|-------------------------------|-------------------------------|-----------|----------|-------------------------------|--|
| BURGLARY DWELLING | 36 | 52 | -16 | -31% | 7 | 19% |
| BURGLARY OTHER | 32 | 26 | 6 | 23% | 5 | 16% |
| CRIMINAL DAMAGE | 192 | 233 | -41 | -18% | 40 | 21% |
| DECEPTION/FRAUD | 13 | 17 | -4 | -24% | 3 | 23% |
| DRUG OFFENCES | 56 | 37 | 19 | 51% | 54 | 96% |
| OTHER OFFENCES | 12 | 16 | -4 | -25% | 10 | 83% |
| ROBBERY | 18 | 18 | 0 | 0% | 7 | 39% |
| SEXUAL OFFENCES | 14 | 15 | -1 | -7% | 2 | 14% |
| THEFT FROM MOTOR VEHICLES | 57 | 59 | -2 | -3% | 7 | 12% |
| THEFT/HANDLING | 183 | 175 | 8 | 5% | 46 | 25% |
| THEFT OF MOTOR VEHICLES | 28 | 41 | -13 | -32% | 10 | 36% |
| VIOLENCE OFFENCES | 198 | 186 | 12 | 6% | 95 | 48% |
| Sum: | 839 | 875 | -36 | -4% | 286 | 34% |



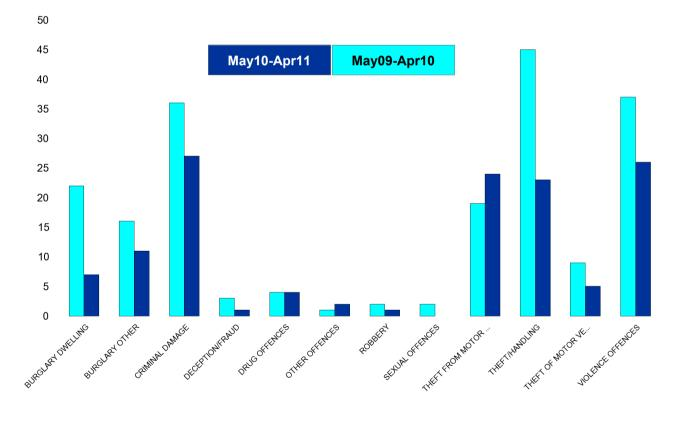
Avondale Grange

| HO Group | No of Crimes (May10-Apr11) | No of Crimes (May09-Apr10) | +/- Crime | % Change | No of Cleared Up Crimes | Detection Rate (Past 12 Months) |
|---------------------------|-------------------------------|-------------------------------|-----------|----------|-------------------------------|--|
| BURGLARY DWELLING | 42 | 56 | -14 | -25% | 8 | 19% |
| BURGLARY OTHER | 27 | 54 | -27 | -50% | 2 | 7% |
| CRIMINAL DAMAGE | 97 | 141 | -44 | -31% | 18 | 19% |
| DECEPTION/FRAUD | 7 | 6 | 1 | 17% | 0 | 0% |
| DRUG OFFENCES | 20 | 17 | 3 | 18% | 19 | 95% |
| OTHER OFFENCES | 1 | 4 | -3 | -75% | 1 | 100% |
| ROBBERY | 6 | 10 | -4 | -40% | 1 | 17% |
| SEXUAL OFFENCES | 11 | 6 | 5 | 83% | 9 | 82% |
| THEFT FROM MOTOR VEHICLES | 18 | 30 | -12 | -40% | 0 | 0% |
| THEFT/HANDLING | 108 | 138 | -30 | -22% | 38 | 35% |
| THEFT OF MOTOR VEHICLES | 17 | 21 | -4 | -19% | 5 | 29% |
| VIOLENCE OFFENCES | 111 | 118 | -7 | -6% | 38 | 34% |
| Sum: | 465 | 601 | -136 | -23% | 139 | 30% |



Brambleside

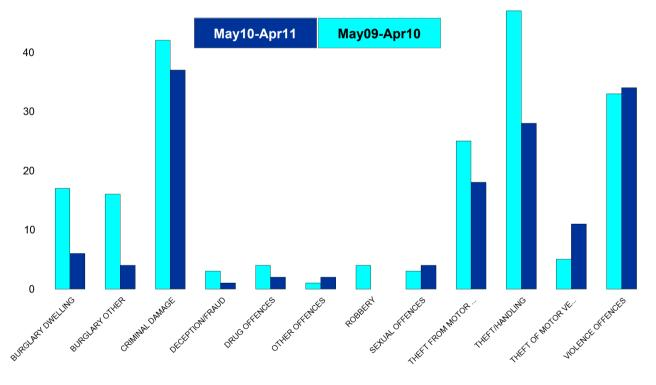
| HO Group | No of Crimes (May10-Apr11) | No of Crimes (May09-Apr10) | +/- Crime | % Change | No of Cleared Up Crimes | Detection Rate (Past 12 Months) |
|---------------------------|-------------------------------|-------------------------------|-----------|----------|-------------------------------|--|
| BURGLARY DWELLING | 7 | 22 | -15 | -68% | 2 | 29% |
| BURGLARY OTHER | 11 | 16 | -5 | -31% | 0 | 0% |
| CRIMINAL DAMAGE | 27 | 36 | -9 | -25% | 2 | 7% |
| DECEPTION/FRAUD | 1 | 3 | -2 | -67% | 0 | 0% |
| DRUG OFFENCES | 4 | 4 | 0 | 0% | 4 | 100% |
| OTHER OFFENCES | 2 | 1 | 1 | 100% | 1 | 50% |
| ROBBERY | 1 | 2 | -1 | -50% | 0 | 0% |
| SEXUAL OFFENCES | 0 | 2 | -2 | -100% | 0 | 0% |
| THEFT FROM MOTOR VEHICLES | 24 | 19 | 5 | 26% | 6 | 25% |
| THEFT/HANDLING | 23 | 45 | -22 | -49% | 3 | 13% |
| THEFT OF MOTOR VEHICLES | 5 | 9 | -4 | -44% | 2 | 40% |
| VIOLENCE OFFENCES | 26 | 37 | -11 | -30% | 8 | 31% |
| Sum: | 131 | 196 | -65 | -33% | 28 | 21% |



Ise Lodge

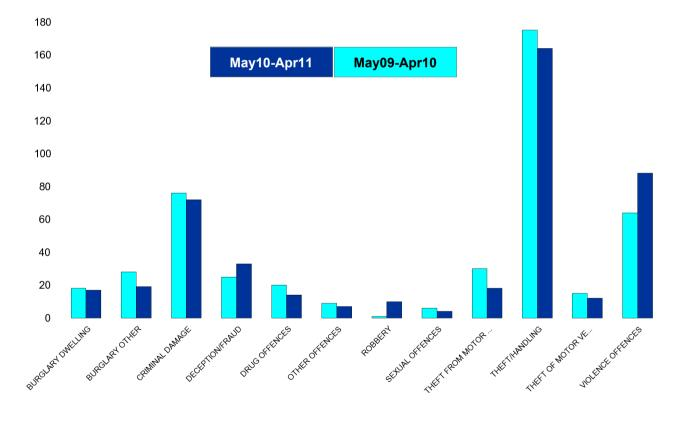
| HO Group | No of Crimes (May10-Apr11) | No of Crimes (May09-Apr10) | +/- Crime | % Change | No of Cleared Up Crimes | Detection Rate (Past 12 Months) |
|---------------------------|-------------------------------|-------------------------------|-----------|----------|-------------------------------|--|
| BURGLARY DWELLING | 6 | 17 | -11 | -65% | 0 | 0% |
| BURGLARY OTHER | 4 | 16 | -12 | -75% | 0 | 0% |
| CRIMINAL DAMAGE | 37 | 42 | -5 | -12% | 6 | 16% |
| DECEPTION/FRAUD | 1 | 3 | -2 | -67% | 0 | 0% |
| DRUG OFFENCES | 2 | 4 | -2 | -50% | 2 | 100% |
| OTHER OFFENCES | 2 | 1 | 1 | 100% | 1 | 50% |
| ROBBERY | 0 | 4 | -4 | -100% | 0 | 0% |
| SEXUAL OFFENCES | 4 | 3 | 1 | 33% | 0 | 0% |
| THEFT FROM MOTOR VEHICLES | 18 | 25 | -7 | -28% | 0 | 0% |
| THEFT/HANDLING | 28 | 47 | -19 | -40% | 9 | 32% |
| THEFT OF MOTOR VEHICLES | 11 | 5 | 6 | 120% | 0 | 0% |
| VIOLENCE OFFENCES | 34 | 33 | 1 | 3% | 12 | 35% |
| Sum: | 147 | 200 | -53 | -27% | 30 | 20% |





Northfield

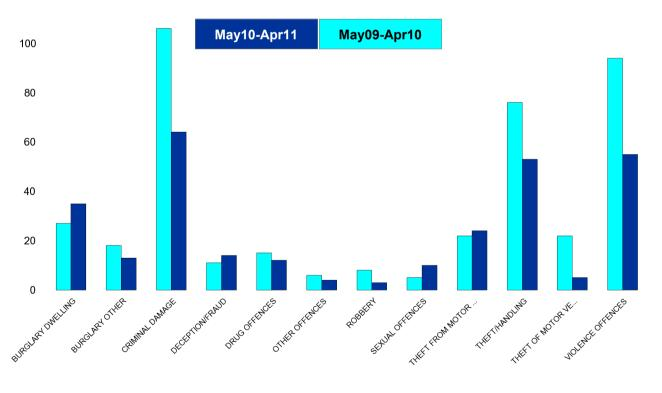
| HO Group | No of Crimes (May10-Apr11) | No of Crimes (May09-Apr10) | +/- Crime | % Change | No of Cleared Up Crimes | Detection Rate (Past 12 Months) |
|---------------------------|-------------------------------|-------------------------------|-----------|----------|-------------------------------|--|
| BURGLARY DWELLING | 17 | 18 | -1 | -6% | 4 | 24% |
| BURGLARY OTHER | 19 | 28 | -9 | -32% | 4 | 21% |
| CRIMINAL DAMAGE | 72 | 76 | -4 | -5% | 12 | 17% |
| DECEPTION/FRAUD | 33 | 25 | 8 | 32% | 6 | 18% |
| DRUG OFFENCES | 14 | 20 | -6 | -30% | 13 | 93% |
| OTHER OFFENCES | 7 | 9 | -2 | -22% | 5 | 71% |
| ROBBERY | 10 | 1 | 9 | 900% | 2 | 20% |
| SEXUAL OFFENCES | 4 | 6 | -2 | -33% | 2 | 50% |
| THEFT FROM MOTOR VEHICLES | 18 | 30 | -12 | -40% | 0 | 0% |
| THEFT/HANDLING | 164 | 175 | -11 | -6% | 81 | 49% |
| THEFT OF MOTOR VEHICLES | 12 | 15 | -3 | -20% | 3 | 25% |
| VIOLENCE OFFENCES | 88 | 64 | 24 | 38% | 33 | 38% |
| Sum: | 458 | 467 | -9 | -2% | 165 | 36% |



Pipers Hill

| HO Group | No of Crimes (May10-Apr11) | No of Crimes (May09-Apr10) | +/- Crime | % Change | No of Cleared Up Crimes | Detection Rate (Past 12 Months) |
|---------------------------|-------------------------------|-------------------------------|-----------|----------|-------------------------------|--|
| BURGLARY DWELLING | 35 | 27 | 8 | 30% | 11 | 31% |
| BURGLARY OTHER | 13 | 18 | -5 | -28% | 1 | 8% |
| CRIMINAL DAMAGE | 64 | 106 | -42 | -40% | 8 | 13% |
| DECEPTION/FRAUD | 14 | 11 | 3 | 27% | 2 | 14% |
| DRUG OFFENCES | 12 | 15 | -3 | -20% | 11 | 92% |
| OTHER OFFENCES | 4 | 6 | -2 | -33% | 4 | 100% |
| ROBBERY | 3 | 8 | -5 | -63% | 1 | 33% |
| SEXUAL OFFENCES | 10 | 5 | 5 | 100% | 7 | 70% |
| THEFT FROM MOTOR VEHICLES | 24 | 22 | 2 | 9% | 2 | 8% |
| THEFT/HANDLING | 53 | 76 | -23 | -30% | 11 | 21% |
| THEFT OF MOTOR VEHICLES | 5 | 22 | -17 | -77% | 1 | 20% |
| VIOLENCE OFFENCES | 55 | 94 | -39 | -41% | 22 | 40% |
| Sum: | 292 | 410 | -118 | -29% | 81 | 28% |

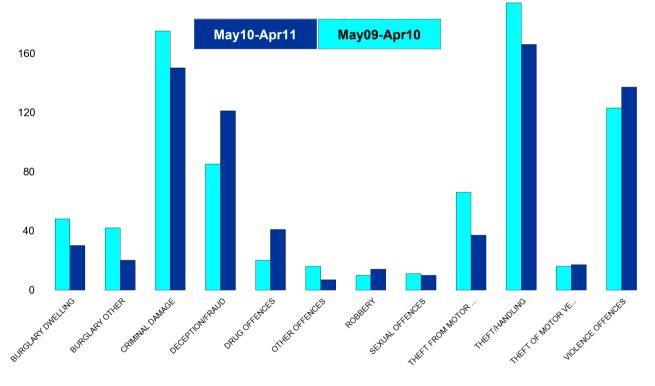
120



St Michaels and Wicksteed

| HO Group | No of Crimes (May10-Apr11) | No of Crimes (May09-Apr10) | +/- Crime | % Change | No of Cleared Up Crimes | Detection Rate (Past 12 Months) |
|---------------------------|-------------------------------|-------------------------------|-----------|----------|-------------------------------|--|
| BURGLARY DWELLING | 30 | 48 | -18 | -38% | 6 | 20% |
| BURGLARY OTHER | 20 | 42 | -22 | -52% | 5 | 25% |
| CRIMINAL DAMAGE | 150 | 175 | -25 | -14% | 34 | 23% |
| DECEPTION/FRAUD | 121 | 85 | 36 | 42% | 24 | 20% |
| DRUG OFFENCES | 41 | 20 | 21 | 105% | 38 | 93% |
| OTHER OFFENCES | 7 | 16 | -9 | -56% | 5 | 71% |
| ROBBERY | 14 | 10 | 4 | 40% | 4 | 29% |
| SEXUAL OFFENCES | 10 | 11 | -1 | -9% | 8 | 80% |
| THEFT FROM MOTOR VEHICLES | 37 | 66 | -29 | -44% | 18 | 49% |
| THEFT/HANDLING | 166 | 194 | -28 | -14% | 45 | 27% |
| THEFT OF MOTOR VEHICLES | 17 | 16 | 1 | 6% | 3 | 18% |
| VIOLENCE OFFENCES | 137 | 123 | 14 | 11% | 51 | 37% |
| Sum: | 750 | 806 | -56 | -7% | 241 | 32% |

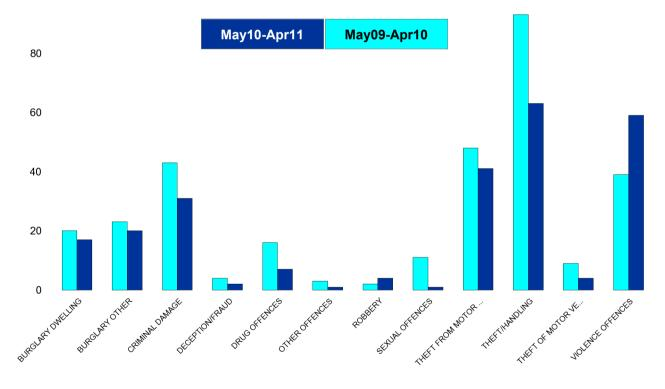




St Peters

| HO Group | No of Crimes (May10-Apr11) | No of Crimes (May09-Apr10) | +/- Crime | % Change | No of Cleared Up Crimes | Detection Rate (Past 12 Months) |
|---------------------------|-------------------------------|-------------------------------|-----------|----------|-------------------------------|--|
| BURGLARY DWELLING | 17 | 20 | -3 | -15% | 1 | 6% |
| BURGLARY OTHER | 20 | 23 | -3 | -13% | 3 | 15% |
| CRIMINAL DAMAGE | 31 | 43 | -12 | -28% | 9 | 29% |
| DECEPTION/FRAUD | 2 | 4 | -2 | -50% | 0 | 0% |
| DRUG OFFENCES | 7 | 16 | -9 | -56% | 8 | 114% |
| OTHER OFFENCES | 1 | 3 | -2 | -67% | 1 | 100% |
| ROBBERY | 4 | 2 | 2 | 100% | 3 | 75% |
| SEXUAL OFFENCES | 1 | 11 | -10 | -91% | 4 | 400% |
| THEFT FROM MOTOR VEHICLES | 41 | 48 | -7 | -15% | 5 | 12% |
| THEFT/HANDLING | 63 | 93 | -30 | -32% | 8 | 13% |
| THEFT OF MOTOR VEHICLES | 4 | 9 | -5 | -56% | 1 | 25% |
| VIOLENCE OFFENCES | 59 | 39 | 20 | 51% | 26 | 44% |
| Sum: | 250 | 311 | -61 | -20% | 69 | 28% |

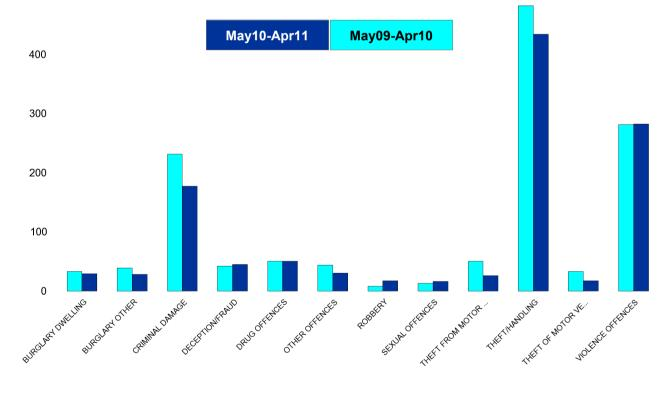
100




William Knibb

| HO Group | No of Crimes (May10-Apr11) | No of Crimes (May09-Apr10) | +/- Crime | % Change | No of Cleared Up Crimes | Detection Rate (Past 12 Months) |
|---------------------------|-------------------------------|-------------------------------|-----------|----------|-------------------------------|--|
| BURGLARY DWELLING | 29 | 33 | -4 | -12% | 14 | 48% |
| BURGLARY OTHER | 28 | 39 | -11 | -28% | 5 | 18% |
| CRIMINAL DAMAGE | 177 | 231 | -54 | -23% | 48 | 27% |
| DECEPTION/FRAUD | 45 | 42 | 3 | 7% | 34 | 76% |
| DRUG OFFENCES | 50 | 50 | 0 | 0% | 53 | 106% |
| OTHER OFFENCES | 30 | 44 | -14 | -32% | 27 | 90% |
| ROBBERY | 17 | 8 | 9 | 113% | 1 | 6% |
| SEXUAL OFFENCES | 16 | 13 | 3 | 23% | 6 | 38% |
| THEFT FROM MOTOR VEHICLES | 26 | 50 | -24 | -48% | 8 | 31% |
| THEFT/HANDLING | 434 | 482 | -48 | -10% | 192 | 44% |
| THEFT OF MOTOR VEHICLES | 17 | 33 | -16 | -48% | 4 | 24% |
| VIOLENCE OFFENCES | 282 | 281 | 1 | 0% | 122 | 43% |
| Sum: | 1151 | 1306 | -155 | -12% | 514 | 45% |

500

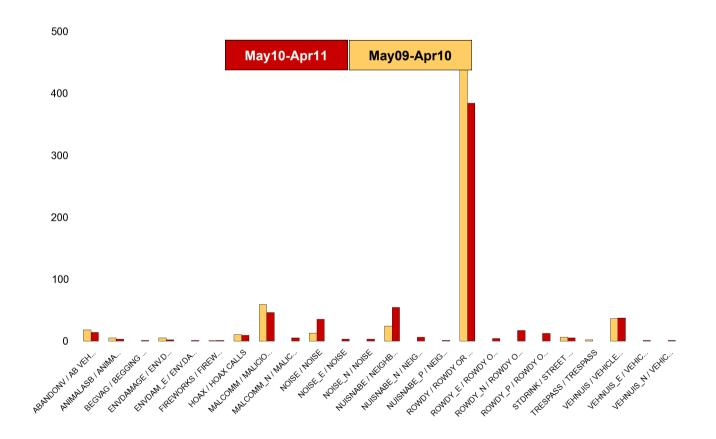


| | <u>Kettering Town SCT - ASB</u> | | | | | | | |
|--------------------------------|----------------------------------|----------------------------------|---------------|-----------------------|--|--|--|--|
| NSIR Closing Cat. 1 Desc | No of Incidents (May10-Apr11) | No of Incidents (May09-Apr10) | +/- Incidents | % Change Incidents | | | | |
| AB VEH NOT STOLEN/OBSTRUCT | 74 | 106 | -32 | -30% | | | | |
| ANIMAL RELATED INC ANTI-SOCIAL | 25 | 38 | -13 | -34% | | | | |
| BEGGING / VAGRANCY | 16 | 27 | -11 | -41% | | | | |
| ENV.DAMAGE/ LITTER/ NEEDLES | 26 | 17 | 9 | 53% | | | | |
| FIREWORK RELATED INCIDENTS | 11 | 7 | 4 | 57% | | | | |
| HATE INC (NOT NOTIFIABLE CRIME | 2 | 0 | 2 | 0% | | | | |
| HOAX CALLS | 83 | 89 | -6 | -7% | | | | |
| MALICIOUS / NUISANCE COMMS | 320 | 370 | -50 | -14% | | | | |
| NEIGHBOURS | 328 | 257 | 71 | 28% | | | | |
| NOISE | 165 | 93 | 72 | 77% | | | | |
| PROSTITUTION RELATED ACTIVITY | 5 | 3 | 2 | 67% | | | | |
| ROWDY OR INCONSIDERATE BEHAV | 2942 | 3176 | -234 | -7% | | | | |
| STREET DRINKING | 22 | 39 | -17 | -44% | | | | |
| TRESPASS | 4 | 11 | -7 | -64% | | | | |
| VEHICLE NUIS & INAPPROP VEH US | 327 | 336 | -9 | -3% | | | | |
| Sum: | 4350 | 4569 | -219 | -5% | | | | |



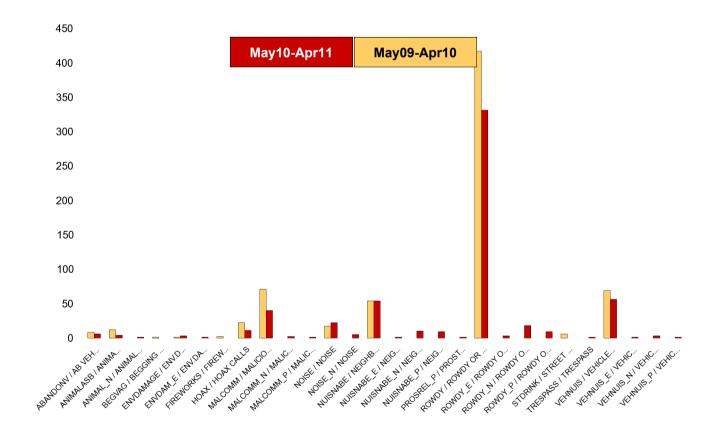
All Saints

| NSIR Closing Cat. 1 Desc | No of Incidents (May10-Apr11) | No of Incidents (May09-Apr10) | +/- Incidents | % Change Incidents |
|--------------------------------|----------------------------------|----------------------------------|---------------|-----------------------|
| AB VEH NOT STOLEN/OBSTRUCT | 14 | 18 | -4 | -22% |
| ANIMAL RELATED INC ANTI-SOCIAL | 3 | 5 | -2 | -40% |
| BEGGING / VAGRANCY | 1 | 0 | 1 | 0% |
| ENV.DAMAGE/ LITTER/ NEEDLES | 3 | 5 | -2 | -40% |
| FIREWORK RELATED INCIDENTS | 1 | 1 | 0 | 0% |
| HOAX CALLS | 9 | 10 | -1 | -10% |
| MALICIOUS / NUISANCE COMMS | 51 | 59 | -8 | -14% |
| NEIGHBOURS | 61 | 24 | 37 | 154% |
| NOISE | 41 | 13 | 28 | 215% |
| ROWDY OR INCONSIDERATE BEHAV | 417 | 464 | -47 | -10% |
| STREET DRINKING | 5 | 6 | -1 | -17% |
| TRESPASS | 0 | 2 | -2 | -100% |
| VEHICLE NUIS & INAPPROP VEH US | 39 | 36 | 3 | 8% |
| Sum: | 645 | 643 | 2 | 0% |



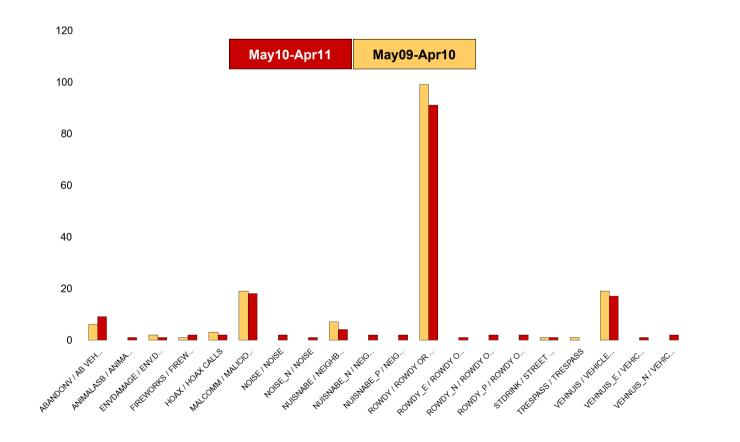
Avondale Grange

| NSIR Closing Cat. 1 Desc | No of Incidents (May10-Apr11) | No of Incidents (May09-Apr10) | +/- Incidents | % Change Incidents |
|--------------------------------|----------------------------------|----------------------------------|---------------|-----------------------|
| AB VEH NOT STOLEN/OBSTRUCT | 6 | 8 | -2 | -25% |
| ANIMAL RELATED INC ANTI-SOCIAL | 5 | 12 | -7 | -58% |
| BEGGING / VAGRANCY | 0 | 1 | -1 | -100% |
| ENV.DAMAGE/ LITTER/ NEEDLES | 4 | 1 | 3 | 300% |
| FIREWORK RELATED INCIDENTS | 0 | 2 | -2 | -100% |
| HOAX CALLS | 11 | 22 | -11 | -50% |
| MALICIOUS / NUISANCE COMMS | 43 | 71 | -28 | -39% |
| NEIGHBOURS | 74 | 54 | 20 | 37% |
| NOISE | 27 | 17 | 10 | 59% |
| PROSTITUTION RELATED ACTIVITY | 1 | 0 | 1 | 0% |
| ROWDY OR INCONSIDERATE BEHAV | 361 | 417 | -56 | -13% |
| STREET DRINKING | 0 | 6 | -6 | -100% |
| TRESPASS | 1 | 0 | 1 | 0% |
| VEHICLE NUIS & INAPPROP VEH US | 61 | 69 | -8 | -12% |
| Sum: | 594 | 680 | -86 | -13% |



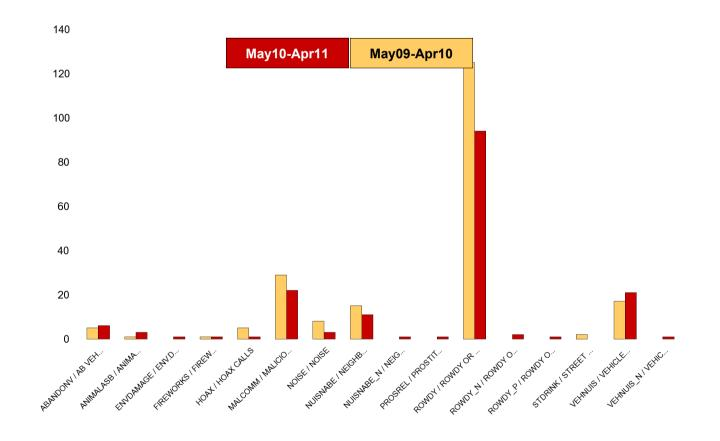
Brambleside

| NSIR Closing Cat. 1 Desc | No of Incidents (May10-Apr11) | No of Incidents (May09-Apr10) | +/- Incidents | % Change Incidents |
|--------------------------------|----------------------------------|----------------------------------|---------------|-----------------------|
| AB VEH NOT STOLEN/OBSTRUCT | 9 | 6 | 3 | 50% |
| ANIMAL RELATED INC ANTI-SOCIAL | 1 | 0 | 1 | 0% |
| ENV.DAMAGE/ LITTER/ NEEDLES | 1 | 2 | -1 | -50% |
| FIREWORK RELATED INCIDENTS | 2 | 1 | 1 | 100% |
| HOAX CALLS | 2 | 3 | -1 | -33% |
| MALICIOUS / NUISANCE COMMS | 18 | 19 | -1 | -5% |
| NEIGHBOURS | 8 | 7 | 1 | 14% |
| NOISE | 3 | 0 | 3 | 0% |
| ROWDY OR INCONSIDERATE BEHAV | 96 | 99 | -3 | -3% |
| STREET DRINKING | 1 | 1 | 0 | 0% |
| TRESPASS | 0 | 1 | -1 | -100% |
| VEHICLE NUIS & INAPPROP VEH US | 20 | 19 | 1 | 5% |
| Sum: | 161 | 158 | 3 | 2% |



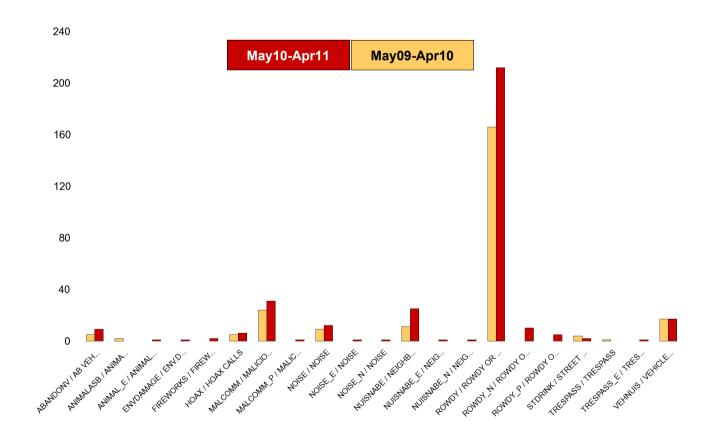
Ise Lodge

| NSIR Closing Cat. 1 Desc | No of Incidents (May10-Apr11) | No of Incidents (May09-Apr10) | +/- Incidents | % Change Incidents |
|--------------------------------|----------------------------------|----------------------------------|---------------|-----------------------|
| AB VEH NOT STOLEN/OBSTRUCT | 6 | 5 | 1 | 20% |
| ANIMAL RELATED INC ANTI-SOCIAL | 3 | 1 | 2 | 200% |
| ENV.DAMAGE/ LITTER/ NEEDLES | 1 | 0 | 1 | 0% |
| FIREWORK RELATED INCIDENTS | 1 | 1 | 0 | 0% |
| HOAX CALLS | 1 | 5 | -4 | -80% |
| MALICIOUS / NUISANCE COMMS | 22 | 29 | -7 | -24% |
| NEIGHBOURS | 12 | 15 | -3 | -20% |
| NOISE | 3 | 8 | -5 | -63% |
| PROSTITUTION RELATED ACTIVITY | 1 | 0 | 1 | 0% |
| ROWDY OR INCONSIDERATE BEHAV | 97 | 125 | -28 | -22% |
| STREET DRINKING | 0 | 2 | -2 | -100% |
| VEHICLE NUIS & INAPPROP VEH US | 22 | 17 | 5 | 29% |
| Sum: | 169 | 208 | -39 | -19% |



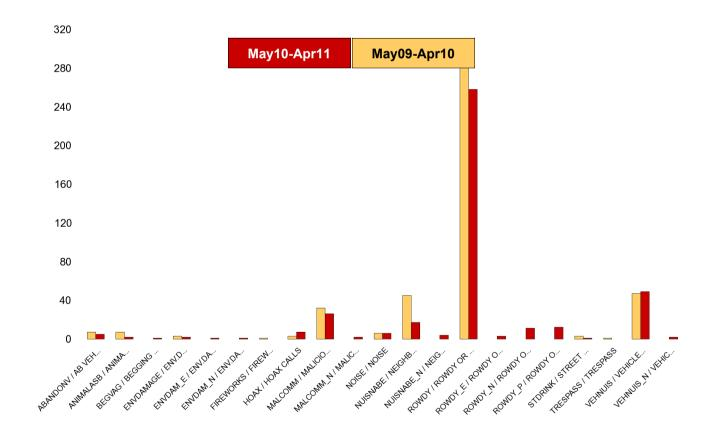
Northfield

| NSIR Closing Cat. 1 Desc | No of Incidents (May10-Apr11) | No of Incidents (May09-Apr10) | +/- Incidents | % Change Incidents |
|--------------------------------|----------------------------------|----------------------------------|---------------|-----------------------|
| AB VEH NOT STOLEN/OBSTRUCT | 9 | 5 | 4 | 80% |
| ANIMAL RELATED INC ANTI-SOCIAL | 1 | 2 | -1 | -50% |
| ENV.DAMAGE/ LITTER/ NEEDLES | 1 | 0 | 1 | 0% |
| FIREWORK RELATED INCIDENTS | 2 | 0 | 2 | 0% |
| HOAX CALLS | 6 | 5 | 1 | 20% |
| MALICIOUS / NUISANCE COMMS | 32 | 24 | 8 | 33% |
| NEIGHBOURS | 27 | 11 | 16 | 145% |
| NOISE | 14 | 9 | 5 | 56% |
| ROWDY OR INCONSIDERATE BEHAV | 227 | 166 | 61 | 37% |
| STREET DRINKING | 2 | 4 | -2 | -50% |
| TRESPASS | 1 | 1 | 0 | 0% |
| VEHICLE NUIS & INAPPROP VEH US | 17 | 17 | 0 | 0% |
| Sum: | 339 | 244 | 95 | 39% |



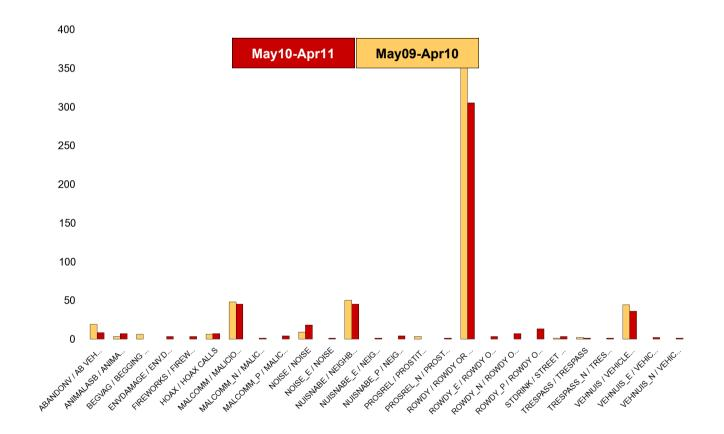
Pipers Hill

| NSIR Closing Cat. 1 Desc | No of Incidents (May10-Apr11) | No of Incidents (May09-Apr10) | +/- Incidents | % Change Incidents |
|--------------------------------|----------------------------------|----------------------------------|---------------|-----------------------|
| AB VEH NOT STOLEN/OBSTRUCT | 5 | 7 | -2 | -29% |
| ANIMAL RELATED INC ANTI-SOCIAL | 2 | 7 | -5 | -71% |
| BEGGING / VAGRANCY | 1 | 0 | 1 | 0% |
| ENV.DAMAGE/ LITTER/ NEEDLES | 4 | 3 | 1 | 33% |
| FIREWORK RELATED INCIDENTS | 0 | 1 | -1 | -100% |
| HOAX CALLS | 7 | 3 | 4 | 133% |
| MALICIOUS / NUISANCE COMMS | 28 | 32 | -4 | -13% |
| NEIGHBOURS | 21 | 45 | -24 | -53% |
| NOISE | 6 | 6 | 0 | 0% |
| ROWDY OR INCONSIDERATE BEHAV | 284 | 297 | -13 | -4% |
| STREET DRINKING | 1 | 3 | -2 | -67% |
| TRESPASS | 0 | 1 | -1 | -100% |
| VEHICLE NUIS & INAPPROP VEH US | 51 | 47 | 4 | 9% |
| Sum: | 410 | 452 | -42 | -9% |



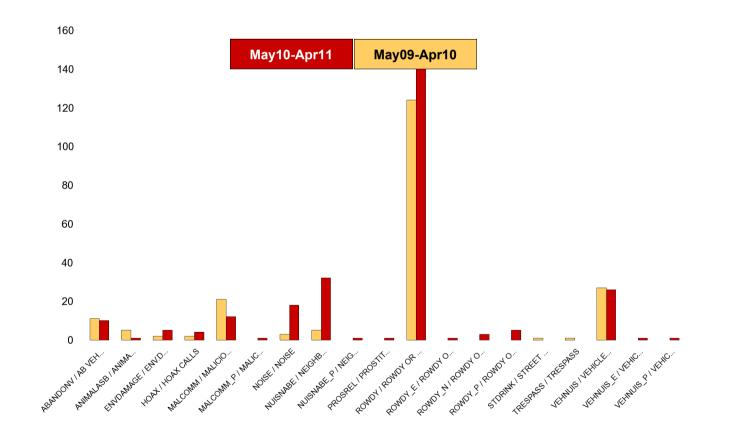
St Michaels and Wicksteed

| NSIR Closing Cat. 1 Desc | No of Incidents (May10-Apr11) | No of Incidents (May09-Apr10) | +/- Incidents | % Change Incidents |
|--------------------------------|----------------------------------|----------------------------------|---------------|-----------------------|
| AB VEH NOT STOLEN/OBSTRUCT | 8 | 19 | -11 | -58% |
| ANIMAL RELATED INC ANTI-SOCIAL | 7 | 3 | 4 | 133% |
| BEGGING / VAGRANCY | 0 | 6 | -6 | -100% |
| ENV.DAMAGE/ LITTER/ NEEDLES | 3 | 0 | 3 | 0% |
| FIREWORK RELATED INCIDENTS | 3 | 0 | 3 | 0% |
| HOAX CALLS | 7 | 6 | 1 | 17% |
| MALICIOUS / NUISANCE COMMS | 50 | 48 | 2 | 4% |
| NEIGHBOURS | 50 | 50 | 0 | 0% |
| NOISE | 19 | 9 | 10 | 111% |
| PROSTITUTION RELATED ACTIVITY | 1 | 3 | -2 | -67% |
| ROWDY OR INCONSIDERATE BEHAV | 328 | 386 | -58 | -15% |
| STREET DRINKING | 3 | 1 | 2 | 200% |
| TRESPASS | 2 | 2 | 0 | 0% |
| VEHICLE NUIS & INAPPROP VEH US | 39 | 44 | -5 | -11% |
| Sum: | 520 | 577 | -57 | -10% |



St Peters

| NSIR Closing Cat. 1 Desc | No of Incidents (May10-Apr11) | No of Incidents (May09-Apr10) | +/- Incidents | % Change Incidents |
|--------------------------------|----------------------------------|----------------------------------|---------------|-----------------------|
| AB VEH NOT STOLEN/OBSTRUCT | 10 | 11 | -1 | -9% |
| ANIMAL RELATED INC ANTI-SOCIAL | 1 | 5 | -4 | -80% |
| ENV.DAMAGE/ LITTER/ NEEDLES | 5 | 2 | 3 | 150% |
| HOAX CALLS | 4 | 2 | 2 | 100% |
| MALICIOUS / NUISANCE COMMS | 13 | 21 | -8 | -38% |
| NEIGHBOURS | 33 | 5 | 28 | 560% |
| NOISE | 18 | 3 | 15 | 500% |
| PROSTITUTION RELATED ACTIVITY | 1 | 0 | 1 | 0% |
| ROWDY OR INCONSIDERATE BEHAV | 155 | 124 | 31 | 25% |
| STREET DRINKING | 0 | 1 | -1 | -100% |
| TRESPASS | 0 | 1 | -1 | -100% |
| VEHICLE NUIS & INAPPROP VEH US | 28 | 27 | 1 | 4% |
| Sum: | 268 | 202 | 66 | 33% |



William Knibb

| NSIR Closing Cat. 1 Desc | No of Incidents (May10-Apr11) | No of Incidents (May09-Apr10) | +/- Incidents | % Change Incidents |
|--------------------------------|----------------------------------|----------------------------------|---------------|-----------------------|
| AB VEH NOT STOLEN/OBSTRUCT | 7 | 27 | -20 | -74% |
| ANIMAL RELATED INC ANTI-SOCIAL | 2 | 3 | -1 | -33% |
| BEGGING / VAGRANCY | 14 | 20 | -6 | -30% |
| ENV.DAMAGE/ LITTER/ NEEDLES | 4 | 4 | 0 | 0% |
| FIREWORK RELATED INCIDENTS | 2 | 1 | 1 | 100% |
| HATE INC (NOT NOTIFIABLE CRIME | 2 | 0 | 2 | 0% |
| HOAX CALLS | 36 | 33 | 3 | 9% |
| MALICIOUS / NUISANCE COMMS | 63 | 67 | -4 | -6% |
| NEIGHBOURS | 42 | 46 | -4 | -9% |
| NOISE | 34 | 28 | 6 | 21% |
| PROSTITUTION RELATED ACTIVITY | 1 | 0 | 1 | 0% |
| ROWDY OR INCONSIDERATE BEHAV | 977 | 1098 | -121 | -11% |
| STREET DRINKING | 10 | 15 | -5 | -33% |
| TRESPASS | 0 | 3 | -3 | -100% |
| VEHICLE NUIS & INAPPROP VEH US | 50 | 60 | -10 | -17% |
| Sum: | 1244 | 1405 | -161 | -11% |

