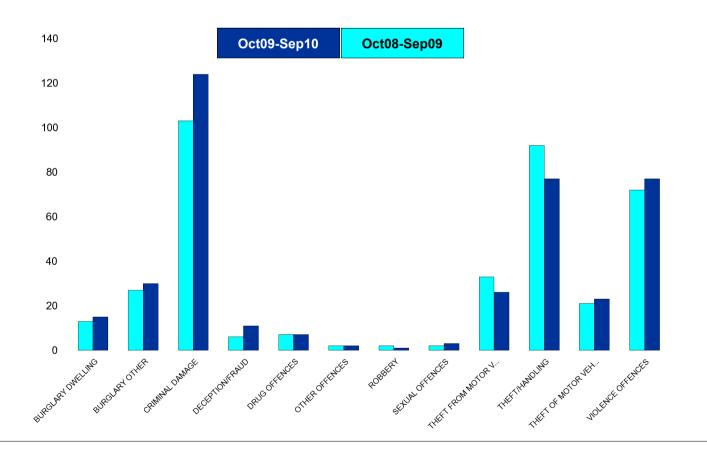
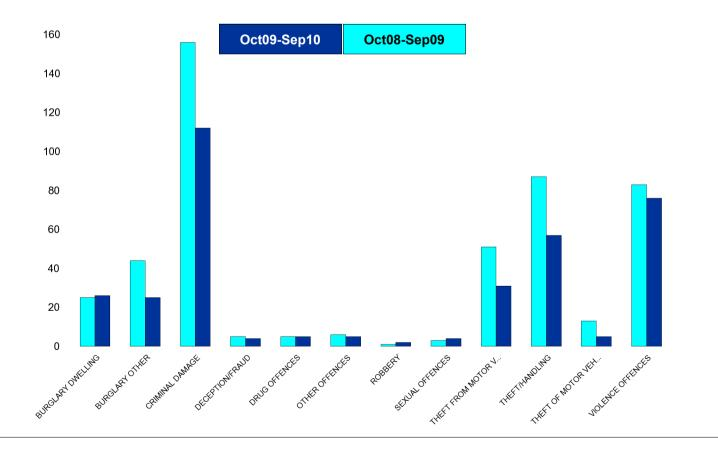
NK10 & NK11 Desborough - Crime

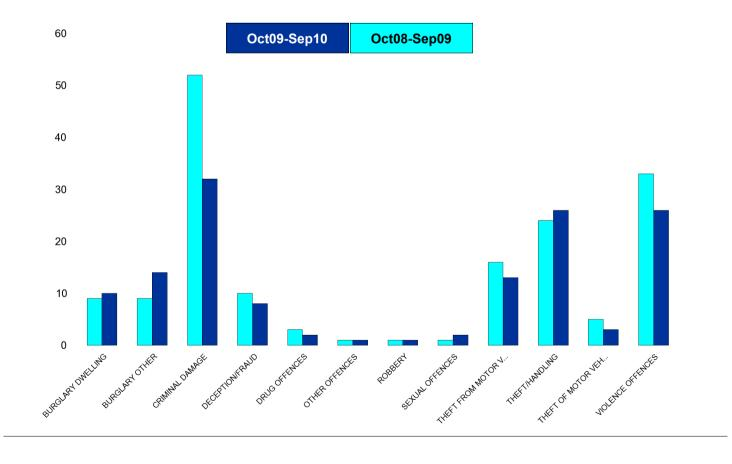
HO Group	No of Crimes (Oct09-Sep10)	No of Crimes (Oct08-Sep09)	+/- Crime	% Change	No of Cleared Up Crimes	Detection Rate (Past 12 Months)
BURGLARY DWELLING	15	13	2	15%	2	13%
BURGLARY OTHER	30	27	3	11%	2	7%
CRIMINAL DAMAGE	124	103	21	20%	7	6%
DECEPTION/FRAUD	11	6	5	83%	6	55%
DRUG OFFENCES	7	7	0	0%	6	86%
OTHER OFFENCES	2	2	0	0%	2	100%
ROBBERY	1	2	-1	-50%	0	0%
SEXUAL OFFENCES	3	2	1	50%	0	0%
THEFT FROM MOTOR VEHICLES	26	33	-7	-21%	0	0%
THEFT/HANDLING	77	92	-15	-16%	19	25%
THEFT OF MOTOR VEHICLES	23	21	2	10%	0	0%
VIOLENCE OFFENCES	77	72	5	7%	25	32%
Sum:	396	380	16	4%	69	17%



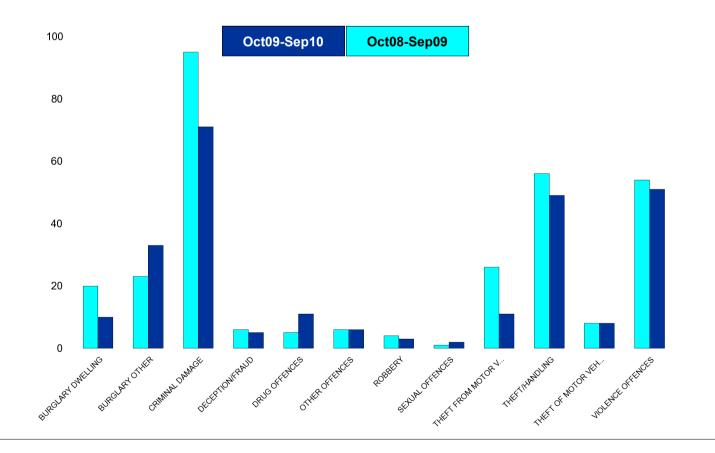
	Δ	IK12 Rothwell	- Crime			
HO Group	No of Crimes (Oct09-Sep10)	No of Crimes (Oct08-Sep09)	+/- Crime	% Change	No of Cleared Up Crimes	Detection Rate (Past 12 Months)
BURGLARY DWELLING	26	25	1	4%	3	12%
BURGLARY OTHER	25	44	-19	-43%	1	4%
CRIMINAL DAMAGE	112	156	-44	-28%	22	20%
DECEPTION/FRAUD	4	5	-1	-20%	1	25%
DRUG OFFENCES	5	5	0	0%	5	100%
OTHER OFFENCES	5	6	-1	-17%	6	120%
ROBBERY	2	1	1	100%	0	0%
SEXUAL OFFENCES	4	3	1	33%	0	0%
THEFT FROM MOTOR VEHICLES	31	51	-20	-39%	0	0%
THEFT/HANDLING	57	87	-30	-34%	10	18%
THEFT OF MOTOR VEHICLES	5	13	-8	-62%	4	80%
VIOLENCE OFFENCES	76	83	-7	-8%	38	50%
Sum:	352	479	-127	-27%	90	26%



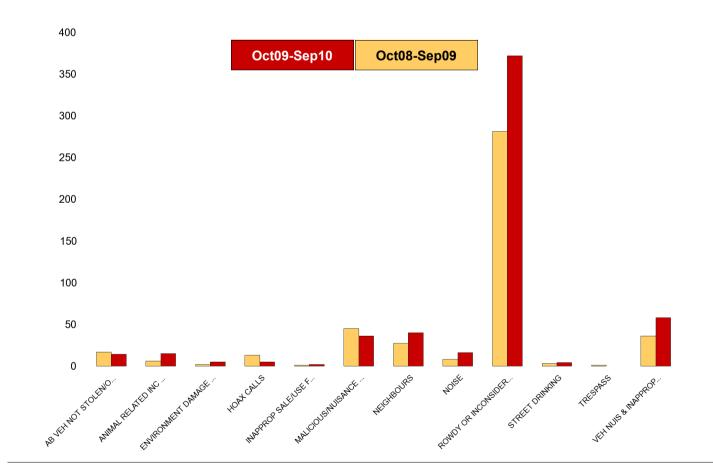
NK15 Barton - Crime								
HO Group	No of Crimes (Oct09-Sep10)	No of Crimes (Oct08-Sep09)	+/- Crime	% Change	No of Cleared Up Crimes	Detection Rate (Past 12 Months)		
BURGLARY DWELLING	10	9	1	11%	0	0%		
BURGLARY OTHER	14	9	5	56%	1	7%		
CRIMINAL DAMAGE	32	52	-20	-38%	0	0%		
DECEPTION/FRAUD	8	10	-2	-20%	3	38%		
DRUG OFFENCES	2	3	-1	-33%	2	100%		
OTHER OFFENCES	1	1	0	0%	1	100%		
ROBBERY	1	1	0	0%	0	0%		
SEXUAL OFFENCES	2	1	1	100%	1	50%		
THEFT FROM MOTOR VEHICLES	13	16	-3	-19%	0	0%		
THEFT/HANDLING	26	24	2	8%	3	12%		
THEFT OF MOTOR VEHICLES	3	5	-2	-40%	1	33%		
VIOLENCE OFFENCES	26	33	-7	-21%	10	38%		
Sum:	138	164	-26	-16%	22	16%		



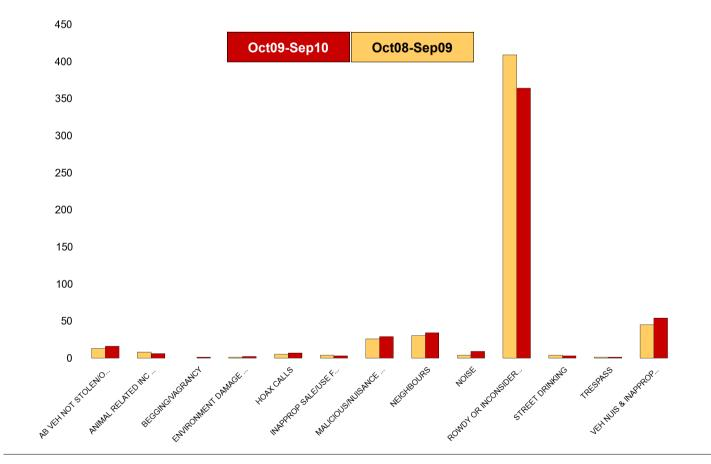
	<u> </u>	NK16 Latimer -	Crime			
HO Group	No of Crimes (Oct09-Sep10)	No of Crimes (Oct08-Sep09)	+/- Crime	% Change	No of Cleared Up Crimes	Detection Rate (Past 12 Months)
BURGLARY DWELLING	10	20	-10	-50%	1	10%
BURGLARY OTHER	33	23	10	43%	0	0%
CRIMINAL DAMAGE	71	95	-24	-25%	10	14%
DECEPTION/FRAUD	5	6	-1	-17%	1	20%
DRUG OFFENCES	11	5	6	120%	11	100%
OTHER OFFENCES	6	6	0	0%	3	50%
ROBBERY	3	4	-1	-25%	1	33%
SEXUAL OFFENCES	2	1	1	100%	0	0%
THEFT FROM MOTOR VEHICLES	11	26	-15	-58%	0	0%
THEFT/HANDLING	49	56	-7	-13%	13	27%
THEFT OF MOTOR VEHICLES	8	8	0	0%	2	25%
VIOLENCE OFFENCES	51	54	-3	-6%	12	24%
Sum:	260	304	-44	-14%	54	21%



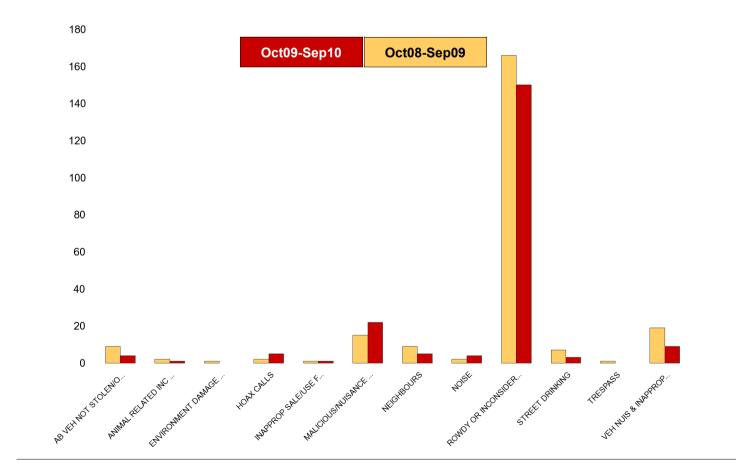
NK10 & NK11 Desborough ASB							
NSIR Closing Category Desc	No of Incidents (Oct09-Sep10)	No of Incidents (Oct08-Sep09)	+/- Incidents	% Change Incidents			
AB VEH NOT STOLEN/OBSTRUCT	14	17	-3	-18%			
ANIMAL RELATED INC ANTI-SOCIAL	15	6	9	150%			
ENVIRONMENT DAMAGE OR LITTER	5	2	3	150%			
HOAX CALLS	5	13	-8	-62%			
NAPPROP SALE/USE FIREWORKS	2	1	1	100%			
MALICIOUS/NUISANCE COMMS	36	45	-9	-20%			
NEIGHBOURS	40	27	13	48%			
NOISE	16	8	8	100%			
ROWDY OR INCONSIDERATE BEHAV	372	281	91	32%			
STREET DRINKING	4	3	1	33%			
TRESPASS	0	1	-1	-100%			
VEH NUIS & INAPPROP VEH USE	58	36	22	61%			
Sum:	567	440	127	29%			



NK12 Rothwell - ASB						
NSIR Closing Category Desc	No of Incidents (Oct09-Sep10)	No of Incidents (Oct08-Sep09)	+/- Incidents	% Change Incidents		
AB VEH NOT STOLEN/OBSTRUCT	16	13	3	23%		
ANIMAL RELATED INC ANTI-SOCIAL	6	8	-2	-25%		
BEGGING/VAGRANCY	1	0	1	0%		
ENVIRONMENT DAMAGE OR LITTER	2	1	1	100%		
HOAX CALLS	7	5	2	40%		
NAPPROP SALE/USE FIREWORKS	3	4	-1	-25%		
MALICIOUS/NUISANCE COMMS	29	26	3	12%		
NEIGHBOURS	34	30	4	13%		
NOISE	9	4	5	125%		
ROWDY OR INCONSIDERATE BEHAV	364	409	-45	-11%		
STREET DRINKING	3	4	-1	-25%		
TRESPASS	1	1	0	0%		
VEH NUIS & INAPPROP VEH USE	54	45	9	20%		
Sum:	529	550	-21	-4%		



<u>NK15 Barton - ASB</u>						
NSIR Closing Category Desc	No of Incidents (Oct09-Sep10)	No of Incidents (Oct08-Sep09)	+/- Incidents	% Change Incidents		
AB VEH NOT STOLEN/OBSTRUCT	4	9	-5	-56%		
ANIMAL RELATED INC ANTI-SOCIAL	1	2	-1	-50%		
ENVIRONMENT DAMAGE OR LITTER	0	1	-1	-100%		
HOAX CALLS	5	2	3	150%		
INAPPROP SALE/USE FIREWORKS	1	1	0	0%		
MALICIOUS/NUISANCE COMMS	22	15	7	47%		
NEIGHBOURS	5	9	-4	-44%		
NOISE	4	2	2	100%		
ROWDY OR INCONSIDERATE BEHAV	150	166	-16	-10%		
STREET DRINKING	3	7	-4	-57%		
TRESPASS	0	1	-1	-100%		
VEH NUIS & INAPPROP VEH USE	9	19	-10	-53%		
Sum:	204	234	-30	-13%		



<u>NK16 Latimer - ASB</u>						
NSIR Closing Category Desc	No of Incidents (Oct09-Sep10)			% Change Incidents		
AB VEH NOT STOLEN/OBSTRUCT	14	10	4	40%		
ANIMAL RELATED INC ANTI-SOCIAL	4	2	2	100%		
HOAX CALLS	3	5	-2	-40%		
INAPPROP SALE/USE FIREWORKS	0	1	-1	-100%		
MALICIOUS/NUISANCE COMMS	42	40	2	5%		
NEIGHBOURS	29	18	11	61%		
NOISE	5	5	0	0%		
ROWDY OR INCONSIDERATE BEHAV	221	238	-17	-7%		
STREET DRINKING	2	5	-3	-60%		
TRESPASS	0	1	-1	-100%		
VEH NUIS & INAPPROP VEH USE	44	27	17	63%		
Sum:	364	352	12	3%		

