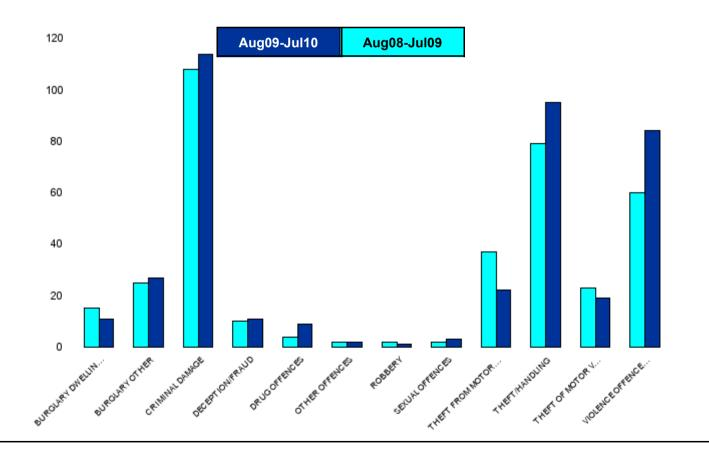
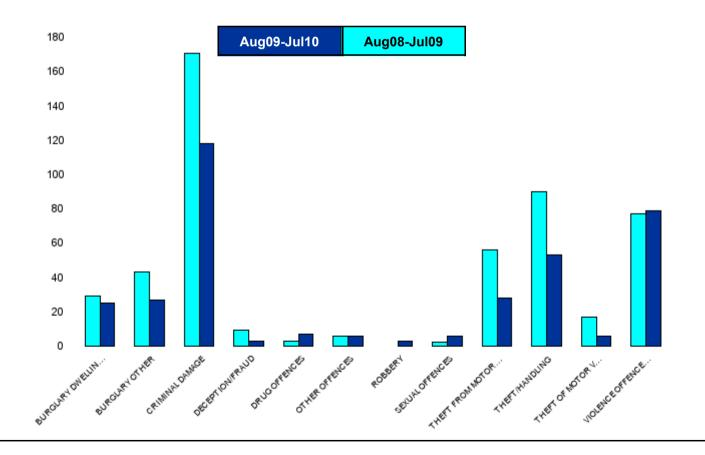
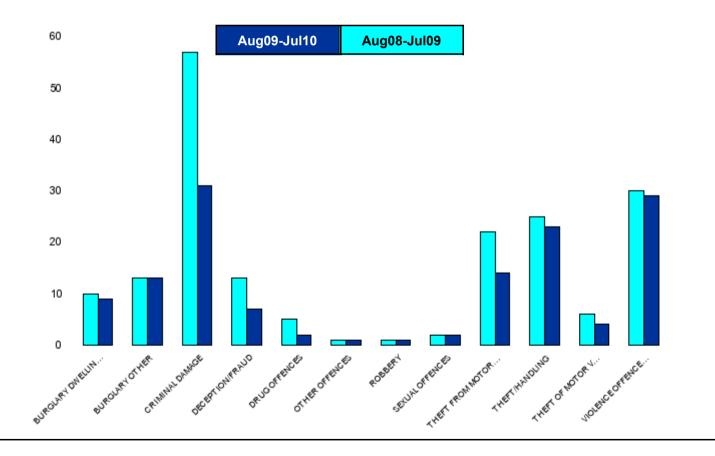
	<u>NK10 8</u>	NK11 Desbo	rough - Crin	<u>1e</u>		
HO Group	No of Crimes (Aug09-Jul10)	No of Crimes (Aug08-Jul09)	+/- Crime	% Change	No of Cleared Up Crimes	Detection Rate (Past 12 Months)
BURGLARY DWELLING	11	15	-4	-27%	2	18%
BURGLARY OTHER	27	25	2	8%	4	15%
CRIMINAL DAMAGE	114	108	6	6%	6	5%
DECEPTION/FRAUD	11	10	1	10%	5	45%
DRUG OFFENCES	9	4	5	125%	8	89%
OTHER OFFENCES	2	2	0	0%	2	100%
ROBBERY	1	2	-1	-50%	0	0%
SEXUAL OFFENCES	3	2	1	50%	0	0%
THEFT FROM MOTOR VEHICLES	22	37	-15	-41%	0	0%
THEFT/HANDLING	95	79	16	20%	23	24%
THEFT OF MOTOR VEHICLES	19	23	-4	-17%	0	0%
VIOLENCE OFFENCES	84	60	24	40%	27	32%
Sum:	398	367	31	8%	77	19%



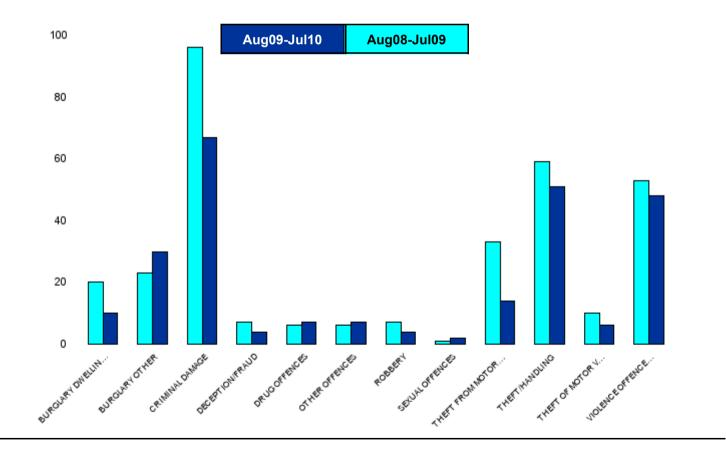
	Δ	K12 Rothwell	- Crime			
HO Group	No of Crimes (Aug09-Jul10)	No of Crimes (Aug08-Jul09)	+/- Crime	% Change	No of Cleared Up Crimes	Detection Rate (Past 12 Months)
BURGLARY DWELLING	25	29	-4	-14%	3	12%
BURGLARY OTHER	27	43	-16	-37%	3	11%
CRIMINAL DAMAGE	118	171	-53	-31%	24	20%
DECEPTION/FRAUD	3	9	-6	-67%	1	33%
DRUG OFFENCES	7	3	4	133%	6	86%
OTHER OFFENCES	6	6	0	0%	6	100%
ROBBERY	3	0	3	0%	0	0%
SEXUAL OFFENCES	6	2	4	200%	1	17%
THEFT FROM MOTOR VEHICLES	28	56	-28	-50%	0	0%
THEFT/HANDLING	53	90	-37	-41%	13	25%
THEFT OF MOTOR VEHICLES	6	17	-11	-65%	2	33%
VIOLENCE OFFENCES	79	77	2	3%	40	51%
Sum:	361	503	-142	-28%	99	27%



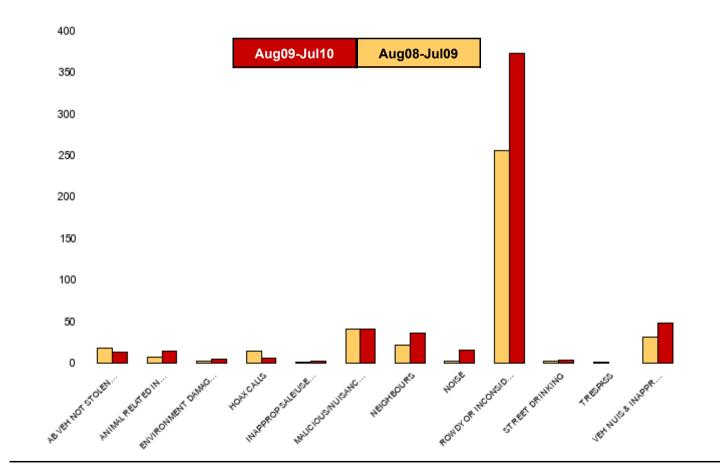
HO Group	No of Crimes (Aug09-Jul10)	No of Crimes (Aug08-Jul09)	+/- Crime	% Change	No of Cleared Up Crimes	Detection Rate (Past 12 Months)
BURGLARY DWELLING	9	10	-1	-10%	0	0%
BURGLARY OTHER	13	13	0	0%	1	8%
CRIMINAL DAMAGE	31	57	-26	-46%	1	3%
DECEPTION/FRAUD	7	13	-6	-46%	2	29%
DRUG OFFENCES	2	5	-3	-60%	2	100%
OTHER OFFENCES	1	1	0	0%	1	100%
ROBBERY	1	1	0	0%	0	0%
SEXUAL OFFENCES	2	2	0	0%	2	100%
THEFT FROM MOTOR VEHICLES	14	22	-8	-36%	0	0%
THEFT/HANDLING	23	25	-2	-8%	2	9%
THEFT OF MOTOR VEHICLES	4	6	-2	-33%	1	25%
VIOLENCE OFFENCES	29	30	-1	-3%	11	38%
Sum:	136	185	-49	-26%	23	17%



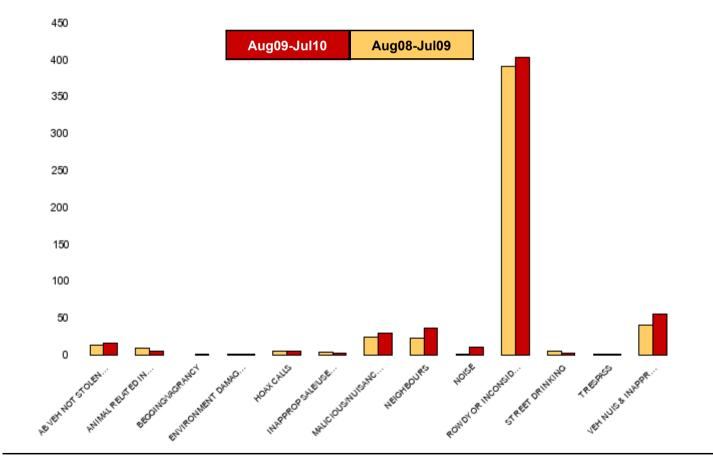
<u>NK16 Latimer - Crime</u>							
HO Group	No of Crimes (Aug09-Jul10)	No of Crimes (Aug08-Jul09)	+/- Crime	% Change	No of Cleared Up Crimes	Detection Rate (Past 12 Months)	
BURGLARY DWELLING	10	20	-10	-50%	2	20%	
BURGLARY OTHER	30	23	7	30%	2	7%	
CRIMINAL DAMAGE	67	96	-29	-30%	5	7%	
DECEPTION/FRAUD	4	7	-3	-43%	1	25%	
DRUG OFFENCES	7	6	1	17%	5	71%	
OTHER OFFENCES	7	6	1	17%	3	43%	
ROBBERY	4	7	-3	-43%	1	25%	
SEXUAL OFFENCES	2	1	1	100%	0	0%	
THEFT FROM MOTOR VEHICLES	14	33	-19	-58%	0	0%	
THEFT/HANDLING	51	59	-8	-14%	12	24%	
THEFT OF MOTOR VEHICLES	6	10	-4	-40%	1	17%	
VIOLENCE OFFENCES	48	53	-5	-9%	12	25%	
Sum:	250	321	-71	-22%	44	18%	



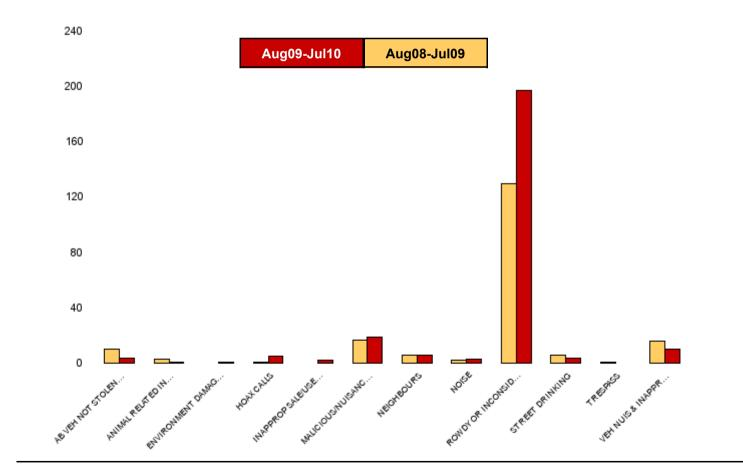
NK10 & NK11 Desborough ASB							
NSIR Closing Category Desc	No of Incidents (Aug09-Jul10)	No of Incidents (Aug08-Jul09)	+/- Incidents	% Change Incidents			
AB VEH NOT STOLEN/OBSTRUCT	13	18	-5	-28%			
ANIMAL RELATED INC ANTI-SOCIAL	15	7	8	114%			
ENVIRONMENT DAMAGE OR LITTER	5	2	3	150%			
HOAX CALLS	6	15	-9	-60%			
INAPPROP SALE/USE FIREWORKS	2	1	1	100%			
MALICIOUS/NUISANCE COMMS	41	41	0	0%			
NEIGHBOURS	36	22	14	64%			
NOISE	16	2	14	700%			
ROWDY OR INCONSIDERATE BEHAV	373	256	117	46%			
STREET DRINKING	4	3	1	33%			
TRESPASS	0	1	-1	-100%			
VEH NUIS & INAPPROP VEH USE	49	32	17	53%			
Sum:	560	400	160	40%			



<u>NK12 Rothwell - ASB</u>						
NSIR Closing Category Desc	No of Incidents (Aug09-Jul10)	No of Incidents (Aug08-Jul09)	+/- Incidents	% Change Incidents		
AB VEH NOT STOLEN/OBSTRUCT	16	14	2	14%		
ANIMAL RELATED INC ANTI-SOCIAL	6	9	-3	-33%		
BEGGING/VAGRANCY	1	0	1	0%		
ENVIRONMENT DAMAGE OR LITTER	2	1	1	100%		
HOAX CALLS	6	5	1	20%		
NAPPROP SALE/USE FIREWORKS	3	4	-1	-25%		
MALICIOUS/NUISANCE COMMS	30	25	5	20%		
NEIGHBOURS	37	23	14	61%		
NOISE	11	1	10	1000%		
ROWDY OR INCONSIDERATE BEHAV	404	392	12	3%		
STREET DRINKING	3	5	-2	-40%		
TRESPASS	1	1	0	0%		
VEH NUIS & INAPPROP VEH USE	56	41	15	37%		
Sum:	576	521	55	11%		



<u>NK15 Barton - ASB</u>						
NSIR Closing Category Desc	No of Incidents (Aug09-Jul10)	No of Incidents (Aug08-Jul09)	+/- Incidents	% Change Incidents		
AB VEH NOT STOLEN/OBSTRUCT	4	10	-6	-60%		
ANIMAL RELATED INC ANTI-SOCIAL	1	3	-2	-67%		
ENVIRONMENT DAMAGE OR LITTER	1	0	1	0%		
HOAX CALLS	5	1	4	400%		
INAPPROP SALE/USE FIREWORKS	2	0	2	0%		
MALICIOUS/NUISANCE COMMS	19	17	2	12%		
NEIGHBOURS	6	6	0	0%		
NOISE	3	2	1	50%		
ROWDY OR INCONSIDERATE BEHAV	197	130	67	52%		
STREET DRINKING	4	6	-2	-33%		
TRESPASS	0	1	-1	-100%		
VEH NUIS & INAPPROP VEH USE	10	16	-6	-38%		
Sum:	252	192	60	31%		



<u>NK16 Latimer - ASB</u>							
NSIR Closing Category Desc	No of Incidents (Aug09-Jul10)	No of Incidents (Aug08-Jul09)	+/- Incidents	% Change Incidents			
AB VEH NOT STOLEN/OBSTRUCT	14	8	6	75%			
ANIMAL RELATED INC ANTI-SOCIAL	4	2	2	100%			
ENVIRONMENT DAMAGE OR LITTER	0	1	-1	-100%			
HOAX CALLS	3	5	-2	-40%			
INAPPROP SALE/USE FIREWORKS	0	2	-2	-100%			
MALICIOUS/NUISANCE COMMS	36	37	-1	-3%			
NEIGHBOURS	26	16	10	63%			
NOISE	6	4	2	50%			
ROWDY OR INCONSIDERATE BEHAV	223	255	-32	-13%			
STREET DRINKING	2	5	-3	-60%			
TRESPASS	0	1	-1	-100%			
VEH NUIS & INAPPROP VEH USE	39	26	13	50%			
Sum:	353	362	-9	-2%			

