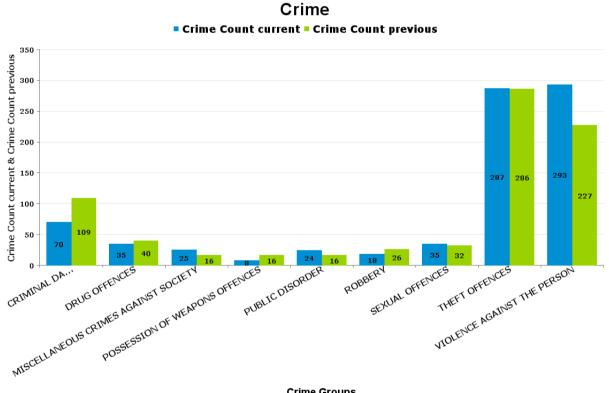
Kettering Town

ALL SAINTS

| Crime Group | Current 12 Months | Previous 12 Months | +/- Crime | % Change | Number of Resolved Crimes | Resolution Rate (12 Months) |
|--------------------------------------|----------------------|-----------------------|-----------|----------|---------------------------------|--------------------------------|
| CRIMINAL DAMAGE & ARSON | 70 | 109 | -39 | -35.78% | 12 | 17.14% |
| DRUG OFFENCES | 35 | 40 | -5 | -12.50% | 29 | 82.86% |
| MISCELLANEOUS CRIMES AGAINST SOCIETY | 25 | 16 | 9 | 56.25% | 1 | 4.00% |
| POSSESSION OF WEAPONS OFFENCES | 8 | 16 | -8 | -50.00% | 9 | 112.50% |
| PUBLIC DISORDER | 24 | 16 | 8 | 50.00% | 5 | 20.83% |
| ROBBERY | 18 | 26 | -8 | -30.77% | 4 | 22.22% |
| SEXUAL OFFENCES | 35 | 32 | 3 | 9.38% | 3 | 8.57% |
| THEFT OFFENCES | 287 | 286 | 1 | 0.35% | 25 | 8.71% |
| VIOLENCE AGAINST THE PERSON | 293 | 227 | 66 | 29.07% | 41 | 13.99% |
| Sum: | 795 | 768 | 27 | 3.52% | 129 | 16.23% |



| Crime Group | Current 12 Months | Previous 12 Months | +/- Crime | % Change | Number of Resolved Crimes | Resolution Rate (12 Months) |
|--------------------------------------|----------------------|-----------------------|-----------|----------|---------------------------------|--------------------------------|
| CRIMINAL DAMAGE & ARSON | 82 | 68 | 14 | 20.59% | 8 | 9.76% |
| DRUG OFFENCES | 22 | 24 | -2 | -8.33% | 15 | 68.18% |
| MISCELLANEOUS CRIMES AGAINST SOCIETY | 17 | 12 | 5 | 41.67% | 2 | 11.76% |
| POSSESSION OF WEAPONS OFFENCES | 15 | 3 | 12 | 400.00% | 2 | 13.33% |
| PUBLIC DISORDER | 22 | 20 | 2 | 10.00% | 4 | 18.18% |
| ROBBERY | 8 | 3 | 5 | 166.67% | 0 | 0.00% |
| SEXUAL OFFENCES | 30 | 33 | -3 | -9.09% | 2 | 6.67% |
| THEFT OFFENCES | 138 | 110 | 28 | 25.45% | 13 | 9.42% |
| VIOLENCE AGAINST THE PERSON | 241 | 213 | 28 | 13.15% | 31 | 12.86% |
| Sum: | 575 | 486 | 89 | 18.31% | 77 | 13.39% |

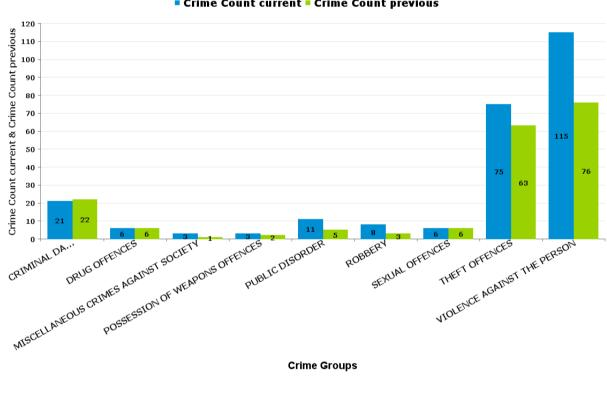
AVONDALE GRANGE

260 241 213 138 110 82 68 MISCELLANEOUS CRIMES AGAINST SOCIETY VIOLENCE AGAINST THE PERSON 33 POSSESSION OF WEAPONS OFFEWERS 30 22 20 PUBLIC DISORDER SEXUAL OFFEIVEES THEFT OFFENCES ROBBERY CRIMINAL DA...

Crime Crime Count current - Crime Count previous

BRAMBLESIDE

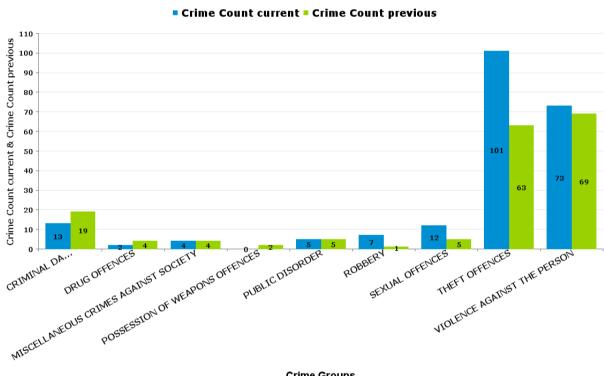
| Crime Group | Current 12 Months | Previous 12 Months | +/- Crime | % Change | Number of Resolved Crimes | Resolution Rate (12 Months) |
|--------------------------------------|----------------------|-----------------------|-----------|----------|---------------------------------|--------------------------------|
| CRIMINAL DAMAGE & ARSON | 21 | 22 | -1 | -4.55% | 1 | 4.76% |
| DRUG OFFENCES | 6 | 6 | 0 | 0.00% | 4 | 66.67% |
| MISCELLANEOUS CRIMES AGAINST SOCIETY | 3 | 1 | 2 | 200.00% | 0 | 0.00% |
| POSSESSION OF WEAPONS OFFENCES | 3 | 2 | 1 | 50.00% | 1 | 33.33% |
| PUBLIC DISORDER | 11 | 5 | 6 | 120.00% | 1 | 9.09% |
| ROBBERY | 8 | 3 | 5 | 166.67% | 1 | 12.50% |
| SEXUAL OFFENCES | 6 | 6 | 0 | 0.00% | 1 | 16.67% |
| THEFT OFFENCES | 75 | 63 | 12 | 19.05% | 0 | 0.00% |
| VIOLENCE AGAINST THE PERSON | 115 | 76 | 39 | 51.32% | 13 | 11.30% |
| Sum: | 248 | 184 | 64 | 34.78% | 22 | 8.87% |



Crime Crime Count current - Crime Count previous

ISE LODGE

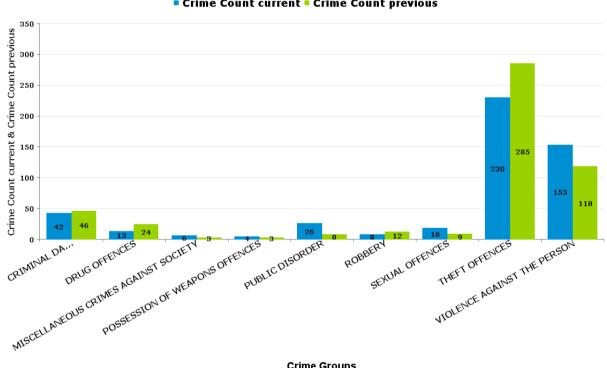
| Crime Group | Current 12 Months | Previous 12 Months | +/- Crime | % Change | Number of Resolved Crimes | Resolution Rate (12 Months) |
|--------------------------------------|----------------------|-----------------------|-----------|----------|---------------------------------|--------------------------------|
| CRIMINAL DAMAGE & ARSON | 13 | 19 | -6 | -31.58% | 5 | 38.46% |
| DRUG OFFENCES | 2 | 4 | -2 | -50.00% | 2 | 100.00% |
| MISCELLANEOUS CRIMES AGAINST SOCIETY | 4 | 4 | 0 | 0.00% | 2 | 50.00% |
| POSSESSION OF WEAPONS OFFENCES | 0 | 2 | -2 | -100.00% | 1 | #DIV/0 |
| PUBLIC DISORDER | 5 | 5 | 0 | 0.00% | 3 | 60.00% |
| ROBBERY | 7 | 1 | 6 | 600.00% | 0 | 0.00% |
| SEXUAL OFFENCES | 12 | 5 | 7 | 140.00% | 0 | 0.00% |
| THEFT OFFENCES | 101 | 63 | 38 | 60.32% | 13 | 12.87% |
| VIOLENCE AGAINST THE PERSON | 73 | 69 | 4 | 5.80% | 22 | 30.14% |
| Sum: | 217 | 172 | 45 | 26.16% | 48 | 22.12% |





NORTHFIELD

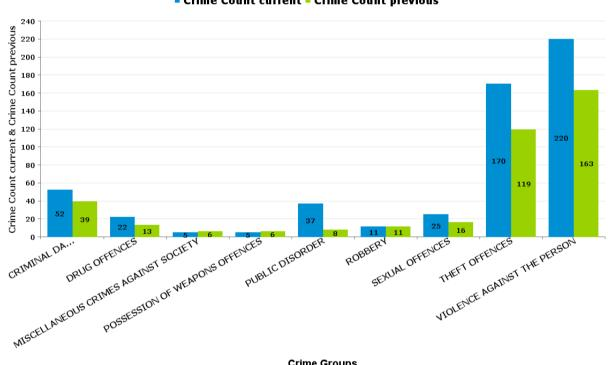
| Crime Group | Current 12 Months | Previous 12 Months | +/- Crime | % Change | Number of Resolved Crimes | Resolution Rate (12 Months) |
|--------------------------------------|----------------------|-----------------------|-----------|----------|---------------------------------|--------------------------------|
| CRIMINAL DAMAGE & ARSON | 42 | 46 | -4 | -8.70% | 7 | 16.67% |
| DRUG OFFENCES | 13 | 24 | -11 | -45.83% | 16 | 123.08% |
| MISCELLANEOUS CRIMES AGAINST SOCIETY | 6 | 3 | 3 | 100.00% | 1 | 16.67% |
| POSSESSION OF WEAPONS OFFENCES | 4 | 3 | 1 | 33.33% | 2 | 50.00% |
| PUBLIC DISORDER | 26 | 8 | 18 | 225.00% | 1 | 3.85% |
| ROBBERY | 8 | 12 | -4 | -33.33% | 4 | 50.00% |
| SEXUAL OFFENCES | 18 | 9 | 9 | 100.00% | 0 | 0.00% |
| THEFT OFFENCES | 230 | 285 | -55 | -19.30% | 41 | 17.83% |
| VIOLENCE AGAINST THE PERSON | 153 | 118 | 35 | 29.66% | 38 | 24.84% |
| Sum: | 500 | 508 | -8 | -1.57% | 110 | 22.00% |



Crime Crime Count current - Crime Count previous

| PIPERS HILL | PIPERS HILL |
|-------------|-------------|
|-------------|-------------|

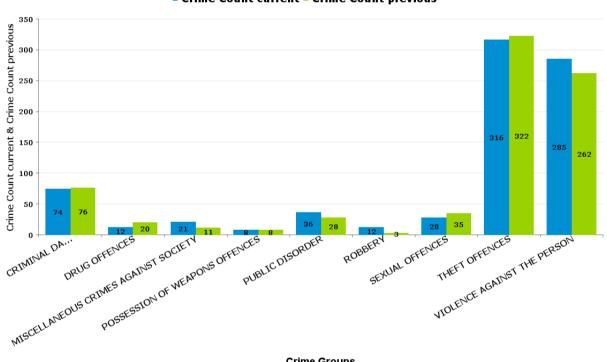
| Crime Group | Current 12 Months | Previous 12 Months | +/- Crime | % Change | Number of Resolved Crimes | Resolution Rate (12 Months) |
|--------------------------------------|----------------------|-----------------------|-----------|----------|---------------------------------|--------------------------------|
| CRIMINAL DAMAGE & ARSON | 52 | 39 | 13 | 33.33% | 6 | 11.54% |
| DRUG OFFENCES | 22 | 13 | 9 | 69.23% | 8 | 36.36% |
| MISCELLANEOUS CRIMES AGAINST SOCIETY | 5 | 6 | -1 | -16.67% | 2 | 40.00% |
| POSSESSION OF WEAPONS OFFENCES | 5 | 6 | -1 | -16.67% | 2 | 40.00% |
| PUBLIC DISORDER | 37 | 8 | 29 | 362.50% | 3 | 8.11% |
| ROBBERY | 11 | 11 | 0 | 0.00% | 4 | 36.36% |
| SEXUAL OFFENCES | 25 | 16 | 9 | 56.25% | 1 | 4.00% |
| THEFT OFFENCES | 170 | 119 | 51 | 42.86% | 11 | 6.47% |
| VIOLENCE AGAINST THE PERSON | 220 | 163 | 57 | 34.97% | 17 | 7.73% |
| Sum: | 547 | 381 | 166 | 43.57% | 54 | 9.87% |



Crime Crime Count current - Crime Count previous

| Crime Group | Current 12 Months | Previous 12 Months | +/- Crime | % Change | Number of Resolved Crimes | Resolution Rate (12 Months) |
|--------------------------------------|----------------------|-----------------------|-----------|----------|---------------------------------|--------------------------------|
| CRIMINAL DAMAGE & ARSON | 74 | 76 | -2 | -2.63% | 7 | 9.46% |
| DRUG OFFENCES | 12 | 20 | -8 | -40.00% | 15 | 125.00% |
| MISCELLANEOUS CRIMES AGAINST SOCIETY | 21 | 11 | 10 | 90.91% | 5 | 23.81% |
| POSSESSION OF WEAPONS OFFENCES | 8 | 8 | 0 | 0.00% | 1 | 12.50% |
| PUBLIC DISORDER | 36 | 28 | 8 | 28.57% | 7 | 19.44% |
| ROBBERY | 12 | 3 | 9 | 300.00% | 0 | 0.00% |
| SEXUAL OFFENCES | 28 | 35 | -7 | -20.00% | 4 | 14.29% |
| THEFT OFFENCES | 316 | 322 | -6 | -1.86% | 23 | 7.28% |
| VIOLENCE AGAINST THE PERSON | 285 | 262 | 23 | 8.78% | 49 | 17.19% |
| Sum: | 792 | 765 | 27 | 3.53% | 111 | 14.02% |

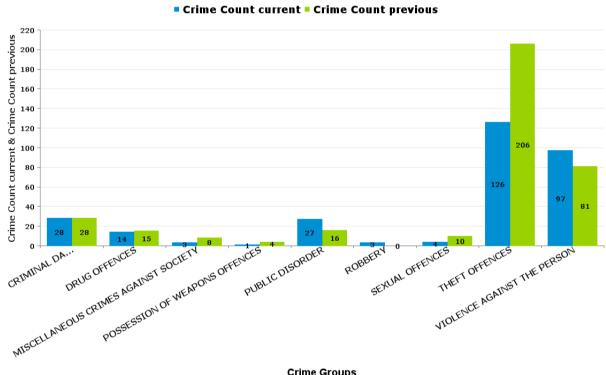
ST MICHAELS AND WICKSTEED



Crime Crime Count current - Crime Count previous

ST PETERS

| Crime Group | Current 12 Months | Previous 12 Months | +/- Crime | % Change | Number of Resolved Crimes | Resolution Rate (12 Months) |
|--------------------------------------|----------------------|-----------------------|-----------|----------|---------------------------------|--------------------------------|
| CRIMINAL DAMAGE & ARSON | 28 | 28 | 0 | 0.00% | 6 | 21.43% |
| DRUG OFFENCES | 14 | 15 | -1 | -6.67% | 5 | 35.71% |
| MISCELLANEOUS CRIMES AGAINST SOCIETY | 3 | 8 | -5 | -62.50% | 1 | 33.33% |
| POSSESSION OF WEAPONS OFFENCES | 1 | 4 | -3 | -75.00% | 1 | 100.00% |
| PUBLIC DISORDER | 27 | 16 | 11 | 68.75% | 6 | 22.22% |
| ROBBERY | 3 | 0 | 3 | #DIV/0 | 0 | 0.00% |
| SEXUAL OFFENCES | 4 | 10 | -6 | -60.00% | 2 | 50.00% |
| THEFT OFFENCES | 126 | 206 | -80 | -38.83% | 15 | 11.90% |
| VIOLENCE AGAINST THE PERSON | 97 | 81 | 16 | 19.75% | 24 | 24.74% |
| Sum: | 303 | 368 | -65 | -17.66% | 60 | 19.80% |



Crime

| Crime Group | Current 12 Months | Previous 12 Months | +/- Crime | % Change | Number of Resolved Crimes | Resolution Rate (12 Months) |
|--------------------------------------|----------------------|-----------------------|-----------|----------|---------------------------------|--------------------------------|
| CRIMINAL DAMAGE & ARSON | 143 | 136 | 7 | 5.15% | 35 | 24.48% |
| DRUG OFFENCES | 64 | 59 | 5 | 8.47% | 52 | 81.25% |
| MISCELLANEOUS CRIMES AGAINST SOCIETY | 18 | 21 | -3 | -14.29% | 4 | 22.22% |
| POSSESSION OF WEAPONS OFFENCES | 20 | 21 | -1 | -4.76% | 15 | 75.00% |
| PUBLIC DISORDER | 110 | 95 | 15 | 15.79% | 34 | 30.91% |
| ROBBERY | 32 | 31 | 1 | 3.23% | 7 | 21.88% |
| SEXUAL OFFENCES | 45 | 55 | -10 | -18.18% | 4 | 8.89% |
| THEFT OFFENCES | 658 | 826 | -168 | -20.34% | 149 | 22.64% |
| VIOLENCE AGAINST THE PERSON | 571 | 481 | 90 | 18.71% | 101 | 17.69% |
| Sum: | 1661 | 1725 | -64 | -3.71% | 401 | 24.14% |

WILLIAM KNIBB

Crime Crime Count current - Crime Count previous

