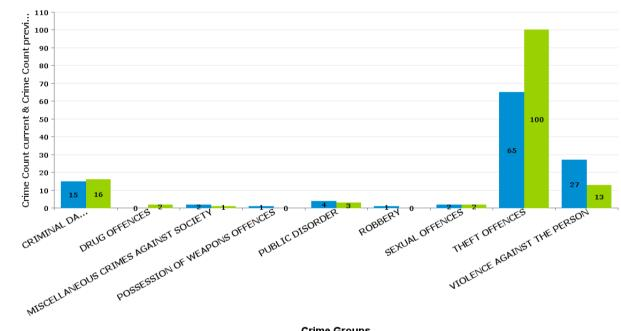
Kettering Rural

QUEEN ELEANOR	AND BUCCLEUCH
----------------------	---------------

Crime Group	Current 12 Months	Previous 12 Months	+/- Crime	% Change	Number of Resolved Crimes	Resolution Rate (12 Months)
CRIMINAL DAMAGE & ARSON	15	16	-1	-6.25%	1	6.67%
DRUG OFFENCES	0	2	-2	-100.00%	0	#DIV/0
MISCELLANEOUS CRIMES AGAINST SOCIETY	2	1	1	100.00%	0	0.00%
POSSESSION OF WEAPONS OFFENCES	1	0	1	#DIV/0	0	0.00%
PUBLIC DISORDER	4	3	1	33.33%	0	0.00%
ROBBERY	1	0	1	#DIV/0	0	0.00%
SEXUAL OFFENCES	2	2	0	0.00%	1	50.00%
THEFT OFFENCES	65	100	-35	-35.00%	1	1.54%
VIOLENCE AGAINST THE PERSON	27	13	14	107.69%	5	18.52%
Sum:	117	137	-20	-14.60%	8	6.84%



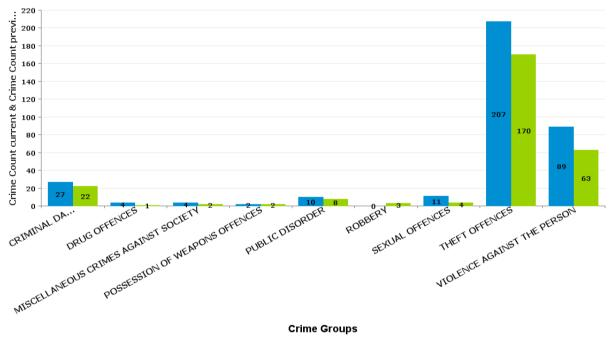


Crime Groups

SLADE

Crime Group	Current 12 Months	Previous 12 Months	+/- Crime	% Change	Number of Resolved Crimes	Resolution Rate (12 Months)
CRIMINAL DAMAGE & ARSON	27	22	5	22.73%	3	11.11%
DRUG OFFENCES	4	1	3	300.00%	2	50.00%
MISCELLANEOUS CRIMES AGAINST SOCIETY	4	2	2	100.00%	0	0.00%
POSSESSION OF WEAPONS OFFENCES	2	2	0	0.00%	1	50.00%
PUBLIC DISORDER	10	8	2	25.00%	1	10.00%
ROBBERY	0	3	-3	-100.00%	1	#DIV/0
SEXUAL OFFENCES	11	4	7	175.00%	0	0.00%
THEFT OFFENCES	207	170	37	21.76%	8	3.86%
VIOLENCE AGAINST THE PERSON	89	63	26	41.27%	5	5.62%
Sum:	354	275	79	28.73%	21	5.93%

Crime Crime Count current - Crime Count previous

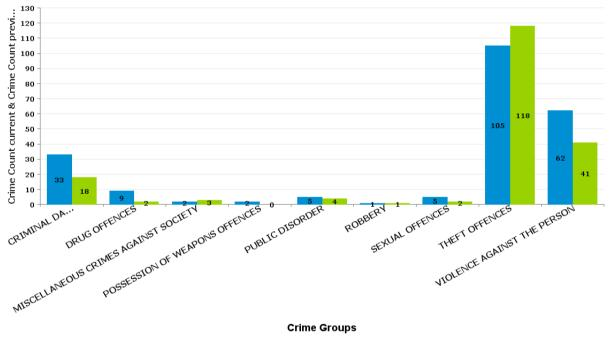


Crime Groups

WELLAND

Crime Group	Current 12 Months	Previous 12 Months	+/- Crime	% Change	Number of Resolved Crimes	Resolution Rate (12 Months)
CRIMINAL DAMAGE & ARSON	33	18	15	83.33%	1	3.03%
DRUG OFFENCES	9	2	7	350.00%	2	22.22%
MISCELLANEOUS CRIMES AGAINST SOCIETY	2	3	-1	-33.33%	1	50.00%
POSSESSION OF WEAPONS OFFENCES	2	0	2	#DIV/0	0	0.00%
PUBLIC DISORDER	5	4	1	25.00%	1	20.00%
ROBBERY	1	1	0	0.00%	0	0.00%
SEXUAL OFFENCES	5	2	3	150.00%	1	20.00%
THEFT OFFENCES	105	118	-13	-11.02%	5	4.76%
VIOLENCE AGAINST THE PERSON	62	41	21	51.22%	17	27.42%
Sum:	224	189	35	18.52%	28	12.50%





Crime Groups