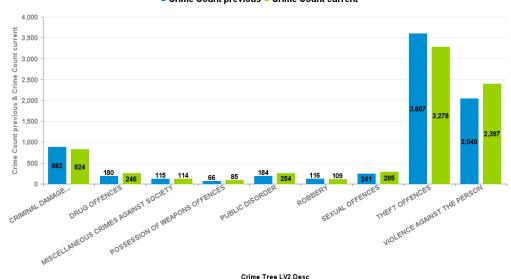
KETTERING BOROUGH

Current 12 Months 2017-09 2018-08

Previous 12 Months 2016-09 2017-08

Crime Group	Current 12 mths	Previous 12 mths	+/- Crime	% Change	Number of resolved Crimes	Resolved Rate (past 12mths)
CRIMINAL DAMAGE & ARSON	824	882	-58	-6.58%	115	13.96%
DRUG OFFENCES	246	180	66	36.67%	171	69.51%
MISCELLANEOUS CRIMES AGAINST SOCIETY	114	115	-1	-0.87%	23	20.18%
POSSESSION OF WEAPONS OFFENCES	85	66	19	28.79%	36	42.35%
PUBLIC DISORDER	254	184	70	38.04%	76	29.92%
ROBBERY	109	116	-7	-6.03%	28	25.69%
SEXUAL OFFENCES	285	241	44	18.26%	30	10.53%
THEFT OFFENCES	3278	3607	-329	-9.12%	323	9.85%
VIOLENCE AGAINST THE PERSON	2397	2040	357	17.50%	467	19.48%



All Crime Crime Count previous - Crime Count current

Crime Tree LV2 Desc

Crime Reports by CSP Sector and Ward

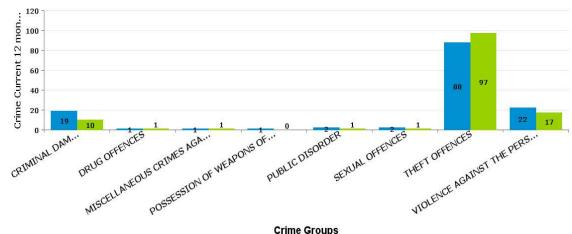
KETTERING RURAL

QUEEN ELEANOR AND BUCCLEUCH

Crime Group	Current 12 mths	Previous 12 mths	+/- Crime	% Change	Number of resolved Crimes	Resolved Rate (past 12mths)
CRIMINAL DAMAGE & ARSON	19	10	9	90.00%	1	5.26%
DRUG OFFENCES	1	1	0	0.00%		
MISCELLANEOUS CRIMES AGAINST SOCIETY	1	1	0	0.00%		
POSSESSION OF WEAPONS OFFENCES	1	0	1	-100.00%		
PUBLIC DISORDER	2	1	1	100.00%		
ROBBERY	0	0	0	-100.00%	1	
SEXUAL OFFENCES	2	1	1	100.00%		
THEFT OFFENCES	88	97	-9	-9.28%	3	3.41%
VIOLENCE AGAINST THE PERSON	22	17	5	29.41%	8	36.36%

Crime



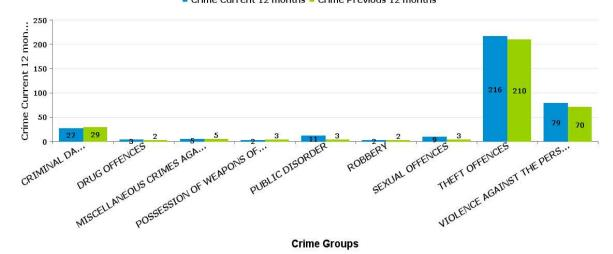


Crime Groups

SLADE

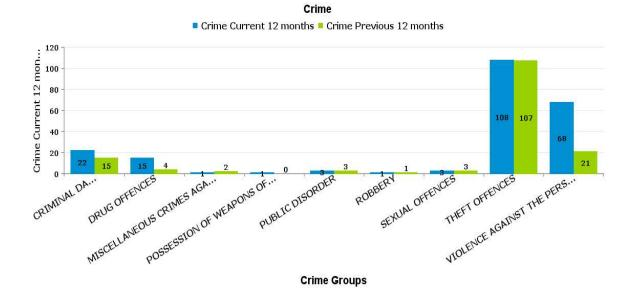
Crime Group	Current 12 mths	Previous 12 mths	+/- Crime	% Change	Number of resolved Crimes	Resolved Rate (past 12mths)
CRIMINAL DAMAGE & ARSON	27	29	-2	-6.90%	4	14.81%
DRUG OFFENCES	3	2	1	50.00%	2	66.67%
MISCELLANEOUS CRIMES AGAINST SOCIETY	5	5	0	0.00%		
POSSESSION OF WEAPONS OFFENCES	2	3	-1	-33.33%	1	50.00%
PUBLIC DISORDER	11	3	8	266.67%	7	63.64%
ROBBERY	2	2	0	0.00%		
SEXUAL OFFENCES	9	3	6	200.00%	1	11.11%
THEFT OFFENCES	216	210	6	2.86%	10	4.63%
VIOLENCE AGAINST THE PERSON	79	70	9	12.86%	9	11.39%

Crime Crime Current 12 months
Crime Previous 12 months



WELLAND

Crime Group	Current 12 mths	Previous 12 mths	+/- Crime	% Change	Number of resolved Crimes	Resolved Rate (past 12mths)
CRIMINAL DAMAGE & ARSON	22	15	7	46.67%	10	45.45%
DRUG OFFENCES	15	4	11	275.00%	19	126.67%
MISCELLANEOUS CRIMES AGAINST SOCIETY	1	2	-1	-50.00%	2	200.00%
POSSESSION OF WEAPONS OFFENCES	1	0	1	-100.00%	3	300.00%
PUBLIC DISORDER	3	3	0	0.00%	5	166.67%
ROBBERY	1	1	0	0.00%	2	200.00%
SEXUAL OFFENCES	3	3	0	0.00%	6	200.00%
THEFT OFFENCES	108	107	1	0.93%	11	10.19%
VIOLENCE AGAINST THE PERSON	68	21	47	223.81%	44	64.71%



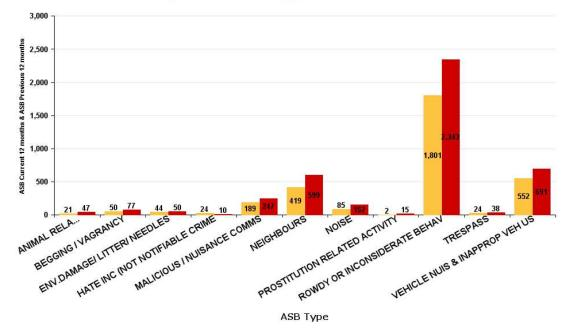
ASB Reports by CSP Sector and Ward

ASB Type Current 12 Previous 12 +/- Crime % Change mths mths 21 47 -26 -55.32% ANIMAL RELATED INC ANTI-SOCIAL 50 77 -27 -35.06% BEGGING / VAGRANCY 44 50 -6 -12.00% ENV.DAMAGE/ LITTER/ NEEDLES 10 140.00% 24 14 HATE INC (NOT NOTIFIABLE CRIME 189 247 -58 -23.48% MALICIOUS / NUISANCE COMMS -180 -30.05% 419 599 NEIGHBOURS -44.08% 85 152 -67 NOISE 2 15 -13 -86.67% PROSTITUTION RELATED ACTIVITY 1801 2343 -542 -23.13% ROWDY OR INCONSIDERATE BEHAV -36.84% 38 24 -14 TRESPASS 552 691 -139 -20.12% VEHICLE NUIS & INAPPROP VEH US 3211 4269 -1058 -24.78% Sum:

KETTERING BOROUGH ASB

ASB

ASB Current 12 months ASB Previous 12 months



ASB Reports by CSP Sector and Ward

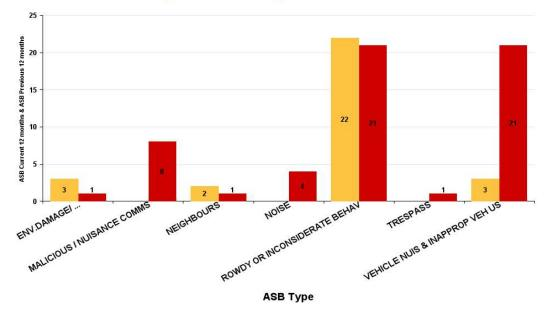
KETTERING RURAL ASB

Queen Eleanor and Buccleuch

ASB Type	Current 12 Months 2017- 09 2018-08	12 Months 2016-09 2017-08		% Change
ENV.DAMAGE/ LITTER/ NEEDLES	3	1	2	200.00%
MALICIOUS / NUISANCE COMMS		8	-8	-100.00%
NEIGHBOURS	2	1	1	100.00%
NOISE		4	-4	-100.00%
ROWDY OR INCONSIDERATE BEHAV	22	21	1	4.76%
TRESPASS		1	-1	-100.00%
VEHICLE NUIS & INAPPROP VEH US	3	21	-18	-85.71%
Sum:	30	57	-27	-47.37%

ASB

ASB Current 12 months E ASB Previous 12 months

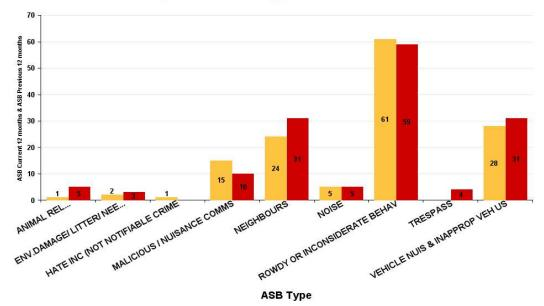


Slade

ASB Type	Current 12 Months 2017- 09 2018-08	12 Months 2016-09 2017-08	+/- Crime	% Change
ANIMAL RELATED INC ANTI-SOCIAL	1	5	-4	-80.00%
ENV.DAMAGE/ LITTER/ NEEDLES	2	3	-1	-33.33%
HATE INC (NOT NOTIFIABLE CRIME	1		1	-100.00%
MALICIOUS / NUISANCE COMMS	15	10	5	50.00%
NEIGHBOURS	24	31	-7	-22.58%
NOISE	5	5	0	0.00%
ROWDY OR INCONSIDERATE BEHAV	61	59	2	3.39%
TRESPASS		4	-4	-100.00%
VEHICLE NUIS & INAPPROP VEH US	28	31	-3	-9.68%
Sum:	137	148	-11	-7.43%

ASB

ASB Current 12 months ASB Previous 12 months



Welland

ASB Type	Current 12 Months 2017- 09 2018-08	12 Months 2016-09 2017-08	+/- Crime	% Change
ANIMAL RELATED INC ANTI-SOCIAL	1	5	-4	-80.00%
ENV.DAMAGE/ LITTER/ NEEDLES		2	-2	-100.00%
MALICIOUS / NUISANCE COMMS	2	6	-4	-66.67%
NEIGHBOURS		6	-6	-100.00%
ROWDY OR INCONSIDERATE BEHAV	20	11	9	81.82%
TRESPASS		2	-2	-100.00%
VEHICLE NUIS & INAPPROP VEH US	14	23	-9	-39.13%
Sum:	37	55	-18	-32.73%

ASB

ASB Current 12 months ASB Previous 12 months

