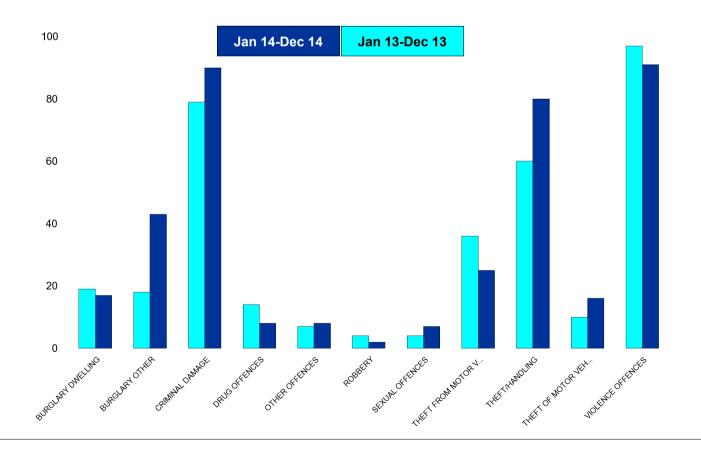
# **A6 Towns Forum Report**

### K006 & K007 Desborough - Crime

HO Group	No of Crimes (Jan 14-Dec 14)	No of Crimes (Jan 13-Dec 13)	+/- Crime	% Change		
BURGLARY DWELLING	17	19	-2	-11%		
BURGLARY OTHER	43	18	25	139%		
CRIMINAL DAMAGE	90	79	11	14%		
DRUG OFFENCES	8	14	-6	-43%		
OTHER OFFENCES	8	7	1	14%		
ROBBERY	2	4	-2	-50%		
SEXUAL OFFENCES	7	4	3	75%		
THEFT FROM MOTOR VEHICLES	25	36	-11	-31%		
THEFT/HANDLING	80	60	20	33%		
THEFT OF MOTOR VEHICLES	16	10	6	60%		
VIOLENCE OFFENCES	91	97	-6	-6%		
Sum:	387	348	39	11%		

No of Resolved Outcome Crimes	Detection Rate (Past 12 Months)
1	6%
1	2%
10	11%
7	88%
8	100%
0	0%
0	0%
0	0%
14	18%
2	13%
36	40%
79	20%

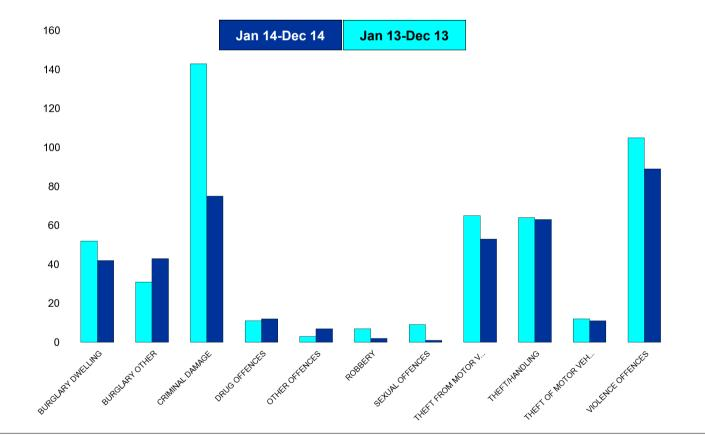


## **A6 Towns Forum Report**

## K012 Rothwell - Crime

HO Group	No of Crimes (Jan 14-Dec 14)	No of Crimes (Jan 13-Dec 13)	+/- Crime	% Change
BURGLARY DWELLING	42	52	-10	-19%
BURGLARY OTHER	43	31	12	39%
CRIMINAL DAMAGE	75	143	-68	-48%
DRUG OFFENCES	12	11	1	9%
OTHER OFFENCES	7	3	4	133%
ROBBERY	2	7	-5	-71%
SEXUAL OFFENCES	1	9	-8	-89%
THEFT FROM MOTOR VEHICLES	53	65	-12	-18%
THEFT/HANDLING	63	64	-1	-2%
THEFT OF MOTOR VEHICLES	11	12	-1	-8%
VIOLENCE OFFENCES	89	105	-16	-15%
Sum:	398	502	-104	-21%

No of Resolved Outcome Crimes	Detection Rate (Past 12 Months)
4	10%
3	7%
15	20%
12	100%
5	71%
0	0%
1	100%
0	0%
28	44%
6	55%
30	34%
104	26%

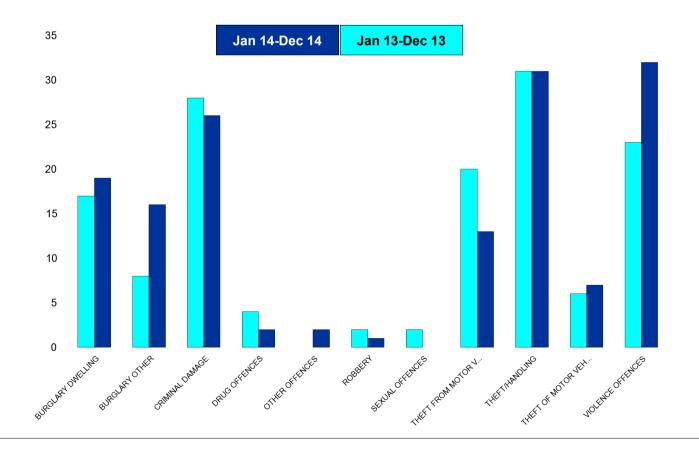


# **A6 Towns Forum Report**

### K003 Barton - Crime

HO Group	No of Crimes (Jan 14-Dec 14)	No of Crimes (Jan 13-Dec 13)	+/- Crime	% Change
BURGLARY DWELLING	19	17	2	12%
BURGLARY OTHER	16	8	8	100%
CRIMINAL DAMAGE	26	28	-2	-7%
DRUG OFFENCES	2	4	-2	-50%
OTHER OFFENCES	2	0	2	0%
ROBBERY	1	2	-1	-50%
SEXUAL OFFENCES	0	2	-2	-100%
THEFT FROM MOTOR VEHICLES	13	20	-7	-35%
THEFT/HANDLING	31	31	0	0%
THEFT OF MOTOR VEHICLES	7	6	1	17%
VIOLENCE OFFENCES	32	23	9	39%
Sum:	149	141	8	6%

No of Resolved Outcome Crimes	Detection Rate (Past 12 Months)
1	5%
0	0%
4	15%
2	100%
0	0%
0	0%
1	0%
0	0%
6	19%
2	29%
11	34%
27	18%

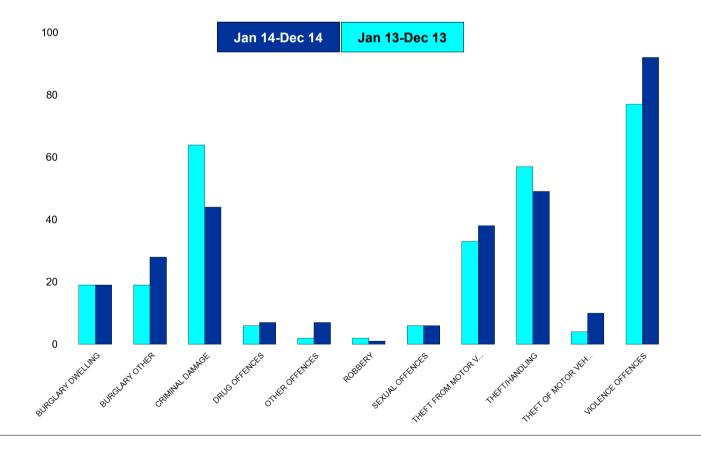


# **A6 Towns Forum Report**

### **K005 Burton Latimer - Crime**

HO Group	No of Crimes (Jan 14-Dec 14)	No of Crimes (Jan 13-Dec 13)	+/- Crime	% Change
BURGLARY DWELLING	19	19	0	0%
BURGLARY OTHER	28	19	9	47%
CRIMINAL DAMAGE	44	64	-20	-31%
DRUG OFFENCES	7	6	1	17%
OTHER OFFENCES	7	2	5	250%
ROBBERY	1	2	-1	-50%
SEXUAL OFFENCES	6	6	0	0%
THEFT FROM MOTOR VEHICLES	38	33	5	15%
THEFT/HANDLING	49	57	-8	-14%
THEFT OF MOTOR VEHICLES	10	4	6	150%
VIOLENCE OFFENCES	92	77	15	19%
Sum:	301	289	12	4%

No of Resolved Outcome Crimes	Detection Rate (Past 12 Months)
0	0%
1	4%
3	7%
9	129%
4	57%
0	0%
1	17%
6	16%
11	22%
2	20%
32	35%
69	23%

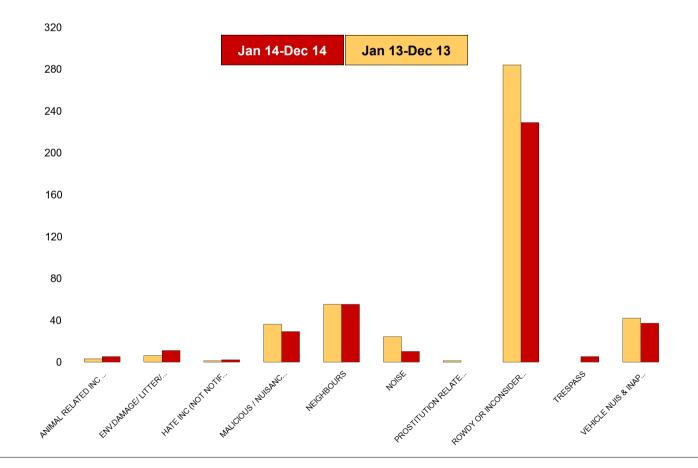


Dated: 05 JAN 2015 13:56

# **A6 Towns Forum Report**

## K006 & K007 Desborough ASB

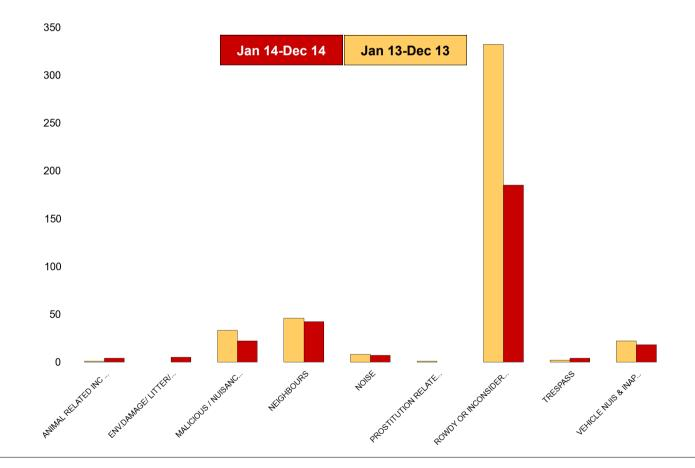
NSIR Closing Cat. 1 Desc	No of Incidents (Jan 14-Dec 14)	No of Incidents (Jan 13-Dec 13)	+/- Incidents	% Change Incidents
ANIMAL RELATED INC ANTI-SOCIAL	5	3	2	67%
ENV.DAMAGE/ LITTER/ NEEDLES	11	6	5	83%
HATE INC (NOT NOTIFIABLE CRIME	2	1	1	100%
MALICIOUS / NUISANCE COMMS	29	36	-7	-19%
NEIGHBOURS	55	55	0	0%
NOISE	10	24	-14	-58%
PROSTITUTION RELATED ACTIVITY	0	1	-1	-100%
ROWDY OR INCONSIDERATE BEHAV	229	284	-55	-19%
TRESPASS	5	0	5	0%
VEHICLE NUIS & INAPPROP VEH US	37	42	-5	-12%
Sum:	383	452	-69	-15%



# **A6 Towns Forum Report**

## **K012 Rothwell ASB**

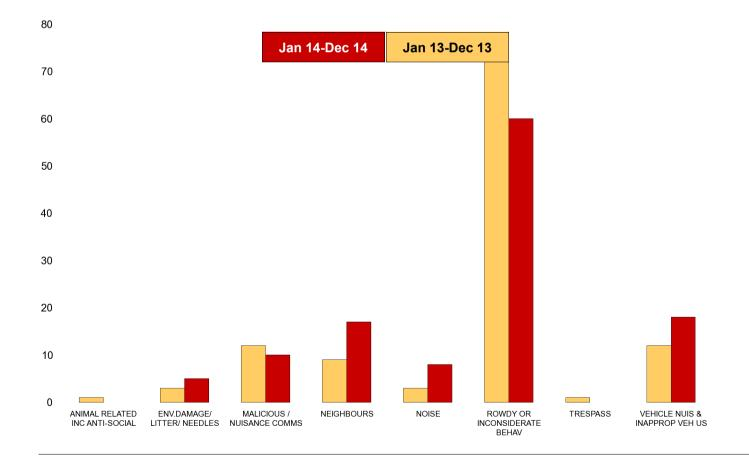
NSIR Closing Cat. 1 Desc	No of Incidents (Jan 14-Dec 14)	No of Incidents (Jan 13-Dec 13)	+/- Incidents	% Change Incidents
ANIMAL RELATED INC ANTI-SOCIAL	4	1	3	300%
ENV.DAMAGE/ LITTER/ NEEDLES	5	0	5	0%
MALICIOUS / NUISANCE COMMS	22	33	-11	-33%
NEIGHBOURS	42	46	-4	-9%
NOISE	7	8	-1	-13%
PROSTITUTION RELATED ACTIVITY	0	1	-1	-100%
ROWDY OR INCONSIDERATE BEHAV	185	332	-147	-44%
TRESPASS	4	2	2	100%
VEHICLE NUIS & INAPPROP VEH US	18	22	-4	-18%
Sum:	287	445	-158	-36%



# **A6 Towns Forum Report**

## **K003 Barton ASB**

NSIR Closing Cat. 1 Desc	No of Incidents (Jan 14-Dec 14)	No of Incidents (Jan 13-Dec 13)	+/- Incidents	% Change Incidents
ANIMAL RELATED INC ANTI-SOCIAL	0	1	-1	-100%
ENV.DAMAGE/ LITTER/ NEEDLES	5	3	2	67%
MALICIOUS / NUISANCE COMMS	10	12	-2	-17%
NEIGHBOURS	17	9	8	89%
NOISE	8	3	5	167%
ROWDY OR INCONSIDERATE BEHAV	60	76	-16	-21%
TRESPASS	0	1	-1	-100%
VEHICLE NUIS & INAPPROP VEH US	18	12	6	50%
Sum:	118	117	1	1%



Dated: 05 JAN 2015 13:56

# **A6 Towns Forum Report**

## **K005 Latimer ASB**

NSIR Closing Cat. 1 Desc	No of Incidents (Jan 14-Dec 14)	No of Incidents (Jan 13-Dec 13)	+/- Incidents	% Change Incidents
ANIMAL RELATED INC ANTI-SOCIAL	5	6	-1	-17%
ENV.DAMAGE/ LITTER/ NEEDLES	2	5	-3	-60%
MALICIOUS / NUISANCE COMMS	34	32	2	6%
NEIGHBOURS	58	29	29	100%
NOISE	10	15	-5	-33%
ROWDY OR INCONSIDERATE BEHAV	133	165	-32	-19%
TRESPASS	1	2	-1	-50%
VEHICLE NUIS & INAPPROP VEH US	25	20	5	25%
Sum:	268	274	-6	-2%

