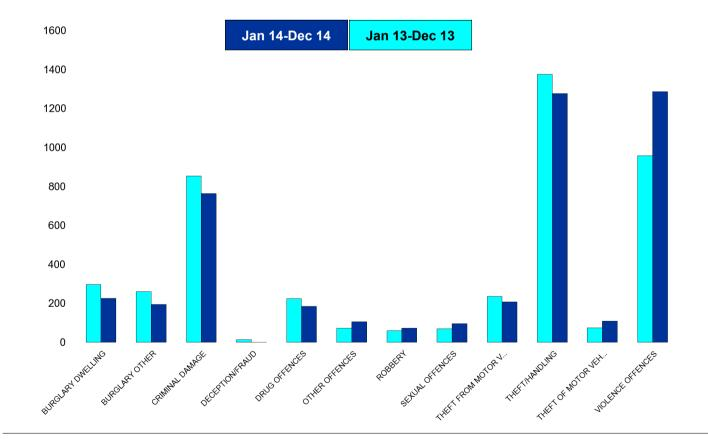
Kettering Town SCT - Crime

| HO Group | No of Crimes (Jan 14-Dec 14) | No of Crimes (Jan 13-Dec 13) | +/- Crime | % Change |
|---------------------------|------------------------------------|------------------------------------|-----------|----------|
| BURGLARY DWELLING | 225 | 297 | -72 | -24% |
| BURGLARY OTHER | 195 | 260 | -65 | -25% |
| CRIMINAL DAMAGE | 763 | 854 | -91 | -11% |
| DECEPTION/FRAUD | 1 | 13 | -12 | -92% |
| DRUG OFFENCES | 185 | 224 | -39 | -17% |
| OTHER OFFENCES | 106 | 72 | 34 | 47% |
| ROBBERY | 72 | 59 | 13 | 22% |
| SEXUAL OFFENCES | 96 | 69 | 27 | 39% |
| THEFT FROM MOTOR VEHICLES | 207 | 236 | -29 | -12% |
| THEFT/HANDLING | 1276 | 1375 | -99 | -7% |
| THEFT OF MOTOR VEHICLES | 108 | 75 | 33 | 44% |
| VIOLENCE OFFENCES | 1287 | 958 | 329 | 34% |
| Sum: | 4521 | 4492 | 29 | 1% |

| No of Resolved Outcome Crimes | Detection Rate (Past 12 Months) |
|--|--|
| 29 | 13% |
| 15 | 8% |
| 151 | 20% |
| 2 | 200% |
| 149 | 81% |
| 63 | 59% |
| 24 | 33% |
| 21 | 22% |
| 11 | 5% |
| 416 | 33% |
| 26 | 24% |
| 427 | 33% |
| 1334 | 30% |

Dated: 05 JAN 2015 14:13

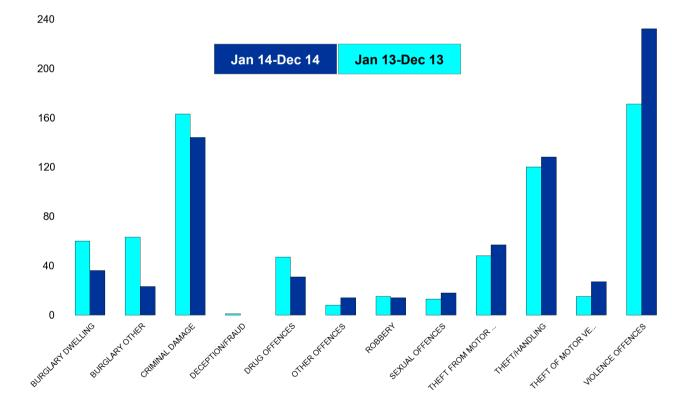


Kettering Town Forum Report

All Saints

| HO Group | No of Crimes (Jan 14-Dec 14) | No of Crimes (Jan 13-Dec 13) | +/- Crime | % Change |
|---------------------------|------------------------------------|------------------------------------|-----------|----------|
| BURGLARY DWELLING | 36 | 60 | -24 | -40% |
| BURGLARY OTHER | 23 | 63 | -40 | -63% |
| CRIMINAL DAMAGE | 144 | 163 | -19 | -12% |
| DECEPTION/FRAUD | 0 | 1 | -1 | -100% |
| DRUG OFFENCES | 31 | 47 | -16 | -34% |
| OTHER OFFENCES | 14 | 8 | 6 | 75% |
| ROBBERY | 14 | 15 | -1 | -7% |
| SEXUAL OFFENCES | 18 | 13 | 5 | 38% |
| THEFT FROM MOTOR VEHICLES | 57 | 48 | 9 | 19% |
| THEFT/HANDLING | 128 | 120 | 8 | 7% |
| THEFT OF MOTOR VEHICLES | 27 | 15 | 12 | 80% |
| VIOLENCE OFFENCES | 232 | 171 | 61 | 36% |
| Sum: | 724 | 724 | 0 | 0% |

| No of Resolved Outcome Crimes | Detection Rate (Past 12 Months) |
|--|--|
| 6 | 17% |
| 2 | 9% |
| 22 | 15% |
| 0 | 0% |
| 26 | 84% |
| 9 | 64% |
| 3 | 21% |
| 5 | 28% |
| 2 | 4% |
| 35 | 27% |
| 9 | 33% |
| 71 | 31% |
| 190 | 26% |

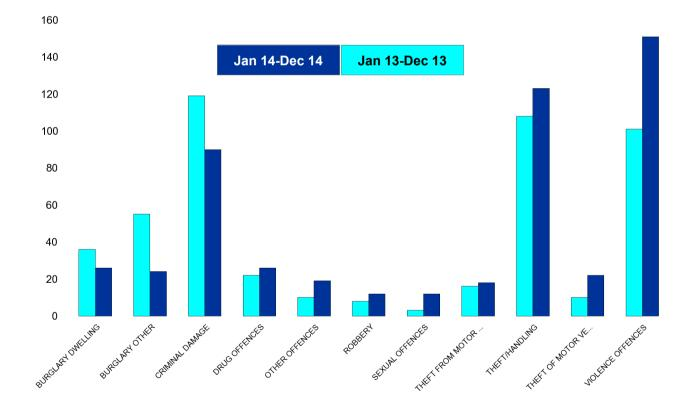


Kettering Town Forum Report

Avondale Grange

| HO Group | No of Crimes (Jan 14-Dec 14) | No of Crimes (Jan 13-Dec 13) | +/- Crime | % Change |
|---------------------------|------------------------------------|------------------------------------|-----------|----------|
| BURGLARY DWELLING | 26 | 36 | -10 | -28% |
| BURGLARY OTHER | 24 | 55 | -31 | -56% |
| CRIMINAL DAMAGE | 90 | 119 | -29 | -24% |
| DRUG OFFENCES | 26 | 22 | 4 | 18% |
| OTHER OFFENCES | 19 | 10 | 9 | 90% |
| ROBBERY | 12 | 8 | 4 | 50% |
| SEXUAL OFFENCES | 12 | 3 | 9 | 300% |
| THEFT FROM MOTOR VEHICLES | 18 | 16 | 2 | 13% |
| THEFT/HANDLING | 123 | 108 | 15 | 14% |
| THEFT OF MOTOR VEHICLES | 22 | 10 | 12 | 120% |
| VIOLENCE OFFENCES | 151 | 101 | 50 | 50% |
| Sum: | 523 | 488 | 35 | 7% |

| No of Resolved Outcome Crimes | Detection Rate (Past 12 Months) |
|--|--|
| 5 | 19% |
| 3 | 13% |
| 17 | 19% |
| 20 | 77% |
| 9 | 47% |
| 4 | 33% |
| 0 | 0% |
| 3 | 17% |
| 46 | 37% |
| 3 | 14% |
| 54 | 36% |
| 164 | 31% |

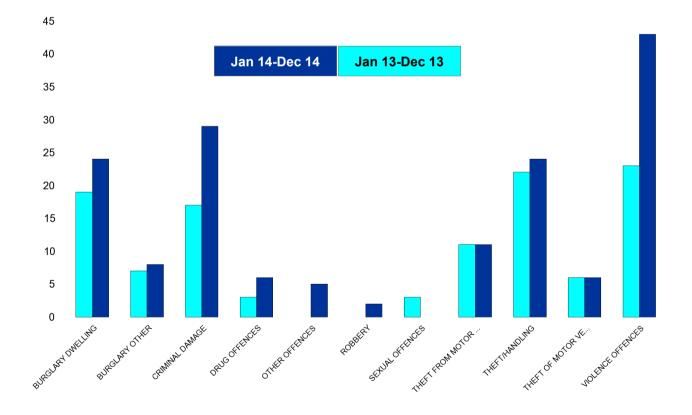


Kettering Town Forum Report

Brambleside

| HO Group | No of Crimes (Jan 14-Dec 14) | No of Crimes (Jan 13-Dec 13) | +/- Crime | % Change |
|---------------------------|------------------------------------|------------------------------------|-----------|----------|
| BURGLARY DWELLING | 24 | 19 | 5 | 26% |
| BURGLARY OTHER | 8 | 7 | 1 | 14% |
| CRIMINAL DAMAGE | 29 | 17 | 12 | 71% |
| DRUG OFFENCES | 6 | 3 | 3 | 100% |
| OTHER OFFENCES | 5 | 0 | 5 | 0% |
| ROBBERY | 2 | 0 | 2 | 0% |
| SEXUAL OFFENCES | 0 | 3 | -3 | -100% |
| THEFT FROM MOTOR VEHICLES | 11 | 11 | 0 | 0% |
| THEFT/HANDLING | 24 | 22 | 2 | 9% |
| THEFT OF MOTOR VEHICLES | 6 | 6 | 0 | 0% |
| VIOLENCE OFFENCES | 43 | 23 | 20 | 87% |
| Sum: | 158 | 111 | 47 | 42% |

| No of Resolved Outcome Crimes | Detection Rate (Past 12 Months) |
|--|--|
| 0 | 0% |
| 0 | 0% |
| 2 | 7% |
| 2 | 33% |
| 0 | 0% |
| 2 | 100% |
| 2 | 0% |
| 0 | 0% |
| 5 | 21% |
| 3 | 50% |
| 14 | 33% |
| 30 | 19% |

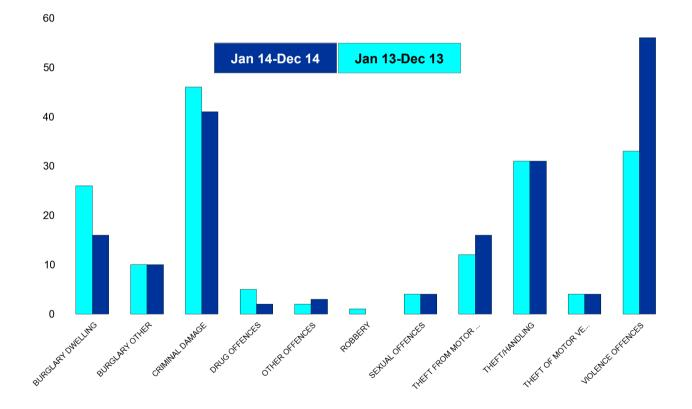


Ise Lodge

| HO Group | No of Crimes (Jan 14-Dec 14) | No of Crimes (Jan 13-Dec 13) | +/- Crime | % Change |
|---------------------------|------------------------------------|------------------------------------|-----------|----------|
| BURGLARY DWELLING | 16 | 26 | -10 | -38% |
| BURGLARY OTHER | 10 | 10 | 0 | 0% |
| CRIMINAL DAMAGE | 41 | 46 | -5 | -11% |
| DRUG OFFENCES | 2 | 5 | -3 | -60% |
| OTHER OFFENCES | 3 | 2 | 1 | 50% |
| ROBBERY | 0 | 1 | -1 | -100% |
| SEXUAL OFFENCES | 4 | 4 | 0 | 0% |
| THEFT FROM MOTOR VEHICLES | 16 | 12 | 4 | 33% |
| THEFT/HANDLING | 31 | 31 | 0 | 0% |
| THEFT OF MOTOR VEHICLES | 4 | 4 | 0 | 0% |
| VIOLENCE OFFENCES | 56 | 33 | 23 | 70% |
| Sum: | 183 | 174 | 9 | 5% |

| No of Resolved Outcome Crimes | Detection Rate (Past 12 Months) |
|--|--|
| 2 | 13% |
| 0 | 0% |
| 5 | 12% |
| 2 | 100% |
| 0 | 0% |
| 0 | 0% |
| 0 | 0% |
| 0 | 0% |
| 2 | 6% |
| 0 | 0% |
| 21 | 38% |
| 32 | 17% |

Dated: 05 JAN 2015 14:13

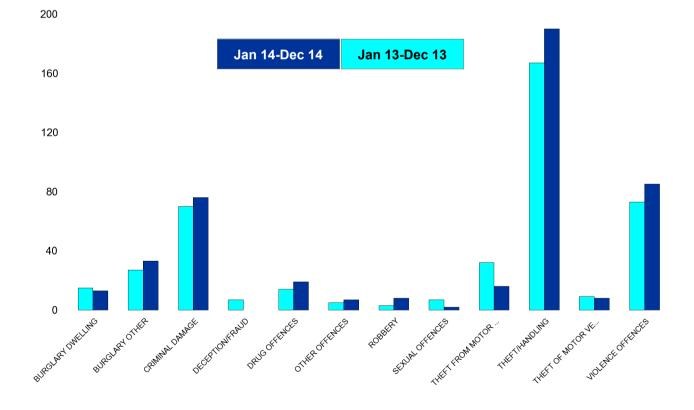


Kettering Town Forum Report

Northfield

| HO Group | No of Crimes (Jan 14-Dec 14) | No of Crimes (Jan 13-Dec 13) | +/- Crime | % Change |
|---------------------------|------------------------------------|------------------------------------|-----------|----------|
| BURGLARY DWELLING | 13 | 15 | -2 | -13% |
| BURGLARY OTHER | 33 | 27 | 6 | 22% |
| CRIMINAL DAMAGE | 76 | 70 | 6 | 9% |
| DECEPTION/FRAUD | 0 | 7 | -7 | -100% |
| DRUG OFFENCES | 19 | 14 | 5 | 36% |
| OTHER OFFENCES | 7 | 5 | 2 | 40% |
| ROBBERY | 8 | 3 | 5 | 167% |
| SEXUAL OFFENCES | 2 | 7 | -5 | -71% |
| THEFT FROM MOTOR VEHICLES | 16 | 32 | -16 | -50% |
| THEFT/HANDLING | 190 | 167 | 23 | 14% |
| THEFT OF MOTOR VEHICLES | 8 | 9 | -1 | -11% |
| VIOLENCE OFFENCES | 85 | 73 | 12 | 16% |
| Sum: | 457 | 429 | 28 | 7% |

| No of Resolved Outcome Crimes | Detection Rate (Past 12 Months) |
|--|--|
| 1 | 8% |
| 4 | 12% |
| 17 | 22% |
| 2 | 0% |
| 15 | 79% |
| 4 | 57% |
| 4 | 50% |
| 1 | 50% |
| 3 | 19% |
| 47 | 25% |
| 5 | 63% |
| 28 | 33% |
| 131 | 29% |



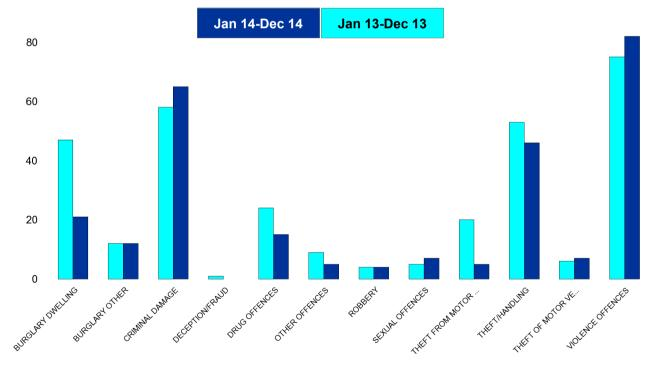
Kettering Town Forum Report

Pipers Hill

| HO Group | No of Crimes (Jan 14-Dec 14) | No of Crimes (Jan 13-Dec 13) | +/- Crime | % Change |
|---------------------------|------------------------------------|------------------------------------|-----------|----------|
| BURGLARY DWELLING | 21 | 47 | -26 | -55% |
| BURGLARY OTHER | 12 | 12 | 0 | 0% |
| CRIMINAL DAMAGE | 65 | 58 | 7 | 12% |
| DECEPTION/FRAUD | 0 | 1 | -1 | -100% |
| DRUG OFFENCES | 15 | 24 | -9 | -38% |
| OTHER OFFENCES | 5 | 9 | -4 | -44% |
| ROBBERY | 4 | 4 | 0 | 0% |
| SEXUAL OFFENCES | 7 | 5 | 2 | 40% |
| THEFT FROM MOTOR VEHICLES | 5 | 20 | -15 | -75% |
| THEFT/HANDLING | 46 | 53 | -7 | -13% |
| THEFT OF MOTOR VEHICLES | 7 | 6 | 1 | 17% |
| VIOLENCE OFFENCES | 82 | 75 | 7 | 9% |
| Sum: | 269 | 314 | -45 | -14% |

| No of Resolved Outcome Crimes | Detection Rate (Past 12 Months) |
|--|--|
| 3 | 14% |
| 0 | 0% |
| 9 | 14% |
| 0 | 0% |
| 12 | 80% |
| 2 | 40% |
| 1 | 25% |
| 4 | 57% |
| 1 | 20% |
| 13 | 28% |
| 0 | 0% |
| 21 | 26% |
| 66 | 25% |



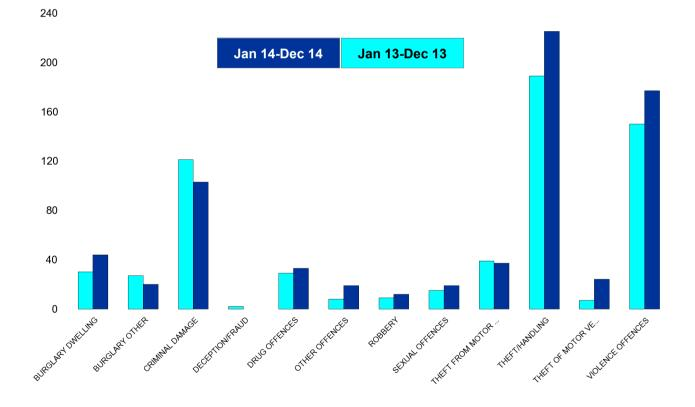


Kettering Town Forum Report

St Michaels and Wicksteed

| HO Group | No of Crimes (Jan 14-Dec 14) | No of Crimes (Jan 13-Dec 13) | +/- Crime | % Change |
|---------------------------|------------------------------------|------------------------------------|-----------|----------|
| BURGLARY DWELLING | 44 | 30 | 14 | 47% |
| BURGLARY OTHER | 20 | 27 | -7 | -26% |
| CRIMINAL DAMAGE | 103 | 121 | -18 | -15% |
| DECEPTION/FRAUD | 0 | 2 | -2 | -100% |
| DRUG OFFENCES | 33 | 29 | 4 | 14% |
| OTHER OFFENCES | 19 | 8 | 11 | 138% |
| ROBBERY | 12 | 9 | 3 | 33% |
| SEXUAL OFFENCES | 19 | 15 | 4 | 27% |
| THEFT FROM MOTOR VEHICLES | 37 | 39 | -2 | -5% |
| THEFT/HANDLING | 225 | 189 | 36 | 19% |
| THEFT OF MOTOR VEHICLES | 24 | 7 | 17 | 243% |
| VIOLENCE OFFENCES | 177 | 150 | 27 | 18% |
| Sum: | 713 | 626 | 87 | 14% |

| No of Resolved Outcome Crimes | Detection Rate (Past 12 Months) |
|--|--|
| 3 | 7% |
| 0 | 0% |
| 22 | 21% |
| 0 | 0% |
| 31 | 94% |
| 10 | 53% |
| 1 | 8% |
| 3 | 16% |
| 0 | 0% |
| 66 | 29% |
| 4 | 17% |
| 57 | 32% |
| 197 | 28% |

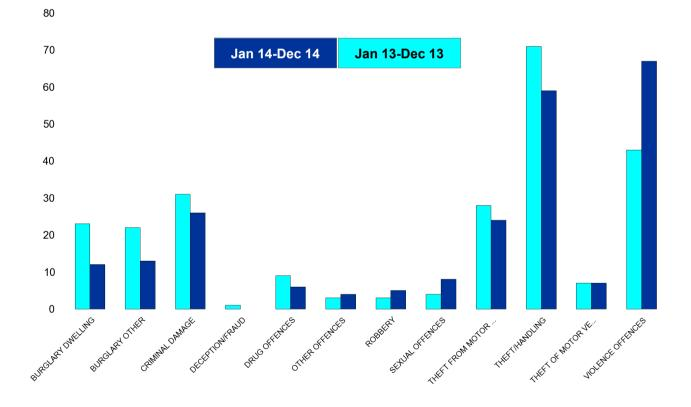


Kettering Town Forum Report

St Peters

| HO Group | No of Crimes (Jan 14-Dec 14) | No of Crimes (Jan 13-Dec 13) | +/- Crime | % Change |
|---------------------------|------------------------------------|------------------------------------|-----------|----------|
| BURGLARY DWELLING | 12 | 23 | -11 | -48% |
| BURGLARY OTHER | 13 | 22 | -9 | -41% |
| CRIMINAL DAMAGE | 26 | 31 | -5 | -16% |
| DECEPTION/FRAUD | 0 | 1 | -1 | -100% |
| DRUG OFFENCES | 6 | 9 | -3 | -33% |
| OTHER OFFENCES | 4 | 3 | 1 | 33% |
| ROBBERY | 5 | 3 | 2 | 67% |
| SEXUAL OFFENCES | 8 | 4 | 4 | 100% |
| THEFT FROM MOTOR VEHICLES | 24 | 28 | -4 | -14% |
| THEFT/HANDLING | 59 | 71 | -12 | -17% |
| THEFT OF MOTOR VEHICLES | 7 | 7 | 0 | 0% |
| VIOLENCE OFFENCES | 67 | 43 | 24 | 56% |
| Sum: | 231 | 245 | -14 | -6% |

| No of Resolved Outcome Crimes | Detection Rate (Past 12 Months) |
|--|--|
| 2 | 17% |
| 1 | 8% |
| 4 | 15% |
| 0 | 0% |
| 4 | 67% |
| 3 | 75% |
| 3 | 60% |
| 0 | 0% |
| 1 | 4% |
| 15 | 25% |
| 1 | 14% |
| 23 | 34% |
| 57 | 25% |

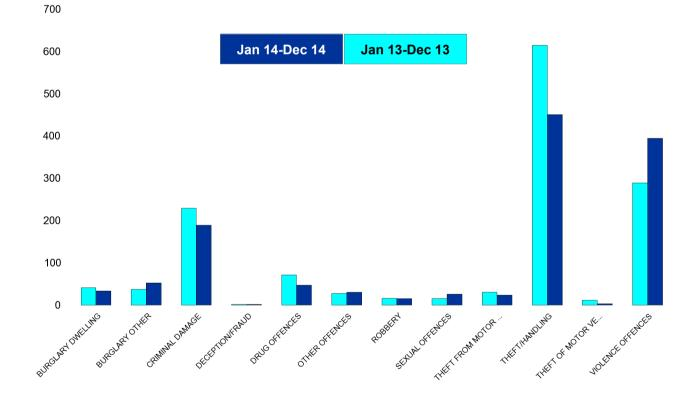


Kettering Town Forum Report

William Knibb

| HO Group | No of Crimes (Jan 14-Dec 14) | No of Crimes (Jan 13-Dec 13) | +/- Crime | % Change |
|---------------------------|------------------------------------|------------------------------------|-----------|----------|
| BURGLARY DWELLING | 33 | 41 | -8 | -20% |
| BURGLARY OTHER | 52 | 37 | 15 | 41% |
| CRIMINAL DAMAGE | 189 | 229 | -40 | -17% |
| DECEPTION/FRAUD | 1 | 1 | 0 | 0% |
| DRUG OFFENCES | 47 | 71 | -24 | -34% |
| OTHER OFFENCES | 30 | 27 | 3 | 11% |
| ROBBERY | 15 | 16 | -1 | -6% |
| SEXUAL OFFENCES | 26 | 15 | 11 | 73% |
| THEFT FROM MOTOR VEHICLES | 23 | 30 | -7 | -23% |
| THEFT/HANDLING | 450 | 614 | -164 | -27% |
| THEFT OF MOTOR VEHICLES | 3 | 11 | -8 | -73% |
| VIOLENCE OFFENCES | 394 | 289 | 105 | 36% |
| Sum: | 1263 | 1381 | -118 | -9% |

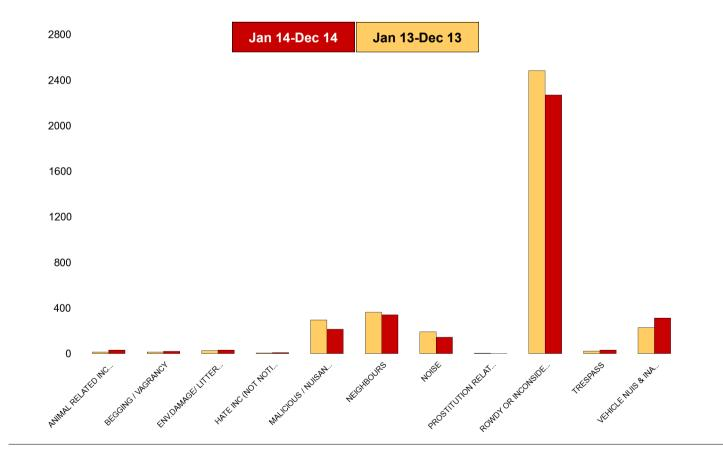
| No of Resolved Outcome Crimes | Detection Rate (Past 12 Months) |
|--|--|
| 7 | 21% |
| 5 | 10% |
| 53 | 28% |
| 0 | 0% |
| 37 | 79% |
| 26 | 87% |
| 6 | 40% |
| 6 | 23% |
| 1 | 4% |
| 187 | 42% |
| 1 | 33% |
| 138 | 35% |
| 467 | 37% |



Kettering Town Forum Report

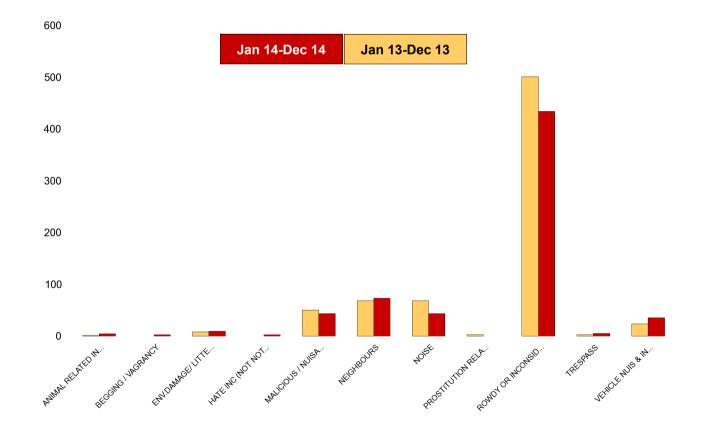
Kettering Town SCT - ASB

| NSIR Closing Cat. 1 Desc | No of Incidents (Jan 14-Dec 14) | No of Incidents (Jan 13-Dec 13) | +/- Incidents | % Change Incidents |
|--------------------------------|------------------------------------|------------------------------------|---------------|-----------------------|
| ANIMAL RELATED INC ANTI-SOCIAL | 31 | 16 | 15 | 94% |
| BEGGING / VAGRANCY | 22 | 16 | 6 | 38% |
| ENV.DAMAGE/ LITTER/ NEEDLES | 31 | 27 | 4 | 15% |
| HATE INC (NOT NOTIFIABLE CRIME | 9 | 7 | 2 | 29% |
| MALICIOUS / NUISANCE COMMS | 214 | 296 | -82 | -28% |
| NEIGHBOURS | 342 | 365 | -23 | -6% |
| NOISE | 145 | 192 | -47 | -24% |
| PROSTITUTION RELATED ACTIVITY | 1 | 5 | -4 | -80% |
| ROWDY OR INCONSIDERATE BEHAV | 2272 | 2486 | -214 | -9% |
| TRESPASS | 33 | 24 | 9 | 38% |
| VEHICLE NUIS & INAPPROP VEH US | 313 | 228 | 85 | 37% |
| Sum: | 3413 | 3662 | -249 | -7% |



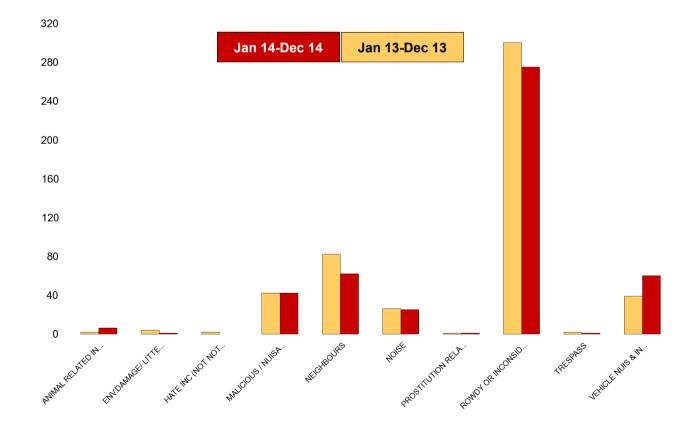
All Saints

| NSIR Closing Cat. 1 Desc | No of Incidents (Jan 14-Dec 14) | No of Incidents (Jan 13-Dec 13) | +/- Incidents | % Change Incidents |
|--------------------------------|------------------------------------|------------------------------------|---------------|-----------------------|
| ANIMAL RELATED INC ANTI-SOCIAL | 4 | 1 | 3 | 300% |
| BEGGING / VAGRANCY | 2 | 0 | 2 | 0% |
| ENV.DAMAGE/ LITTER/ NEEDLES | 9 | 8 | 1 | 13% |
| HATE INC (NOT NOTIFIABLE CRIME | 2 | 0 | 2 | 0% |
| MALICIOUS / NUISANCE COMMS | 43 | 50 | -7 | -14% |
| NEIGHBOURS | 73 | 68 | 5 | 7% |
| NOISE | 43 | 68 | -25 | -37% |
| PROSTITUTION RELATED ACTIVITY | 0 | 2 | -2 | -100% |
| ROWDY OR INCONSIDERATE BEHAV | 434 | 501 | -67 | -13% |
| TRESPASS | 5 | 2 | 3 | 150% |
| VEHICLE NUIS & INAPPROP VEH US | 35 | 23 | 12 | 52% |
| Sum: | 650 | 723 | -73 | -10% |



Avondale Grange

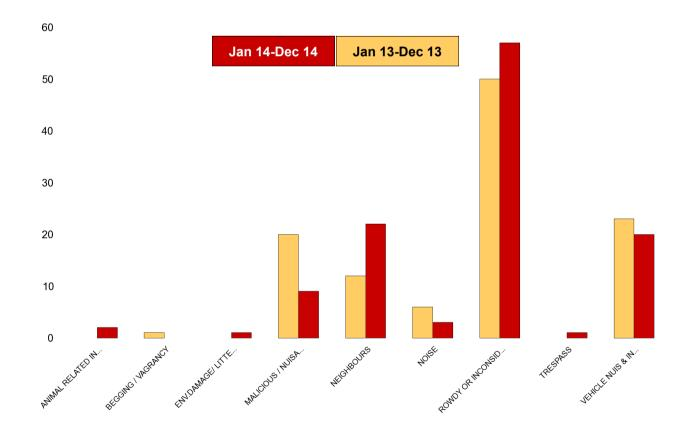
| NSIR Closing Cat. 1 Desc | No of Incidents (Jan 14-Dec 14) | No of Incidents (Jan 13-Dec 13) | +/- Incidents | % Change Incidents |
|--------------------------------|------------------------------------|------------------------------------|---------------|-----------------------|
| ANIMAL RELATED INC ANTI-SOCIAL | 6 | 2 | 4 | 200% |
| ENV.DAMAGE/ LITTER/ NEEDLES | 1 | 4 | -3 | -75% |
| HATE INC (NOT NOTIFIABLE CRIME | 0 | 2 | -2 | -100% |
| MALICIOUS / NUISANCE COMMS | 42 | 42 | 0 | 0% |
| NEIGHBOURS | 62 | 82 | -20 | -24% |
| NOISE | 25 | 26 | -1 | -4% |
| PROSTITUTION RELATED ACTIVITY | 1 | 1 | 0 | 0% |
| ROWDY OR INCONSIDERATE BEHAV | 275 | 300 | -25 | -8% |
| TRESPASS | 1 | 2 | -1 | -50% |
| VEHICLE NUIS & INAPPROP VEH US | 60 | 39 | 21 | 54% |
| Sum: | 473 | 500 | -27 | -5% |



Kettering Town Forum Report

Brambleside

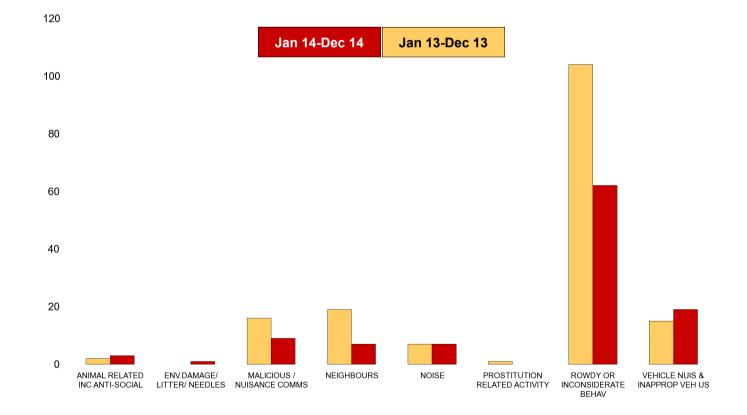
| NSIR Closing Cat. 1 Desc | No of Incidents (Jan 14-Dec 14) | No of Incidents (Jan 13-Dec 13) | +/- Incidents | % Change Incidents |
|--------------------------------|------------------------------------|------------------------------------|---------------|-----------------------|
| ANIMAL RELATED INC ANTI-SOCIAL | 2 | 0 | 2 | 0% |
| BEGGING / VAGRANCY | 0 | 1 | -1 | -100% |
| ENV.DAMAGE/ LITTER/ NEEDLES | 1 | 0 | 1 | 0% |
| MALICIOUS / NUISANCE COMMS | 9 | 20 | -11 | -55% |
| NEIGHBOURS | 22 | 12 | 10 | 83% |
| NOISE | 3 | 6 | -3 | -50% |
| ROWDY OR INCONSIDERATE BEHAV | 57 | 50 | 7 | 14% |
| TRESPASS | 1 | 0 | 1 | 0% |
| VEHICLE NUIS & INAPPROP VEH US | 20 | 23 | -3 | -13% |
| Sum: | 115 | 112 | 3 | 3% |



Kettering Town Forum Report

Ise Lodge

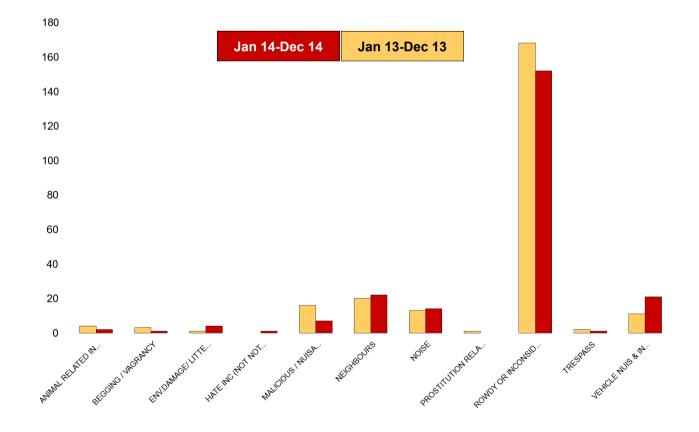
| NSIR Closing Cat. 1 Desc | No of Incidents (Jan 14-Dec 14) | No of Incidents (Jan 13-Dec 13) | +/- Incidents | % Change Incidents |
|--------------------------------|------------------------------------|------------------------------------|---------------|-----------------------|
| ANIMAL RELATED INC ANTI-SOCIAL | 3 | 2 | 1 | 50% |
| ENV.DAMAGE/ LITTER/ NEEDLES | 1 | 0 | 1 | 0% |
| MALICIOUS / NUISANCE COMMS | 9 | 16 | -7 | -44% |
| NEIGHBOURS | 7 | 19 | -12 | -63% |
| NOISE | 7 | 7 | 0 | 0% |
| PROSTITUTION RELATED ACTIVITY | 0 | 1 | -1 | -100% |
| ROWDY OR INCONSIDERATE BEHAV | 62 | 104 | -42 | -40% |
| VEHICLE NUIS & INAPPROP VEH US | 19 | 15 | 4 | 27% |
| Sum: | 108 | 164 | -56 | -34% |



Kettering Town Forum Report

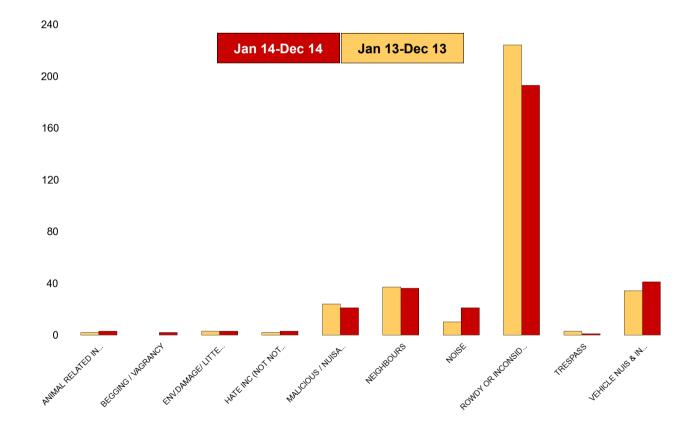
Northfield

| NSIR Closing Cat. 1 Desc | No of Incidents (Jan 14-Dec 14) | No of Incidents (Jan 13-Dec 13) | +/- Incidents | % Change Incidents |
|--------------------------------|------------------------------------|------------------------------------|---------------|-----------------------|
| ANIMAL RELATED INC ANTI-SOCIAL | 2 | 4 | -2 | -50% |
| BEGGING / VAGRANCY | 1 | 3 | -2 | -67% |
| ENV.DAMAGE/ LITTER/ NEEDLES | 4 | 1 | 3 | 300% |
| HATE INC (NOT NOTIFIABLE CRIME | 1 | 0 | 1 | 0% |
| MALICIOUS / NUISANCE COMMS | 7 | 16 | -9 | -56% |
| NEIGHBOURS | 22 | 20 | 2 | 10% |
| NOISE | 14 | 13 | 1 | 8% |
| PROSTITUTION RELATED ACTIVITY | 0 | 1 | -1 | -100% |
| ROWDY OR INCONSIDERATE BEHAV | 152 | 168 | -16 | -10% |
| TRESPASS | 1 | 2 | -1 | -50% |
| VEHICLE NUIS & INAPPROP VEH US | 21 | 11 | 10 | 91% |
| Sum: | 225 | 239 | -14 | -6% |



Pipers Hill

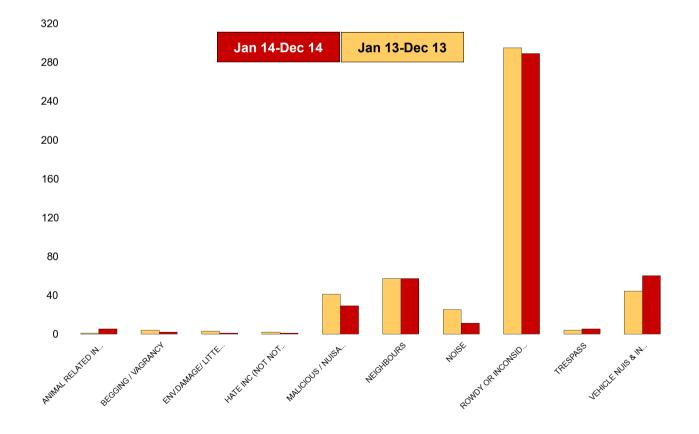
| NSIR Closing Cat. 1 Desc | No of Incidents (Jan 14-Dec 14) | No of Incidents (Jan 13-Dec 13) | +/- Incidents | % Change Incidents |
|--------------------------------|------------------------------------|------------------------------------|---------------|-----------------------|
| ANIMAL RELATED INC ANTI-SOCIAL | 3 | 2 | 1 | 50% |
| BEGGING / VAGRANCY | 2 | 0 | 2 | 0% |
| ENV.DAMAGE/ LITTER/ NEEDLES | 3 | 3 | 0 | 0% |
| HATE INC (NOT NOTIFIABLE CRIME | 3 | 2 | 1 | 50% |
| MALICIOUS / NUISANCE COMMS | 21 | 24 | -3 | -13% |
| NEIGHBOURS | 36 | 37 | -1 | -3% |
| NOISE | 21 | 10 | 11 | 110% |
| ROWDY OR INCONSIDERATE BEHAV | 193 | 224 | -31 | -14% |
| TRESPASS | 1 | 3 | -2 | -67% |
| VEHICLE NUIS & INAPPROP VEH US | 41 | 34 | 7 | 21% |
| Sum: | 324 | 339 | -15 | -4% |



Kettering Town Forum Report

St Michaels and Wicksteed

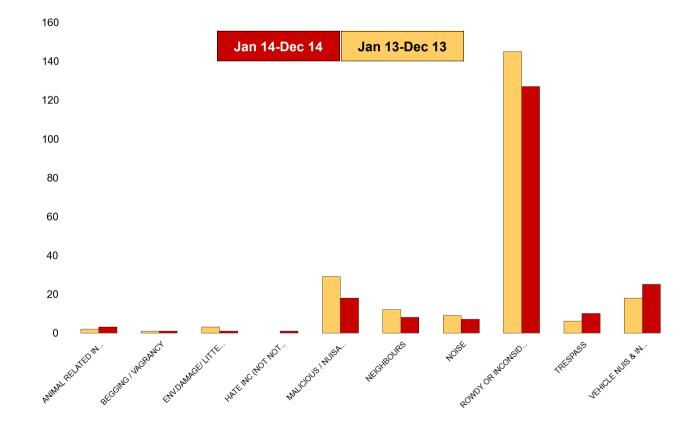
| NSIR Closing Cat. 1 Desc | No of Incidents (Jan 14-Dec 14) | No of Incidents (Jan 13-Dec 13) | +/- Incidents | % Change Incidents |
|--------------------------------|------------------------------------|------------------------------------|---------------|-----------------------|
| ANIMAL RELATED INC ANTI-SOCIAL | 5 | 1 | 4 | 400% |
| BEGGING / VAGRANCY | 2 | 4 | -2 | -50% |
| ENV.DAMAGE/ LITTER/ NEEDLES | 1 | 3 | -2 | -67% |
| HATE INC (NOT NOTIFIABLE CRIME | 1 | 2 | -1 | -50% |
| MALICIOUS / NUISANCE COMMS | 29 | 41 | -12 | -29% |
| NEIGHBOURS | 57 | 57 | 0 | 0% |
| NOISE | 11 | 25 | -14 | -56% |
| ROWDY OR INCONSIDERATE BEHAV | 289 | 295 | -6 | -2% |
| TRESPASS | 5 | 4 | 1 | 25% |
| VEHICLE NUIS & INAPPROP VEH US | 60 | 44 | 16 | 36% |
| Sum: | 460 | 476 | -16 | -3% |



Kettering Town Forum Report

St Peters

| NSIR Closing Cat. 1 Desc | No of Incidents (Jan 14-Dec 14) | No of Incidents (Jan 13-Dec 13) | +/- Incidents | % Change Incidents |
|--------------------------------|------------------------------------|------------------------------------|---------------|-----------------------|
| ANIMAL RELATED INC ANTI-SOCIAL | 3 | 2 | 1 | 50% |
| BEGGING / VAGRANCY | 1 | 1 | 0 | 0% |
| ENV.DAMAGE/ LITTER/ NEEDLES | 1 | 3 | -2 | -67% |
| HATE INC (NOT NOTIFIABLE CRIME | 1 | 0 | 1 | 0% |
| MALICIOUS / NUISANCE COMMS | 18 | 29 | -11 | -38% |
| NEIGHBOURS | 8 | 12 | -4 | -33% |
| NOISE | 7 | 9 | -2 | -22% |
| ROWDY OR INCONSIDERATE BEHAV | 127 | 145 | -18 | -12% |
| TRESPASS | 10 | 6 | 4 | 67% |
| VEHICLE NUIS & INAPPROP VEH US | 25 | 18 | 7 | 39% |
| Sum: | 201 | 225 | -24 | -11% |



William Knibb

| NSIR Closing Cat. 1 Desc | No of Incidents (Jan 14-Dec 14) | No of Incidents (Jan 13-Dec 13) | +/- Incidents | % Change Incidents |
|--------------------------------|------------------------------------|------------------------------------|---------------|-----------------------|
| ANIMAL RELATED INC ANTI-SOCIAL | 3 | 2 | 1 | 50% |
| BEGGING / VAGRANCY | 14 | 7 | 7 | 100% |
| ENV.DAMAGE/ LITTER/ NEEDLES | 10 | 5 | 5 | 100% |
| HATE INC (NOT NOTIFIABLE CRIME | 1 | 1 | 0 | 0% |
| MALICIOUS / NUISANCE COMMS | 36 | 58 | -22 | -38% |
| NEIGHBOURS | 55 | 58 | -3 | -5% |
| NOISE | 14 | 28 | -14 | -50% |
| ROWDY OR INCONSIDERATE BEHAV | 683 | 699 | -16 | -2% |
| TRESPASS | 9 | 5 | 4 | 80% |
| VEHICLE NUIS & INAPPROP VEH US | 32 | 21 | 11 | 52% |
| Sum: | 857 | 884 | -27 | -3% |

