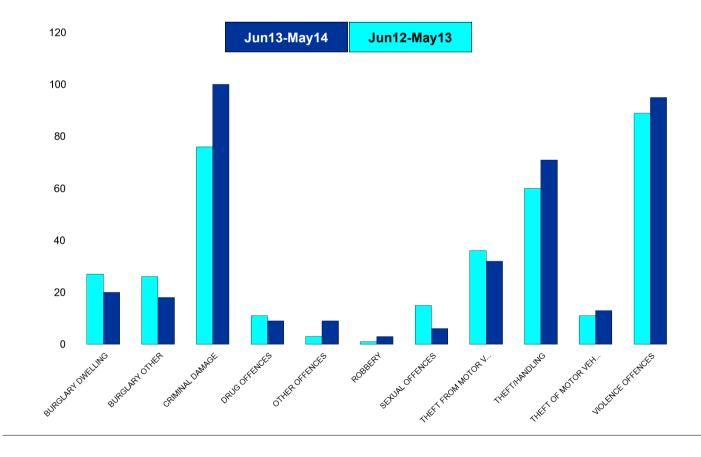
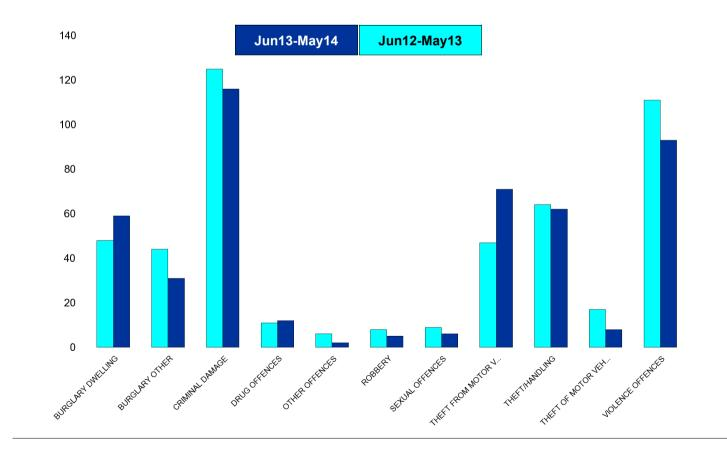
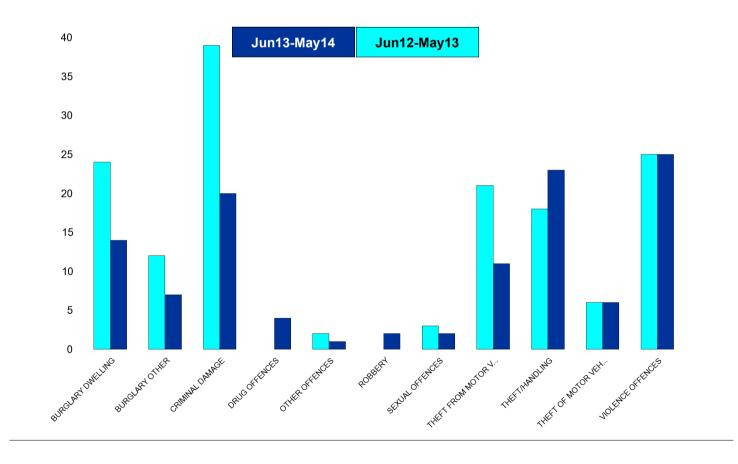
K006 & K007 Desborough - Crime							
HO Group	No of Crimes (June 13-May 14)	No of Crimes (Jun12-May13)	+/- Crime	% Change	No of Resolved Outcome Crimes	Detection Rate (Past 12 Months)	
BURGLARY DWELLING	20	27	-7	-26%	0	0%	
BURGLARY OTHER	18	26	-8	-31%	0	0%	
CRIMINAL DAMAGE	100	76	24	32%	0	0%	
DRUG OFFENCES	9	11	-2	-18%	0	0%	
OTHER OFFENCES	9	3	6	200%	0	0%	
ROBBERY	3	1	2	200%	0	0%	
SEXUAL OFFENCES	6	15	-9	-60%	0	0%	
THEFT FROM MOTOR VEHICLES	32	36	-4	-11%	0	0%	
THEFT/HANDLING	71	60	11	18%	0	0%	
THEFT OF MOTOR VEHICLES	13	11	2	18%	0	0%	
VIOLENCE OFFENCES	95	89	6	7%	0	0%	
Sum:	376	355	21	6%	0	0%	



K012 Rothwell - Crime							
HO Group	No of Crimes (June 13-May 14)	No of Crimes (Jun12-May13)	+/- Crime	% Change	No of Resolved Outcome Crimes	Detection Rate (Past 12 Months)	
BURGLARY DWELLING	59	48	11	23%	0	0%	
BURGLARY OTHER	31	44	-13	-30%	0	0%	
CRIMINAL DAMAGE	116	125	-9	-7%	0	0%	
DRUG OFFENCES	12	11	1	9%	0	0%	
OTHER OFFENCES	2	6	-4	-67%	0	0%	
ROBBERY	5	8	-3	-38%	0	0%	
SEXUAL OFFENCES	6	9	-3	-33%	0	0%	
THEFT FROM MOTOR VEHICLES	71	47	24	51%	0	0%	
THEFT/HANDLING	62	64	-2	-3%	0	0%	
THEFT OF MOTOR VEHICLES	8	17	-9	-53%	0	0%	
VIOLENCE OFFENCES	93	111	-18	-16%	0	0%	
Sum:	465	490	-25	-5%	0	0%	

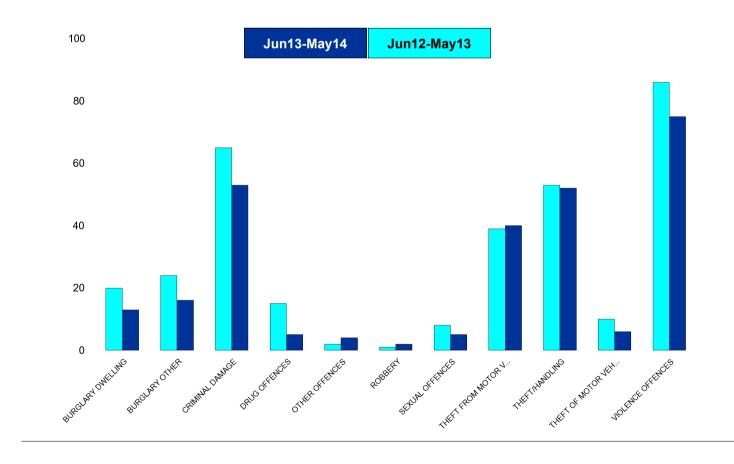


<u>K003 Barton - Crime</u>							
HO Group	No of Crimes (June 13-May 14)	No of Crimes (Jun12-May13)	+/- Crime	% Change	No of Resolved Outcome Crimes	Detection Rate (Past 12 Months)	
BURGLARY DWELLING	14	24	-10	-42%	0	0%	
BURGLARY OTHER	7	12	-5	-42%	0	0%	
CRIMINAL DAMAGE	20	39	-19	-49%	0	0%	
DRUG OFFENCES	4	0	4	0%	0	0%	
OTHER OFFENCES	1	2	-1	-50%	0	0%	
ROBBERY	2	0	2	0%	0	0%	
SEXUAL OFFENCES	2	3	-1	-33%	0	0%	
THEFT FROM MOTOR VEHICLES	11	21	-10	-48%	0	0%	
THEFT/HANDLING	23	18	5	28%	0	0%	
THEFT OF MOTOR VEHICLES	6	6	0	0%	0	0%	
VIOLENCE OFFENCES	25	25	0	0%	0	0%	
Sum:	115	150	-35	-23%	0	0%	

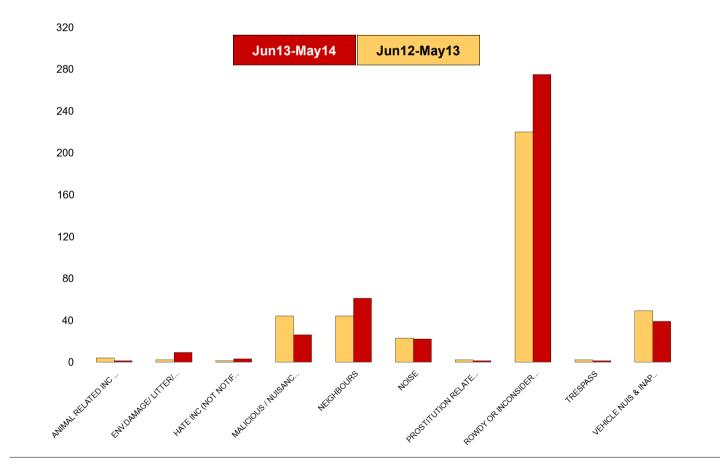


BOXI Report

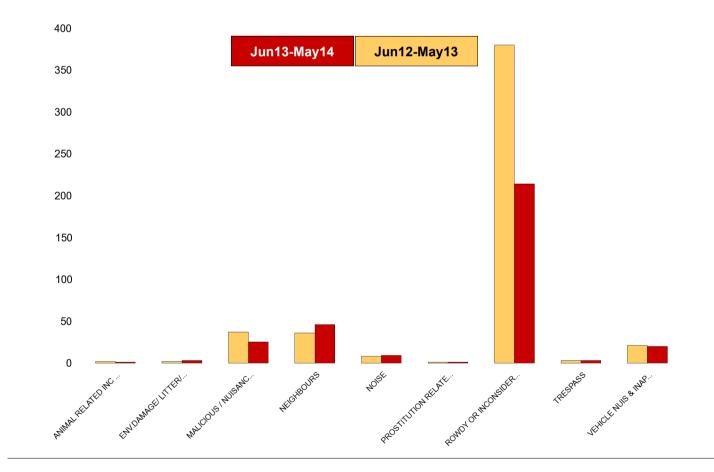
K005 Burton Latimer - Crime								
HO Group	No of Crimes (June 13-May 14)	No of Crimes (Jun12-May13)	+/- Crime	% Change	No of Resolved Outcome Crimes	Detection Rate (Past 12 Months)		
BURGLARY DWELLING	13	20	-7	-35%	0	0%		
BURGLARY OTHER	16	24	-8	-33%	0	0%		
CRIMINAL DAMAGE	53	65	-12	-18%	0	0%		
DRUG OFFENCES	5	15	-10	-67%	0	0%		
OTHER OFFENCES	4	2	2	100%	0	0%		
ROBBERY	2	1	1	100%	0	0%		
SEXUAL OFFENCES	5	8	-3	-38%	0	0%		
THEFT FROM MOTOR VEHICLES	40	39	1	3%	0	0%		
THEFT/HANDLING	52	53	-1	-2%	0	0%		
THEFT OF MOTOR VEHICLES	6	10	-4	-40%	0	0%		
VIOLENCE OFFENCES	75	86	-11	-13%	0	0%		
Sum:	271	323	-52	-16%	0	0%		



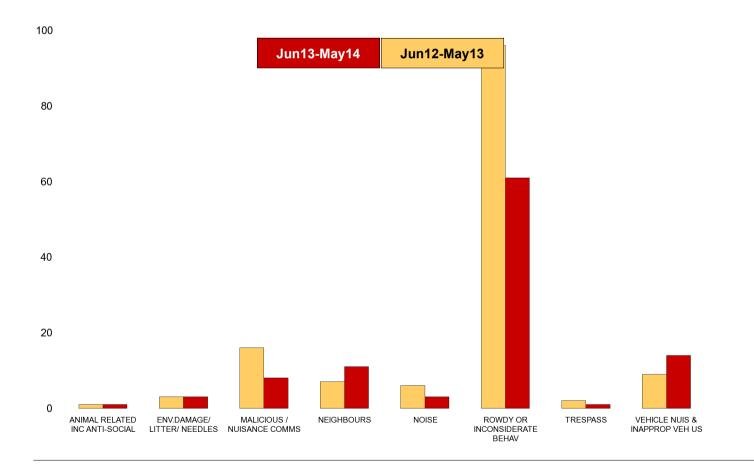
K006 & K007 Desborough ASB						
NSIR Closing Cat. 1 Desc	No of Incidents (Jun13-May14)	No of Incidents (Jun12-May13)	+/- Incidents	% Change Incidents		
ANIMAL RELATED INC ANTI-SOCIAL	1	4	-3	-75%		
ENV.DAMAGE/ LITTER/ NEEDLES	9	2	7	350%		
HATE INC (NOT NOTIFIABLE CRIME	3	1	2	200%		
MALICIOUS / NUISANCE COMMS	26	44	-18	-41%		
NEIGHBOURS	61	44	17	39%		
NOISE	22	23	-1	-4%		
PROSTITUTION RELATED ACTIVITY	1	2	-1	-50%		
ROWDY OR INCONSIDERATE BEHAV	275	220	55	25%		
TRESPASS	1	2	-1	-50%		
VEHICLE NUIS & INAPPROP VEH US	39	49	-10	-20%		
Sum:	438	391	47	12%		



K012 Rothwell ASB						
NSIR Closing Cat. 1 Desc	No of Incidents (Jun13-May14)	No of Incidents (Jun12-May13)	+/- Incidents	% Change Incidents		
ANIMAL RELATED INC ANTI-SOCIAL	1	2	-1	-50%		
ENV.DAMAGE/ LITTER/ NEEDLES	3	2	1	50%		
MALICIOUS / NUISANCE COMMS	25	37	-12	-32%		
NEIGHBOURS	46	36	10	28%		
NOISE	9	8	1	13%		
PROSTITUTION RELATED ACTIVITY	1	1	0	0%		
ROWDY OR INCONSIDERATE BEHAV	214	380	-166	-44%		
TRESPASS	3	3	0	0%		
VEHICLE NUIS & INAPPROP VEH US	20	21	-1	-5%		
Sum:	322	490	-168	-34%		



K003 Barton ASB						
NSIR Closing Cat. 1 Desc	No of Incidents (Jun13-May14)	No of Incidents (Jun12-May13)	+/- Incidents	% Change Incidents		
ANIMAL RELATED INC ANTI-SOCIAL	1	1	0	0%		
ENV.DAMAGE/ LITTER/ NEEDLES	3	3	0	0%		
MALICIOUS / NUISANCE COMMS	8	16	-8	-50%		
NEIGHBOURS	11	7	4	57%		
NOISE	3	6	-3	-50%		
ROWDY OR INCONSIDERATE BEHAV	61	96	-35	-36%		
TRESPASS	1	2	-1	-50%		
VEHICLE NUIS & INAPPROP VEH US	14	9	5	56%		
Sum:	102	140	-38	-27%		



K005 Latimer ASB						
NSIR Closing Cat. 1 Desc	No of Incidents (Jun13-May14)	No of Incidents (Jun12-May13)	+/- Incidents	% Change Incidents		
ANIMAL RELATED INC ANTI-SOCIAL	4	6	-2	-33%		
ENV.DAMAGE/ LITTER/ NEEDLES	2	8	-6	-75%		
MALICIOUS / NUISANCE COMMS	35	30	5	17%		
NEIGHBOURS	53	20	33	165%		
NOISE	11	16	-5	-31%		
ROWDY OR INCONSIDERATE BEHAV	151	164	-13	-8%		
TRESPASS	2	2	0	0%		
VEHICLE NUIS & INAPPROP VEH US	22	31	-9	-29%		
Sum:	280	277	3	1%		

