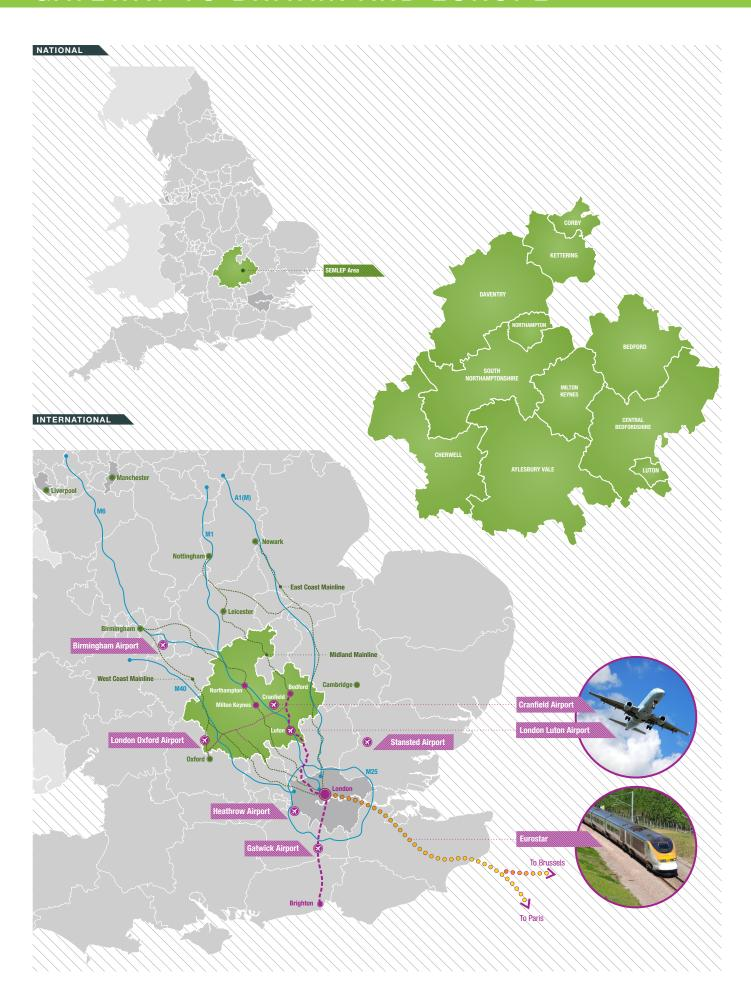


### SUMMARY

The South East Midlands is an area of exceptional opportunity combining world class assets with superb access to markets and quality of life. The Strategic Economic Plan builds on a strong track record to deliver growth in jobs and homes through planned targeted interventions that have been rigorously appraised and prioritised using Treasury Green Book criteria.

Track Record of Growth	Base position 2020 with no LGF investment	Growth with £60m of LGF investment in 2015/16	Additionality		
2001-2011	2015-2020	2015-2020	2015-2020		
Population increase of 10.9%	Population increase of 8.9%	Population Increase of 12.4%	3.5% population increase		
68,600 new homes	46,600 new homes	70,600 new homes	24,400 new homes		
56,400 new jobs	61,400 new jobs	94,700 new jobs	41,500 new jobs		
GVA increase of £13bn	GVA increase £9.1bn	GVA increase of £10.2bn	GVA increase of £1.1bn		
Significant Government investment in Growth Funds	No Government Investment through LGF	Government investment of £60m in 2015/16			

# GATEWAY TO BRITAIN AND EUROPE



### BY 2020 SEMLEP WILL

#### BUILD MORE NEW HOMES - 24,400 BY 2020

This builds on SEMLEP's strong track record of growth. In 2012/13 107,820 new homes were built in England, 5.3% of which were in SEMLEP compared with SEMLEP's share of the population, which is 3.2%. Between 2009/10 and 2010/11 housing starts in SEMLEP increased by 22% compared with 16% for England over the same period.



### CREATE MORE SUSTAINABLE JOBS - 41,500 NET NEW JOBS BY 2020



SEMLEP has delivered new jobs at a faster rate than the national economy over the last decade with over **56,400** jobs created since 2000. The Northampton Waterside Enterprise Zone will deliver **8,700** new jobs between 2015 and 2020.

#### ATTRACT AND CREATE 9,700 NEW BUSINESSES

There are **74,465** businesses in the SEMLEP area, the majority of which are small (**96.6**%) employing fewer than **50** people. The number of businesses increased by **2.5**% from 2011 to 2012.





### **GROW EXISTING BUSINESSES**

In 2013, the total turnover for SEMLEP businesses was £137.6bn.
This represents a 12.1% increase from the previous year.

# INCREASE INWARD INVESTMENT FROM OVERSEAS AND EXPAND FOREIGN TRADE

SEMLEP is well represented by global businesses in our key sectors of High Performance Technology, Logistics, Manufacturing and Advanced Technology, including food and drink. Between June and December 2013, we attracted around £680m of inward investment from companies located outside the area and from overseas.





# INCREASE THE NUMBER OF APPRENTICESHIPS BY 94,000 BY 2020

SEMLEP delivered **14,700** new apprenticeships in 2012/13 and have plans in place to increase this number by around **5%** each year.

## INVEST PUBLIC AND PRIVATE MONEY IN PRIORITISED, DELIVERABLE AND KEY STRATEGIC INFRASTRUCTURE PROJECTS

The list of prioritised projects on page 7 provides details of our plans for investing around **£60m** of Local Growth Fund resources in 2015/16 alongside over **£200m** of local contributions from the private and public sector.

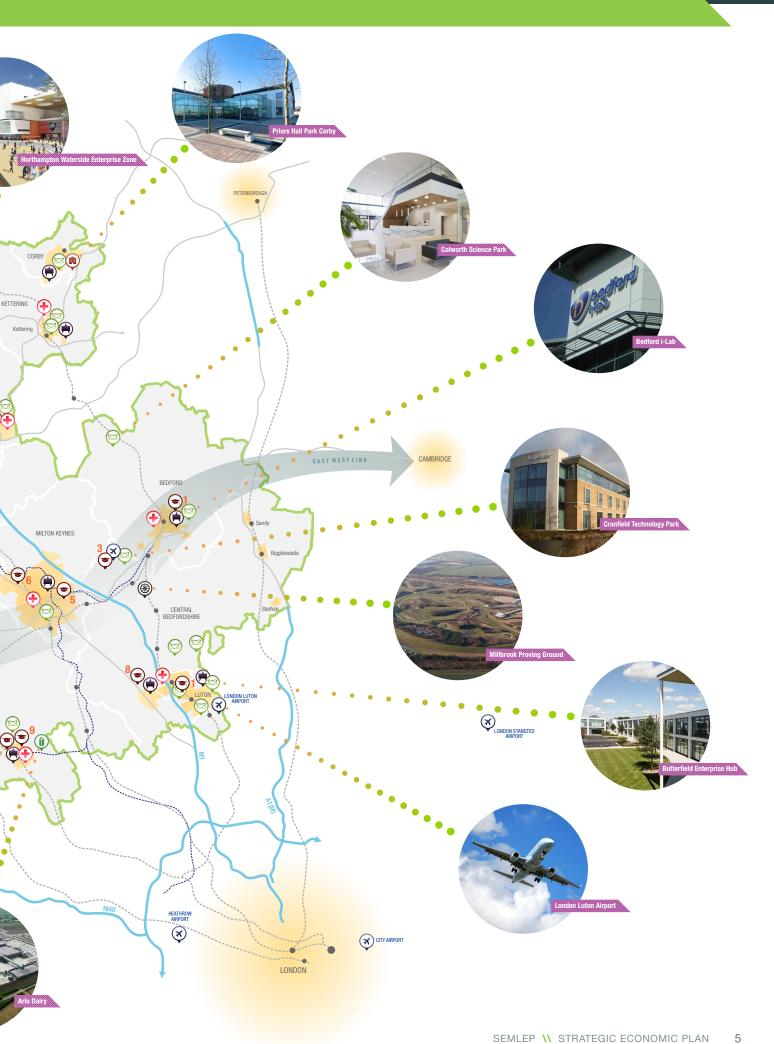


## RAISE THE ECONOMIC PROFILE OF SEMLEP NATIONALLY AND INTERNATIONALLY

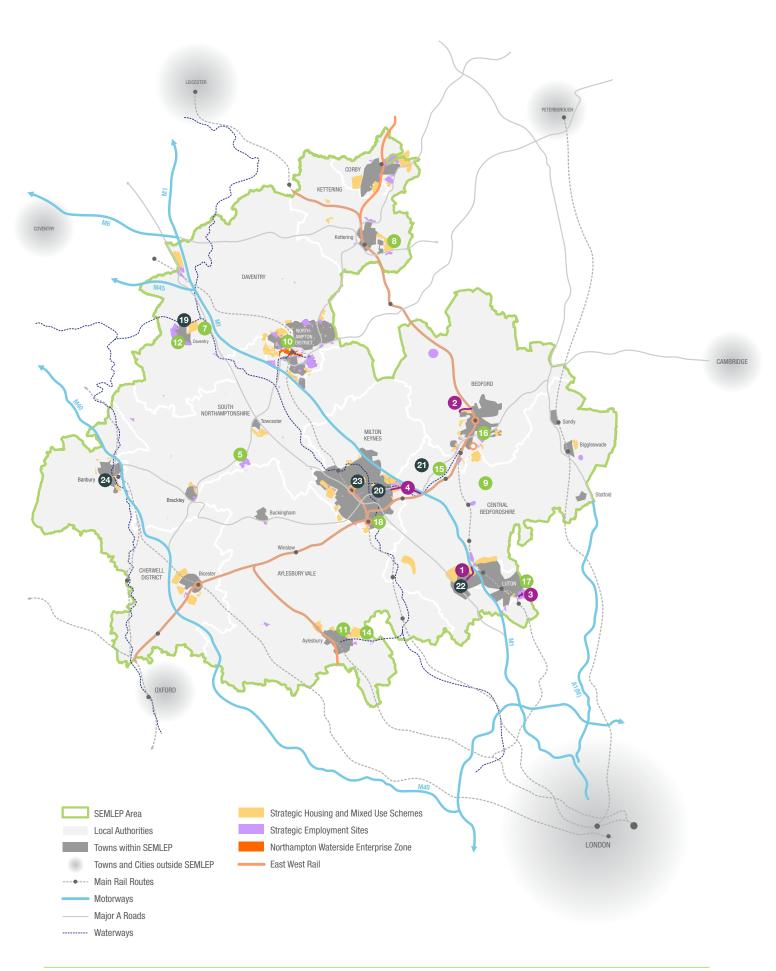
Building on our existing assets of Silverstone, Millbrook Proving Ground, Bletchley Park, National Skills Academy for Rail Engineering, National Transport Systems Catapult. We have aspirations to secure the new HS2 Academy, Advanced Propulsion Centre and Alan Turing Institute.

# KEY ASSETS\*

\*as detailed in Case Studies at Annex C of main document LEICESTER AIRPORT BUNTINGTHOI AIRFIELD & PROVING GRO DAVENTRY SEMLEP Area Local Authorities Towns within SEMLEP Towns and Cities outside SEMLEP --- Main Rail Routes Motorways Major A Roads ----- Waterways € Airports **(+)** Hospitals AYLESBURY VALE Colleges Science/Technology/Business Hubs Northampton Enterprise Zone **⊕**♠ Silverstone Priors Hall Park Corby LONDON OXFO ₩ Millbrook Proving Ground **(i)** Arla Dairy ( Universities / University Technical Colleges (UTC) University of Bedfordshire University of Buckingham 3 Cranfield University University of Northampton Open University University Campus Milton Keynes Bucks New University at Aylesbury Central Bedfordshire UTC Buckinghamshire UTC 10 Silverstone UTC Daventry UTC



# PRIORITISED PROJECTS



# **PRIORITISED PROJECTS**

Project Marie

Lead Authority

Total project costs Epn)

Total Left cost Left / 5/16 Epn)

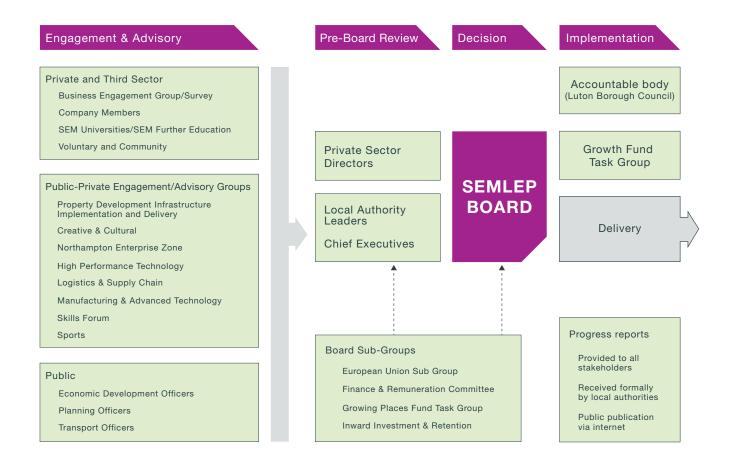
Total Private Sector Final Country Public Sector Final Private Sector Outputs

Sec.	<b>√</b> e <sup>v</sup>	400	You	<b>10</b>	Off	You.	0/0	On	701
Local Transport Board Priority	Projects (ranked	by LTB I	Priority)						
Woodside Link (Dunstable)	Central Beds	42.0	20.01	14.0	5.0	17.0	41%	5,888 jobs (3,436 construction) 5,150 homes	
Bedford Western Bypass Northern Sect	Bedford	16.0	2.5	2.5	13.5	0	0	1,000 jobs (600 construction) 1,300 homes	
London Luton Airport Highway Access	Luton	6.2	1.2	0	0	5.0	81%	1,060 jobs (60 construction jobs)	
A421 Dualling from Fen Farm to J13	Milton Keynes	35.0	23.5 <sup>2</sup>	10.0	4.0	6.5	19%	2,500 jobs (200 construction) 2,900 homes	
Other Transport and Infrastruct	ıre Projects ranke	d as inde	pendently	assessec					
Abthorpe Roundabout (Silverstone)	South Northants	26.0	4.5	2.0	0	21.5	83%	3,800 jobs (200 construction) 2,750 homes	SEMLEP bid NEP support
Routes into Employment (Sustainable Transport)	Central Beds	2.6	0.8	0.8	1.6	0.2	8%	25 jobs (6 construction)	
A45 Daventry Development Link	Daventry	36.0	8.0	8.0	0.0	27.5	76%	4,000 homes 2,500 jobs (1,500 construction)	NEP funded SEMLEP support
Kettering Energy and SUE	Kettering	65.0³	15.0	0.0	35.0	4	0.0	2,023 jobs (37 construction) 5,500 homes	NEP bid (£15) SEMLEP bid (£15m)
Working Woodland Centre	Central Beds	0.98	0.84	0.84	0.07	0.07	7%	61 jobs (35 construction)	
Joining up St James Mill Road	Northampton	0.6	0.6	0.6	0.0	0.0	0.0	75 jobs	SEMLEP bid NEP support
Waterside North	Aylesbury	16.50	3.25	3.25	10.0	0.0	0.0	400 jobs (100 construction)	BTVLEP bid (£3.25m) SEN LEP bid (£3.25
iCon 2	Daventry	7.0	3.5	0.2	3.55	0.0	0.0	980 jobs (100 construction)	NEP support
Superfast Broadband	Local Broadband Partnerships	10.3	1.5	0	6.46	2.4	23%	100 jobs	
Eastern Link Road including Stocklake Link Road (Aylesbury)	Aylesbury	29.6	18.4	6.5	2.4	8.9	30%	6,417 jobs (292 construction) 2,825 homes	BTVLEP bid SEMLEP support
A421 Corridor	Bedford	9.2	9.2	4.6	0.0	0.0	0.0	6,000 jobs (500- 1,000 construction)	
iLab2	Bedford	9.5	8.3	8.3	1.2	0.0	0.0	1,900 jobs (300 construction)	
London Luton Airport Surface access	Luton	110.0	20.0	2.0	0.0	90.0	82%	4,800 jobs	
Bletchley Station	Milton Keynes	3.5	1.5	1.5	2.0	0.0	0.0	350 jobs (50 construction)	
Skills Capital Projects ranked a									
Northampton College (Daventry Campus)	Northampton College	15.0	6.5	5.3	2.0	6.5	43%	70 jobs (50 construction)	SEMLEP bid NEP support
Engineering Futures	Milton Keynes College / OU	0.3	0.2	0.2	0.1	0	0	100 jobs (13 construction)	
Advanced Integrated-Engineering Centre for Transport	Cranfield University	10.0	2.0	2.0	5.0	3.0	30%	265 jobs (50 construction)	
Engineering and Construction Skills Centre	Central Beds College	4.0	2.5	1.4	0	1.5	38%	305 jobs (260 construction)	
Smart City Thinking	Milton Keynes	3.00	2.25	0.75	0.38	0.38	13%	500 jobs	
Banbury and Bicester College	Activate Learning	14.5	8.0	0	6.5	0	0	100 jobs	
TOTALS		£407.2m	£137.7m	£60.3m	£96.3m	£154.1m	38%		

- LTB Allocation: £10m, Note: Central Beds now requires an additional £10m as there are no further available sources of funding for transport projects. LTB Allocation  $\mathfrak{L}1m.$
- The total project cost of £65m is split into £39m for Junction 10a and £26m for Weekley Warkton Avenue.
- This project will enable £1.2bn of economic benefits.
- This project is seeking EU funding. £3.2 million Local Authority (Central Bedfordshire Council, Milton Keynes Council and Bedford Borough Council) and Broadband Delivery UK funding of £3.2 million. Figures quoted are indicative only and subject to procurement.

### GOVERNANCE AND DELIVERY

SEMLEP has a strong governance structure that ensures we are able to deliver our programme of projects efficiently and effectively. The joint public private sector Board is the key decision making body informed by our wider private sector business community and local authorities. To ensure that the projects contained in this SEP are delivered we have established a Growth Fund Task Group that will manage and monitor the programme of Local Growth Fund projects on behalf of the Board. This group will include representatives from overlapping LEPs in a similar way to the proposals for managing European Funds.



#### FREEDOMS AND FLEXIBILITIES

We have identified some high level suggestions for 'Freedoms and Flexibilities', which focus on housing delivery and planning powers. We are seeking more flexibility within the planning regime to enable growth. This would require a commitment by Government to work with us across Government Departments and Agencies to deliver exciting projects such as the Kettering Energy Park. We would also seek greater flexibilities around pooling of S106 contributions to deliver infrastructure.



mapping and graphic design by:





